

Similarities and differences in the historical records of lava dome-building volcanoes: implications for understanding magmatic processes and eruption forecasting

Article

**Accepted Version** 

Creative Commons: Attribution-Noncommercial-No Derivative Works 4.0

Sheldrake, T. E., Sparks, R. S. J., Cashman, K. V., Wadge, G. and Aspinall, W. P. (2016) Similarities and differences in the historical records of lava dome-building volcanoes: implications for understanding magmatic processes and eruption forecasting. Earth Science Reviews, 160. pp. 240-263. ISSN 0012-8252 doi:

https://doi.org/10.1016/j.earscirev.2016.07.013 Available at https://centaur.reading.ac.uk/66290/

It is advisable to refer to the publisher's version if you intend to cite from the work. See <u>Guidance on citing</u>.

To link to this article DOI: http://dx.doi.org/10.1016/j.earscirev.2016.07.013

Publisher: Elsevier

All outputs in CentAUR are protected by Intellectual Property Rights law, including copyright law. Copyright and IPR is retained by the creators or other copyright holders. Terms and conditions for use of this material are defined in



the End User Agreement.

# www.reading.ac.uk/centaur

# **CentAUR**

Central Archive at the University of Reading Reading's research outputs online

Title: Similarities and differences in the historical records of lava dome-1 building volcanoes: implications for understanding magmatic processes 2 and eruption forecasting. 3 4 5 **Authors:** Sheldrake, T. E. a,\* 1 6 Sparks, R.S.J. a 7 8 Cashman, K.V. a 9 Wadge, G. b Aspinall, W.P. a 10 11 12 <sup>a</sup> School of Earth Sciences, University of Bristol, Wills Memorial Building, Queen's Road, 13 Bristol, BS8 1RJ, UK 14 <sup>b</sup> Department of Meteorology, University of Reading, Reading, RG6 6AL, UK 15 16 \* Thomas.sheldrake@unige.ch (corresponding author) 17 18 <sup>1</sup> Current address: Section of Earth and Environmental Sciences, University of Geneva, rue 19 des Maraîchers 13, Geneva CH-1205, Switzerland 20 21 22 **Abstract:** A key question for volcanic hazard assessment is the extent to which information 23 24 can be exchanged between volcanoes. This question is particularly pertinent to 25 hazard forecasting for dome-building volcanoes, where effusive activity may persist 26 for years to decades, and may be punctuated by periods of repose, and sudden 27 explosive activity. Here we review historical eruptive activity of fifteen lava dome-28 building volcanoes over the past two centuries, with the goal of creating a hierarchy 29 of exchangeable (i.e., similar) behaviours. Eruptive behaviour is classified using 30 empirical observations that include patterns of SO<sub>2</sub> flux, eruption style, and magma 31 composition. We identify two eruptive regimes: (i) an episodic regime where 32 eruptions are much shorter than intervening periods of repose, and degassing is 33 temporally correlated with lava effusion; and (ii) a persistent regime where 34 eruptions are comparable in length to periods of repose and gas emissions do not 35 correlate with eruption rates. A corollary to these two eruptive regimes is that there 36 are also two different types of repose: (i) inter-eruptive repose separates episodic 37 eruptions, and is characterised by negligible gas emissions and (ii) intra-eruptive

repose is observed in persistently active volcanoes, and is characterised by

39 continuous gas emissions. We suggest that these different patterns of can be used to 40 infer vertical connectivity within mush-dominated magmatic systems. We also note 41 that our recognition of two different types of repose raises questions about 42 traditional definitions of historical volcanism as a point process. This is important, 43 because the ontology of eruptive activity (that is, the definition of volcanic activity in 44 time) influences both analysis of volcanic data and, by extension, interpretations of magmatic processes. Our analysis suggests that one identifying exchangeable traits 45 46 or behaviours provides a starting point for developing robust ontologies of volcanic 47 activity. Moreover, by linking eruptive regimes to conceptual models of magmatic 48 processes, we illustrate a path toward developing a conceptual framework not only 49 for comparing data between different volcanoes but also for improving forecasts of 50 eruptive activity. 51 52 Keywords: Lava-dome volcanoes; Exchangeable behaviours; Persistent; Episodic; 53 Magmatic processes; Forecasting.

#### 1. Introduction

_	7
כ	/

56

58 Volcanic activity can be manifested in many different ways. From a volcanic risk 59 perspective one important variety of eruptive activity is extrusion of lava domes at 60 intermediate and silicic volcanoes. Recurrent hazards associated with dome-61 building activity include: pyroclastic flows and volcanic blasts associated with the 62 collapse of lava domes and edifice instability; fountain-fed pyroclastic flows 63 associated with Vulcanian to sub-Plinian explosions; and copious tephra fall. 64 Worldwide, such volcanic activity has been responsible for over two thirds of volcanic fatalities since 1600 C.E. (Auker et al., 2013). 65 66 67 Within the Smithsonian Global Volcanism Program (GVP) database there are 205 68 recorded dome-building volcanoes that have been active in the Holocene (Siebert et 69 al., 2010). Of these, 117 have erupted in the last millennium and 89 have erupted 70 since 1900 C.E. (Ogburn et al., 2015). Historical eruptions have lasted many months, 71 years or even decades (Newhall and Melson, 1983; Sparks, 1997; Ogburn et al., 72 2015). Over historical timescales volcanic activity can be regarded as continuous, 73 albeit fluctuating, but may also include complex episodic and sometimes cyclic 74 fluctuations in intensity, duration, frequency and eruptive style. 75 76 Lava dome formation requires particular conditions, which suggests that magmatic 77 processes at dome-building volcanoes have shared characteristics. Specifically, the 78 lavas of dome-building volcanoes have low average eruption rates ( $\sim 10^{-1}$  to  $10^{-2}$ 

km³ yr¹) and high viscosities (106 to 10¹¹ Pa s; Yokayama, 2005) that are commonly associated with high groundmass crystallinity (Cashman, 1992) and, consequently, substantial yield strength (Calder et al., 2015). Nevertheless, dome-building volcanoes can exhibit markedly different eruptive histories, including both the duration of individual eruptive episodes and the potential for explosive activity. This variability reflects the general conceptual tensions in volcanology where: (1) there is a belief that individual volcanoes are unique, as exhibited by the complex nature of their eruptive records, and (2) the concept that eruptive activity is driven by common magmatic processes that produce certain eruptive styles and volcano morphologies (Cashman & Biggs, 2014).

In this review we identify characteristics of fifteen lava-dome building volcanoes that are similar (exchangeable) or unique (not exchangeable), as well as those that are common only to a sub-group of volcanic records. In volcanology, for example, the concept of exchangeable characteristics can be used to define the common traits for all volcanoes, and to infer the conceptual system that this definition represents. Using this idea, the basic exchangeable characteristics of a volcanic system - implied by the definition of a volcano by Borgia et al. (2010) - are simply magma, eruption, and edifice. We ally to this the idea that the volcanic system (and thus the conceptual construct of volcanism) should be hierarchically organized, such that identifying and characterizing different hierarchies allows individual volcanoes to be distinguished in space and time (Szakács, 2010). For this reason, we develop a hierarchy of different eruptive behaviours using observations from the historical

records of fifteen well-characterised dome-building volcanoes. By characterising exchangeable behaviours we can assess inaccessible elements (e.g., the magmatic system) from observed elements (e.g., surface phenomena). A similar approach is employed in medical sciences, where individuals (i.e. humans) are unique, but different groups of humans are known to have similar health traits (Spiegelhalter, 1986; Best et al., 2013).

Using a hierarchical construct for eruptive behaviours at dome-building volcanoes we consider the conceptual system that can explain the different sets of shared traits and characteristics. Specifically, we ask whether the diversity in behaviours can be explained by subsystems of the magmatic system (e.g., shallow crustal reservoirs) or whether it requires a more holistic view of crustal magmatic processes (i.e., a transcrustal reservoir system that extends from the surface through the crust and into the mantle). This approach allows us to evaluate emerging paradigms for eruptive activity based on the destabilisation and reorganisation of igneous mush systems (e.g., Cashman and Giordano, 2014; Christopher et al., 2015), and to interpret the role of connectivity within a magmatic system on the pattern and style of eruptive activity at dome-building volcanoes.

An additional application of our study relates to the implications of a hierarchical construct on the analysis of volcanic datasets. An important issue relates to the concept of volcanic activity as a point-process of discrete events as this influences how magmatic processes are interpreted and how probabilistic forecasts are made.

We also examine the implications of different patterns of eruptive behaviour on forecasting the activity of one volcano using observations from other (perhaps better characterized) volcanoes of the same type. We discuss the issues when selecting evidence to make eruptive forecasts and contextualize this in regards of forecasting the onset of eruptive activity.

# 2. Data

The fifteen dome-building volcanoes selected for this review are listed in Figure 1. Our selection is governed by the quality of available data and relevant observations, and guided by the principle that our dataset should contain volcanoes that are well-characterised, have long records of activity and have been recently active. All fifteen volcanoes sit in arc environments, and erupt magmas that are hydrous and intermediate in composition. As volcanic gas emissions are an important aspect of dome-building volcanism, we also include one volcano characterised by persistent gas emissions but no recent eruptive activity.

To enable comparison of similar dome-building behaviour, we restricted the selection to volcanoes of intermediate composition, thus omitting domes formed by the eruption of crystal-poor rhyolites (e.g., Chaiten 2008: Pallister et al., 2013). To ensure that the eruptive records are complete and not affected by recording biases (Coles and Sparks, 2006; Deligne et al., 2010), we review patterns of eruptive activity only back to 1800 C.E. (Fig. 2), as prior to this date each of the individual

eruptive records is assumed to be incomplete. However, recent advances in the
ability to monitor and observe eruptive activity (Cashman and Sparks, 2013) mean
that much of the data derive from eruptive activity in the late $20^{\text{th}}$ and early $21^{\text{st}}$
centuries. Data sources include eruption databases (Siebert et al., 2010; Ogburn,
2013), peer-reviewed publications (e.g., journal articles, professional publications),
and observatory data and databases of volcanic unrest (e.g., WOVOdat;
http://www.wovodat.org/). Detailed profiles for the volcanoes can be found in the
supplementary material.
Data are collated for two purposes: (i) as empirical evidence of long-term
behaviours at dome-building volcanoes, and (ii) as a semi-quantitative measure of
their behaviour. Empirical evidence includes observations of phenomenological
behaviour, magmatic degassing, and the bulk rock characteristics of erupted
products. In contrast to focussed studies at the individual volcanoes, we do not use
the observations as direct evidence of specific magmatic processes or characteristic
of the respective magmatic systems. Instead, we use them only to subdivide
individual volcanoes into groups that reflect their long-term eruptive behaviour. We
then examine geophysical (seismicity and deformation) and petrological
observations within groups to compare the behaviour of the magmatic systems
within and between volcano groups.

2.1. Phenomenological behaviour

(Newhall and Melson, 1983; Sparks, 1997; Ogburn et al., 2015). By definition, however, the main eruptive activity involves protracted lava dome extrusion, with extrusive phases that may last from months to many years; our reference volcanoes have also experienced periods of quiescence of months to decades. During times of activity, lava discharge rates can be estimated from ground-based and satellitebased techniques (e.g., Sparks, 1997; van Manen et al., 2010) and used to characterise the intensity of dome growth phases. The effusion rate, together with the magma viscosity, determines whether lava moves away from the vent as a lava flow or builds either an ever-larger dome and talus apron or a near-solid lava spine (Watts et al., 2002; Cashman et al., 2008). Where lava accumulates over the vent, the increase in magma-static head creates a backpressure that can resist extrusion and influence the longer-term dynamics of the magmatic system (Stasiuk et al. 1993; Scandone et al., 2007). Phases of extrusive activity can be interspersed with more explosive activity, including Strombolian, Vulcanian and sub-Plinian eruption styles. The intensity and explosivity of eruptive activity can be characterised using phenomenological

observations such as ash column height, pyroclastic run-out, tephra fall deposit

style (Newhall and Self, 1982). Infrequently, dome-building volcanoes also have

volumes, some of which can serve as proxies for magnitude, intensity and explosion

large-magnitude explosions, including Plinian eruptions and lateral blasts (Ogburn

Dome-building volcanoes exhibit a range of effusive and explosive behaviours

192 et al., 2015).

170

171

172

173

174

175

176

177

178

179

180

181

182

183

184

185

186

187

188

189

190

194 2.2. Magmatic degassing

As magma ascends through the crust, volatiles exsolve and rise to the surface (Wallace, 2003; 2005; Oppenheimer et al., 2011). The most abundant volatile species are  $H_20$  and  $CO_2$ .  $SO_2$ , however, is the most commonly monitored volatile because it is a trace gas in the atmosphere and thus its concentration can be readily measured using remote sensing techniques (Rose et al., 2000; Edmonds et al., 2003; Galle et al., 2003; Carn et al., 2013).  $SO_2$  fluxes are quantified using ultraviolet absorption spectra and measured in tonnes per day (t/d); some data for the last few decades are sporadically available for most of the study volcanoes.

Prior to the development of ultraviolet spectroscopic techniques, gas fluxes were estimated by sampling fumarolic gases (Giggenbach, 1996). Introduction of the correlation spectrometer (COSPEC) in the 1970s allowed SO<sub>2</sub> flux measurements, although early measurements were prone to large errors (Oppenheimer et al., 2011). More recently, fluxes have been estimated from differential optical absorption spectroscopy (DOAS; Platt and Stutz, 2008). A major advantage of this method is that spatially distributed multi-beam instruments can provide precise estimates for plume velocity, which significantly reduces measurement errors of flux (Oppenheimer et al., 2011, and references within). Importantly, however, measurements are restricted to sunlight hours only and the quality of gas data from all remote sensing techniques depends on meteorological conditions (e.g., low humidity and no clouds).

217 Terrestrial-based spectroscopic measurements are not feasible for measuring 218 volatile emissions in major explosive events because abundant ash masks the 219 signals. Consequently, the mass of gas released during large eruption events is 220 measured using satellite-based techniques and then converted to fluxes (Carn and 221 Prata, 2010; Carn et al., 2013). 222 223 2.3. Bulk rock observations 224 In our data set, the products of dome building volcanoes range in composition from 225 basaltic andesite ( $\sim$ 52-57 wt.% SiO<sub>2</sub>) to dacite ( $\sim$ 64-69 wt.% SiO<sub>2</sub>; Table 1). Whilst 226 it is impossible to observe the long-term dynamics of magmatic systems directly, 227 macroscopic observations and bulk rock analysis can be used to interpret the 228 compositional, and potentially the physical, structure of magmatic systems (e.g., 229 Barclay et al., 2010; Larsen et al., 2010; Coombs et al., 2013; Scott et al., 2013; 230 Turner et al., 2013). 231 232 Magma rheology is a major determinant of physical behaviour, particularly at 233 shallow depths where flow at the surface may be inhibited by high yield strength. 234 Magma is a multiphase system and consequently its rheology is complex (Mader et 235 al., 2013). Rheology is strongly controlled by the crystallinity of the magmas, which 236 is typically high in intermediate arc magmas. Crystallization is further increased by 237 syn-ascent decompression and degassing and is thus modulated by eruption rate, 238 the pressure of shallow storage prior to eruption, the bulk composition of the

magma and kinetic factors associated with bubble dynamics (Jaupart and Vergniolle,
1989; Geschwind and Rutherford, 1995; Nakada and Motomura, 1999; Hammer et
al., 2000; Cashman and McConnell, 2005; Divoux et al., 2009; Wright et al., 2012).
Exsolved gas can also lead to marked rheological variations as functions of bubble
size distribution and bubble content (Manga et al., 1998; Mader et al., 2013). The
interplay between magma ascent, decompression, gas exsolution, crystallization and
rheology can lead to complex episodic behaviours (e.g., Jaupart and Allegre, 1991;
Melnik and Sparks, 1999; Michaut et al. 2013).
2.4. Geophysical observations
For each volcano we report common geophysical observations; for consistency, we
omit specialised observations (e.g., strain meters, broadband seismicity) made at
only one or two volcanoes. Geophysical monitoring observations are susceptible to
spatial and temporal biases associated with network capacities and technological
constraints at volcano observatories (Sparks et al., 2012). Therefore, it is important
to understand these biases and thus the robustness and validity of comparing
records. Spatial biases arise from variations in monitoring capacities due to both
resource availability and accessibility. Temporal biases are associated with
advances in technology that improve observation thresholds and the precision of
measurements. These are discussed in more detail with reference to the particular
observables.

2.4.1. Seismicity

surface (e.g., rockfalls, lahars, pyroclastic flows, etc.), or its waveform and frequency content if originating from within the crust (e.g., high or low-frequency signals; Chouet, 1996; Neuberg, 2000; McNutt, 2005; Chouet and Matoza, 2013). Highfrequency (volcano-tectonic) events have recognisable P and S wave first arrivals and are attributed to brittle fracturing related to opening of new pathways for either magma or magmatic fluids (Kilburn, 2003). Low-frequency (long-period and hybrid) events are associated with movement of magma and magmatic fluids (McNutt, 2005). Seismicity is most commonly associated with eruptive activity but is also observed during periods of quiescence, that is, when a volcano is in a non-eruptive state, and can be diagnostic of incipient unrest (Phillipson et al., 2013) or posteruptive tectonic stress recovery (e.g., Barker and Malone, 1991). Although seismicity can be characterised using a range of metrics, we focus on the number of events (daily counts) as this is the most commonly recorded observation across the volcanoes in the dataset. We do not compare absolute numbers of seismic events or cumulative seismic moment between volcanoes due to recording biases associated with variations in network capacities and sensitivities (e.g., number of

and type of instruments). Instead we compare patterns of total seismicity and the

relative frequency of different types of events, primarily long-period and volcano-

Volcanic seismicity can be categorised either by its physical cause, if occurring at the

283

262

263

264

265

266

267

268

269

270

271

272

273

274

275

276

277

278

279

280

281

282

284

2.4.2. Deformation

tectonic earthquakes.

The episodic and sometimes repetitive nature of eruptive activity at many dome-building volcanoes commonly manifests as time-varying deformation of the crust that can be monitored at the surface using geodetic techniques. Great variability in instrumentation and network design in the near-field monitoring of ground deformation, however, makes direct comparisons difficult. For this reason, we focus only on far-field deformation (> 5 km from the vent). These data also provide useful constraints on deeper magmatic processes. Far-field deformation can be measured by geodetic networks (using GPS), although these measurements require ground-based support and are restricted to only a few of the volcanoes in our dataset. On the other hand, Interferometric Synthetic Aperture Radar (InSAR) techniques using satellite-based instruments provide a global approach for observing far-field deformation (Biggs et al., 2014). By combining observations from these two methods we compare patterns of deformation (i.e. whether the volcano is inflating, deflating or neither) between different volcanoes and relate deformation behaviour to eruptive and non-eruptive phases of activity.

## 2.5. Petrology

Petrologic data provide information on the homogeneity of the magmatic system, temporal changes of magma composition and the extent to which eruptive activity is influenced by the ascent of discrete magma batches. Of particular interest is evidence for the interaction of different magmas, which can occur at a range of scales. Macroscopic evidence for magma mingling includes enclaves or compositional banding in erupted products. Microscopic details of geochemical

interactions provide information on the nature and timing of mingling events. Analysis of individual crystals and their melt inclusions provides information on both intrinsic and extrinsic properties (e.g., temperature, pressure and volatile inventories) of magma storage regions (e.g., Nakamura, 1995; Zellmer et al., 2003a; Dirksen et al., 2006; Humphreys et al., 2006; Costa et al., 2013). Finally, petrological analyses and U-series geochemistry can constrain the timescales of magmatic processes (e.g., Volpe and Hammond, 1991; Zellmer et al., 2003b; Cooper and Reid, 2008; Dosseto et al., 2008; Claiborne et al., 2010) that control and sustain eruptive activity at dome-building volcanoes. Quantification of groundmass characteristics (crystallinity, crystal size and shape) can further constrain rates of magma ascent to the surface (e.g., Hammer et al., 2000; Toramaru et al. 2008; Wright et al., 2012).

#### 3. Patterns of eruptive activity at dome-building volcanoes

We identify in our dataset two types of long-term behaviour defined by the relative time a volcano remains in a state of eruption or repose (i.e. non-eruption): (1) activity is *episodic* when time scale of eruption is much less than the time scale of repose; and (2) activity is *persistent*, when the time scale of eruption is comparable to that of repose (Fig. 3a). Identification of episodic and persistent regimes represents the first sub-level in our hierarchical construct of historical domebuilding volcanism (Fig. 4).

Episodic and persistent behaviour can be manifested over different timescales (Fig. 4) and, over time, individual volcanoes can show both types of behaviour (Fig. 3c). Over the examined time period of the past 200 years, for example, many domebuilding volcanoes are characterised by episodic behaviour; however, within that broad description, some have remained in a persistent regime for multiple decades. We characterise these volcanoes as belonging to a mixed regime. Over very long time periods, all the volcanoes in our sample can be viewed as mixed.

Patterns of  $SO_2$  degassing also provide additional insight into long-term patterns of volcanic activity. The largest volumes of  $SO_2$  emissions are always associated with major explosive events (e.g., Carn and Prata, 2010; Werner et al., 2013). Two patterns of less energetic degassing can be defined as: (1)  $SO_2$  flux that is closely correlated with eruptions (Fig. 3b) and (2) degassing that is not correlated with eruptive activity (Fig. 3a). Correlated degassing is common at volcanoes in an episodic regime; here both gas and magma fluxes decrease with time after an initial (often explosive) maximum (Fig. 5a). Poor correlation between degassing and eruptive activity, in contrast, is typical of persistent activity (Fig. 5b). The correlation of degassing patterns with eruptive behaviour suggests that magmatic degassing constitutes an important distinction between persistent and episodic regimes (e.g., Whelley et al., 2015).

Finally, we use differences in degassing behaviour to distinguish two states of repose: (1) inter-eruptive repose separates episodic eruptions and is characterised

by negligible degassing (Fig 3a;5a); and (2) intra-eruptive repose occurs in the persistent regime and is characterised by sustained degassing (Fig 3b;5b). We also identify a non-eruptive degassing regime to describe dome-building volcanoes that remain in a state of long-term repose (~decades) characterised by low levels of persistent degassing.

# 3.1. Episodic regime

Volcanoes in an episodic regime are characterised by periods of eruptive activity separated by much longer periods of repose. The onset of eruptive episodes is explosive, with high magma discharge rates. Both magma discharge rates and  $SO_2$  fluxes decrease with time during eruptive periods (e.g., Fig. 6). During eruptive periods, the later stages of activity are typically characterised by low extrusion rates and associated extensive syn-eruptive crystallisation that combine to produce lava spines (e.g., Watts et al., 2002; Cashman et al., 2008). We distinguish two different timescales for episodic activity in historical records (Fig 4): (1) volcanoes where eruptive episodes last several years, and (2) volcanoes where eruptive episodes last a few months at most. These two subgroups can be further distinguished by the homogeneity or heterogeneity of erupted magma compositions.

#### 3.1.1. Eruptive episodes lasting years

Two volcanoes in this review have experienced episodic activity lasting several
 years (Fig. 2; UNZ, PEL). In both cases, lava compositions are broadly homogeneous.

375 The duration of inter-eruptive periods of repose is multiple decades or longer.

376	
377	(a) Mount Unzen, Japan (UNZ), is a complex dacitic volcano that last erupted
378	near-continuously from 1991-1995 (Fig. 2). No previous historic activity is
379	known although a major sector collapse event of an older dome occurred in
380	1792 (Ui et al., 2000). Between 1991 and 1995, the composition of eruptive
381	products was $\sim\!65$ wt.% SiO <sub>2</sub> (Nakada and Motomura, 1999) and the average
382	lava effusion rate was $\sim 1~\text{m}^3\text{s}^{-1}$ , with higher rates ( $\sim 4\text{-}6~\text{m}^3\text{s}^{-1}$ ) during the
383	eruption onset. Extrusion rates generally diminished with time, although a
384	secondary peak was observed in 1993 (Nakada et al., 1999; Fig. 6). $SO_2$
385	fluxes averaged 137 t/d, were correlated with extrusion rate and diminished
386	soon after eruptive activity ceased (Hirabayashi et al., 1995).
387	
388	(b) Mont Pelée, Martinique (Fig. 1), is an andesitic volcano that has erupted
389	infrequently (Fig. 2). The best-recorded eruptive activity occurred in the
390	early part of the 20 <sup>th</sup> century, between 1902-05 and 1929-32 (Lacroix, 1904;
391	Perret, 1937; Tanguy, 1994). During both periods, lava fluxes decreased from
392	>10 $\text{m}^3\text{s}^{-1}$ to ~1 $\text{m}^3\text{s}^{-1}$ (Tanguy, 2004), with later stages characterised by
393	spine extrusion (Lacroix, 1904; Perret, 1937). The composition of eruptive
394	products from Mont Pelée is quite homogeneous at 62 wt.% (Fichaut et al.,
395	1989b; Gourgaud et al., 1989; Smith and Roobol, 1990).

3.1.2. Eruptive episodes lasting months

Two volcanoes in this review have experienced eruptive episodes lasting a few months (Fig. 2; RED, AUG). In contrast to the volcanoes in the previous group, the duration of inter-eruptive periods of repose is several years to a few decades.

Additionally, layas of different composition are erupted contemporaneously.

402

403

404

405

406

407

408

409

410

411

412

413

414

415

416

417

418

419

398

399

400

401

(c) Mount Redoubt, USA (RED), is an andesitic volcano that has erupted intermittently on four separate occasions since 1902 (Fig. 2). The most recent eruptive episodes have been in 1989-90 and 2009, each lasting for several months (Miller and Chouet, 1994; Bull and Buurman, 2013). During each eruptive episode eruptive products ranged from 57 to 63 wt.% SiO<sub>2</sub>, with the later stages involving the more silicic lava (Nye et al., 1994; Coombs et al., 2013). SO<sub>2</sub> degassing is highly correlated with periods of eruptive activity. In 1989 -1990, extrusion rates varied from 2.1 to 26 m<sup>3</sup>s<sup>-1</sup>, with average dome growth occurring at  $\sim 5.8 \text{ m}^3\text{s}^{-1}$  (Miller, 1994). Similar extrusion rates were observed in 2009 (2.2 -35 m<sup>3</sup>s<sup>-1</sup>) although the average rate was slightly higher at  $\sim 9.5 \text{ m}^3\text{s}^{-1}$  (Diefenbach et al., 2013). In both cases the initial activity was the most explosive and the extrusion rate declined during eruptive activity (Miller, 1994; Diefenbach et al., 2013). Initial explosive activity in 2009 was associated with the largest SO<sub>2</sub> fluxes (~3000 to ~17000 t/d). Subsequent activity involved more continuous extrusion with SO<sub>2</sub> fluxes ≤3000 t/d (Hobbs et al., 1991; Casadevall et al., 1994; Werner et al., 2013). In both 1990 and 2009, it took several years for SO<sub>2</sub> fluxes to

return to undetectable levels after eruptive activity ceased (Doukas, 1995; Werner et al., 2013).

422

423

424

425

426

427

428

429

430

431

432

433

434

435

436

437

438

439

440

441

442

420

421

(d) Mount Augustine, USA (AUG), is an andesitic volcano that has had nine known eruptive episodes since 1812, with the most recent in 1976, 1986 and 2006 (Fig 2), each lasting for several months (Swanson and Kienle, 1988; Power et al., 2006; Power and Lalla, 2010). The composition of the erupted magma has ranged from 56 to 64 wt.% SiO<sub>2</sub>, with more silicic magma preferentially erupted later in each eruptive episode (Harris, 1994; Roman et al., 2006; Larsen et al., 2010). During the 2006 eruptive activity, magma fluxes varied from 2 to 22 m<sup>3</sup>s<sup>-1</sup> (Coombs et al., 2010). Notably, in contrast to other volcanoes in episodic regimes, the final stages of eruptive activity at Augustine in 2006 were characterised by elevated discharge rates and the formation of lava flows, although discharge rates were still lower than at the onset of eruptive activity (Coombs et al., 2010). Magmatic degassing is correlated with eruptive activity, with the largest fluxes commonly associated with explosive activity (Stith et al., 1978, Rose et al., 1988; McGee et al., 2010). In 2006, however, the highest  $SO_2$  fluxes (~9000 t/d) were associated with a brief hiatus in eruptive activity, although SO<sub>2</sub> fluxes were high ( $\sim$ 3000 t/d) throughout the eruptive episode (McGee et al., 2010), and it took 1-2 years after the end of eruptive episodes in 1986 and 2006 for SO<sub>2</sub> fluxes to return to undetectable levels (Symonds et al., 1990; Doukas, 1995; McGee et al., 2010).

443	
444	3.2. Persistent regime
445	We identify eight volcanoes in this review that have remained in a persistent regime
446	for decades or longer. Volcanoes in a persistent regime exhibit broadly consistent
447	behaviour associated with stable long-term lava fluxes. For example, although rates
448	of lava effusion at Bezymianny, Kamchatka, have varied over the short term, they
449	have been approximately constant over the past several decades (Fig. 5). The
450	eruptive activity of an individual volcano can also show 'typical' (repeatable)
451	patterns of behaviour, as illustrated by Santiaguito, Guatemala, where typical
452	behaviour comprises "small to moderate explosions of steam and ash, small
453	pyroclastic flows and effusion of blocky lava domes and flows" (Scott et al., 2012).
454	Typical intermittent behaviour at Merapi, Indonesia, in contrast, is characterised by
455	eruptive activity that is "low in explosivity with VEI-3 or less [that] involve the
456	formation of a lava dome" (Ratdomopurbo et al., 2013).
457	
458	We distinguish two different variants of long-term persistent behaviour (Fig. 4).
459	Firstly, there are volcanoes that have remained in a persistent regime at least the
460	19th century. These volcanoes produce lavas with an approximately constant bulk
461	composition. Secondly, there are volcanoes that have entered a persistent regime
462	following a long period of in a state of repose. Volcanoes in this group typically have
463	bulk compositions that show a decrease in $SiO_2$ content with time.

3.2.1. Long-term persistent regimes 465

Four of the dome-building volcanoes in this study have been in a persistent regime throughout the 19<sup>th</sup>, 20<sup>th</sup> and 21<sup>st</sup> centuries; these volcanoes are characterised by frequent, intermittent phases of dome-growth (Fig. 2; MER, COL, LAS, SHI). The style of eruptive activity is generally consistent through time and characterised by definable 'typical' behaviour, except for rare large-magnitude explosions (Fig. 2). Interestingly, these explosive events commonly involve magma that is more mafic than erupted during the effusive phases. Activity at each volcano is described in detail below.

(a) *Merapi*, Indonesia (MER), is a basaltic andesite volcano that has been in an eruptive state every few years since at least the 18<sup>th</sup> century. Eruptive activity is characterised by minor explosions associated with the extrusion of viscous lava domes and coulées that can collapse to form block-and-ash pyroclastic flows (Voight et al., 2000). Lava extrusion rates are approximately constant over historical records at ~0.5 m³s-¹ (Siswowidjoyo et al., 1995). Persistent effusive activity has been punctuated by at least two major explosions that have produced high-energy pyroclastic density currents (Surono et al., 2012). The bulk rock lava composition ranges from 52 to 56 wt.% SiO<sub>2</sub> (Andreastuti et al., 2000; Gertisser and Keller, 2003) and shows no temporal trend, although explosive events appear to involve deeply sourced, volatile-rich magmas (Costa et al., 2013), which may be more mafic (Gertisser and Keller, 2003). SO<sub>2</sub> degassing is continuous with fluxes between 50 and 250 t/d (Humaida, 2008), although instantaneous fluxes can be much

larger ( $\sim$ 10,000's t/d) during major explosive events (Surono et al., 2012). Importantly, SO<sub>2</sub> fluxes and eruptive activity appear decoupled, with SO<sub>2</sub> flux peaks observed during inter-eruptive periods, and sometimes associated with ash venting (Ratdomopurbo et al., 2013).

493

494

495

496

497

498

499

500

501

502

503

504

505

506

507

508

509

510

511

489

490

491

492

(b) Colima, Mexico (COL), is an andesite volcano that has been erupting intermittently since the 18th century. Periods of intra-eruptive repose normally last on the order of years, although longer periods without apparent eruptive activity have followed major explosive events in 1818 and 1913. These longer periods of repose probably involved endogenous growth below the crater rim (Robin et al., 1991; González et al., 2002), so we infer that Colima remained in a persistent regime during post-explosion periods. Eruptive activity is characterised by lava dome extrusion, Vulcanian explosions and occasional block-and-ash flows (Zobin et al., 2002). Shortterm lava effusion rates vary from <1 to >5  $m^3s^{-1}$  (Varley et al., 2010), but long-term averages are poorly constrained. The lava composition ranges from 59 to 62 wt.% SiO<sub>2</sub> with no clear temporal trend (Luhr and Carmichael, 1980; 1990; Savov et al., 2008), except that products of major explosive events are more mafic (SiO<sub>2</sub> = 55-58 wt.%; Luhr and Carmichael, 1990; Reubi and Blundy, 2009; Crummy et al., 2014). SO<sub>2</sub> degassing is continuous, with fluxes typically between 50 and 1000 t/d (Casadevall et al., 1984; Engberg, 2009), although sometimes as high as 5000 t/d (Taran et al., 2002; Varley and Taran, 2003). Magmatic degassing appears decoupled from eruptive

activity (Zobin et al., 2008), but the largest  $SO_2$  fluxes are associated with more explosive events (Taran et al., 2002).

514

515

516

517

518

519

520

521

522

523

524

525

526

527

528

529

530

531

532

533

534

512

513

(c) Lascar, Chile (LAS), is an andesitic volcano that has been erupting intermittently at yearly to decadal timescales throughout much of its history. Lava dome growth has been confined within a large summit crater. Four periods of near-continuous dome growth occurred between 1984 and 1993; each culminated in lava dome subsidence and explosive events, including a Plinian explosion in April 1993 (Matthews et al., 1997). Long-term lava extrusion rates are poorly constrained but are likely to be < 0.1 m<sup>3</sup>s<sup>-1</sup> (Matthews et al., 1997). Since 1993, activity has comprised episodic Vulcanian explosions that have decreased in both intensity and frequency; the last explosion occurred in 2007. Juvenile pyroclasts from 1993 can be separated by composition into two groups: 57.6-58.7 or 60.4-61.4 wt.% SiO<sub>2</sub> (Matthews et al., 1999); similarities to previously erupted lavas (Deruelle, 1985) suggest that the magma composition has remained constant throughout its history. Lascar has exhibited continuous fumarolic activity (Casertano, 1963; Gardeweg & Medina, 1994) with recent SO<sub>2</sub> fluxes sustained between 150 and 940 t/d (Henney et al., 2012, Menard et al., 2014). During more explosive activity, fluxes have reached 2300 t/d (Andres et al., 1991; Mather et al., 2004). SO<sub>2</sub> fluxes have shown an irregular pattern of degassing during periods of intra-eruptive repose and therefore appear decoupled from magma flux (Menard et al., 2014).

(d) Shiveluch, Russia (SHI) is an andesitic volcano that has been erupting intermittently since a major explosive event in 1854. Even prior to 1854, sparse observations suggest that periods of repose lasted no more than a few decades. Recent phases of eruptive activity have varied in duration from months to several years, and Shiveluch has been in a near-continuous eruptive state since 2000 (Belousov, 1995; Zharinov and Demyanchuk, 2008). Between 1980 and 2007 the average lava discharge rate was  $\sim 0.4$ m<sup>3</sup>s<sup>-1</sup>, although fluxes fluctuated considerably (Zharinov and Demyanchuk, 2008). Explosive activity has been of variable magnitude, with major Plinian events in 1854 and 1964 (Belousov, 1995). The eruptive products contain 56-62 wt.% SiO<sub>2</sub> and show no temporal trends (Dirksen et al., 2006; Humphreys et al., 2006; Gorbach and Portnyagin, 2011). Fumarolic activity has been sustained throughout both eruptive activity and intra-eruptive repose (Belousov, 1995; Gorelchik et al., 1997; Zharinov and Demyanchuk, 2008), but SO<sub>2</sub> fluxes have not been documented. 3.2.2. Long-duration repose preceding a long-term persistent regime Two volcanoes in this study have initiated persistent behaviour after explosive eruptions that followed a long period in a state of repose (~millennia; Fig. 2; SAN, BEZ). The onset of a persistent regime at these volcanoes is characterised by Plinian

and lateral blast explosions. In contrast to the previous group, the most evolved

535

536

537

538

539

540

541

542

543

544

545

546

547

548

549

550

551

552

553

554

555

pyroclasts in this group are associated with major explosive events; the  $SiO_2$  content of subsequent lavas decreases systematically through time.

(e) Santiaguito (Santa Maria), Guatemala (SAN), is a dome complex that has been active since 1922; effusive activity followed the Plinian eruption of its parent volcano, Santa Maria, in 1902 (Rose, 1972). Effusive activity has been nearly continuous at long-term rates of  $\sim 0.46~\text{m}^3\text{s}^{-1}$ , with marked fluctuations that have been classified into eight distinct phases (Rose, 1973; Harris et al., 2003; Scott et al., 2013). Each phase has initiated with high rates (0.5-2.1  $\text{m}^3\text{s}^{-1}$ ) and has been followed by low, sustained extrusion rates of  $< 0.2~\text{m}^3\text{s}^{-1}$  (Harris et al., 2003; Ebmeier et al., 2012). The lavas are dacitic to silicic andesite in composition, with SiO<sub>2</sub> contents that have decreased systematically from  $\sim 66~\text{to} \sim 62~\text{wt.}\%$  since 1922. SO<sub>2</sub> degassing is continuous with average fluxes between 80 and 120 t/d (Andres et al., 1993; Rodríguez et al., 2004).

(f) *Bezymianny*, Russia (BEZ), is an andesite volcano that has been erupting near-continuously to intermittently since a lateral blast and associated sector collapse in 1956 (Belousov et al., 2007). Between 1956 and 1977, eruptive activity was limited to periods of endogenous lava dome growth associated with sustained fumarolic activity (Gorshkov, 1959; Bogoyavlenskaya et al., 1985; Belousov, 1996). After 1977, dome growth occurred exogenously and included occasional explosions (van Manen et al., 2010). More recently,

eruptive phases have decreased in duration and have become increasingly explosive (West, 2013). The long-term average extrusion rate was 0.6 m<sup>3</sup>s<sup>-1</sup> between 1956 and 1976 (Belousov et al., 2002) and 1993 to 2008 (van Manen et al., 2010). Since 1956 the eruptive products have become steadily less evolved with time, varying from 60.4 to 56.8 wt.% SiO<sub>2</sub> (Bogoyavlenskaya et al., 1985; Turner et al., 2013). SO<sub>2</sub> degassing has been sustained. Fluxes have been measured at 140 to 280 t/d during three campaigns conducted during periods of low eruptive activity (Lopez et al., 2013). These measurements are not sufficient to assess relations between degassing and magma discharge.

## 3.3. Mixed eruptive regime

Persistent and episodic regimes can manifest over different timescales at individual volcanoes. Consequently, the historical records of some dome-building volcanoes exhibit patterns of eruptive activity that are characteristic of both regimes: they exhibit persistent behaviour over several decades but are also characterised by long periods of inter-eruptive repose. We identify four volcanoes that fit this category and define them as 'mixed' regime volcanoes (Fig. 2; MSH, SHV, TUN, POP).

The eruptive behaviour at these volcanoes varies markedly, with persistent activity over short timescales but episodic activity over timescales of decades to centuries and persistent activity over shorter timescales. Mixed activity is sufficiently varied, however, that it cannot be considered exchangeable. For example, Mount St Helens

showed persistent activity throughout most of the 1980's with degassing that was well correlated temporally with lava extrusion. Tungurahua, in contrast, has remained in a persistent regime since 1999, with degassing that has been poorly correlated with lava extrusion. A common observation at all of these volcanoes, however, is intermittent ash venting.

608

609

610

611

612

613

614

615

616

617

618

619

620

621

622

623

624

625

603

604

605

606

607

(a) Mount St. Helens, USA (MSH), is a dacitic volcano that has experienced two eruptive episodes in recent times: 1980 to 1986, and 2004 to 2008 (Swanson and Holcomb, 1990; Scott et al., 2008), following an inter-eruptive period of repose lasting 136 years (Fig. 2). Eruptive activity in 1980 initiated with endogenous growth of the edifice (Lipman and Mullineaux, 1981) that caused a major flank collapse accompanied by sub-Plinian explosive activity (Voight et al., 1983; Glicken, 1998). This was followed by sub-Plinian to Vulcanian explosions in the summer of 1980 that steadily decreased in magnitude and duration (Scandone and Malone, 1985). Subsequent effusive activity transitioned between discrete and continuous eruptions of variably crystalline lavas (Cashman, 1992). Between 1980 and 1986, extrusion rates varied from 1.4 to 40 m<sup>3</sup>s<sup>-1</sup>, with a long-term average of  $\sim 0.4$  m<sup>3</sup>s<sup>-1</sup> (Anderson and Fink, 1990; Swanson and Holcomb, 1990). Renewed continuous effusion in 2004 occurred at rates that decreased steadily until 2008, with a maximum of  $< 5.9 \text{ m}^3\text{s}^{-1}$  and a long-term average of 0.1 m<sup>3</sup>s<sup>-1</sup> (Schilling et al., 2008; Major et al., 2009). Between 1980 and 1986 magma compositions were broadly homogeneous at 62-64 wt.% SiO<sub>2</sub> (Cashman,

1992; Pallister et al., 1992; Blundy et al., 2008; Pallister et al., 2008). Lavas erupted between 2004 and 2008 were similarly homogenous at 63-65 wt.%  $SiO_2$  (Blundy et al., 2008; Pallister et al., 2008). During both eruptive periods, degassing was continuous and largely coupled with magma extrusion. The largest  $SO_2$  fluxes were associated with explosive activity in the early 1980's, when they frequently exceeded 1000 t/d (Gerlach and McGee, 1994). The lowest  $SO_2$  fluxes ( $\sim$ 70 t/d) were associated with the dome-building activity in 1982-86 and 2004-2008 (Gerlach and McGee, 1994; Gerlach et al., 2008). Following the cessation of each eruptive episode,  $SO_2$  fluxes decreased rapidly to negligible levels. In the 1990's, however, detectable gas emissions (Gerlach et al., 2008) were observed concurrently with elevated shallow VT seismicity and explosive emissions of non-juvenile tephra (Mastin, 1994).

(b) *Soufrière Hills Volcano*, Montserrat (SHV), is an andesitic volcano that erupted in 1995 following several centuries of no eruptive activity. Since 1995 it has exhibited intermittent activity with five phases of eruptive activity lasting several months to years (Young et al., 1998; Sparks and Young, 2002; Wadge et al., 2010; 2014), with the last phase ending in 2010. The eruptive activity has included lava dome extrusion, block-and-ash flows and Vulcanian explosions; periods of repose have been characterised by ash venting and continuous degassing (Wadge et al., 2014). The time-averaged lava extrusion has been 3 m³s-¹, although rates exceeding 10 m³s-¹ have characterised some phases of dome extrusion (Wadge et al., 2010; Wadge et

al., 2014). The SiO<sub>2</sub> content of historically erupted products has varied from 58 to 62 wt.% (Murphy et al., 2000; Zellmer et al., 2003b; Barclay et al., 2010; Christopher et al., 2014). The average  $SO_2$  emission rate from 1995 to 2010 was  $\sim$ 530 t/d (Christopher et al., 2010) and largely decoupled from eruptive activity (Christopher et al., 2010; Edmonds et al., 2010; Christopher et al., 2015). Soufrière Hills Volcano continues to degas at  $\sim$  430 t/d (Christopher et al., 2015). During periods of intra-eruptive repose, peaks in degassing of several thousand t/d have been associated with bursts in seismicity (VTs) and are sometimes accompanied by ash venting (Cole et al., 2014).

(c) *Tungurahua*, Ecuador (TUN), erupted in 1999 following 81 years of no eruptive activity. Slow lava extrusion and frequent explosive activity during phases of eruptive activity have limited lava dome growth. Between 1999 and 2006 Tungurahua alternated between explosive (Strombolian to Vulcanian) eruptions and relatively quiet periods dominated by ash venting and fumarolic activity. The most explosive activity occurred during July and August 2006 (Arellano et al., 2008), after which activity returned to frequent low-intensity Strombolian explosions (Steffke et al., 2010). Whilst the magma supply rate has varied over timescales of months (Wright et al., 2012), the long-term emission rate of ash has been approximately constant at >0.2 m³s-¹, and possibly >0.4 m³s-¹ (Le Pennec et al., 2012). The eruptive products have compositions of 56-59 wt.% SiO₂ and show no systematic variation with time or eruptive style (Samaniego et al., 2011), except that major explosive

events in 1866 and 2006 have included a minor dacitic component (Samaniego et al., 2011). Between 1999 and 2006,  $SO_2$  fluxes varied from several hundred to thousands of t/d; degassing has been largely decoupled from eruptive activity (Arellano et al., 2008), although since 2006 daily  $SO_2$  fluxes have decreased and appear to be better correlated with eruptive activity.

(d) *Popocatépetl*, Mexico (POP), has experienced several periods of eruptive activity in the 20th century. Most recently, eruptive activity was renewed in 1994 and has involved repeated periods of dome growth that have culminated in explosive eruptions and dome collapse. Extrusion rates have ranged from 0.5 to 4.1 m³s-¹ during dome-growth in 1996 and 1997; the long-term average has been 0.24 m³s-¹ (Delgado-Granados et al., 2001). Prior to 1995, Popocatépetl last erupted between 1920 and 1927 (Delgado-Granados et al., 2001) followed by several decades of minor degassing and ash venting (Brennan, 2007). Pyroclasts erupted between 1996 and 1998 ranged in bulk composition from ~ 59 to 64 wt.% SiO<sub>2</sub> (Athanasopoulos, 1997; Straub and Martin-Del Pozzo, 2001), with all compositions erupted contemporaneously (Witter et al., 2005). In 1994, average SO<sub>2</sub> fluxes were several thousand t/d. Similarly high SO<sub>2</sub> fluxes (30,000-50,000 t/d) marked explosive activity between 1996 and 1998 (Goff et al., 1998; Delgado-Granados et al., 2001). DOAS measurements of the plume in 2006 provide an

694	average flux of 2450 t/d, with large daily variations not always associated
695	with eruptive activity (Grutter et al., 2008).
696 697	3.4. Non-eruptive degassing regime
698	At volcanoes that have remained in a persistent regime throughout the 20th and 21st
699	centuries (section 3.1.1), fumarolic activity may be sustained during periods of
700	repose lasting years or even decades (e.g., Lascar; Gardeweg & Medina, 1994). One
701	volcano in our database has not erupted during the $20^{\text{th}}$ and $21^{\text{st}}$ centuries but has
702	exhibited sustained and persistent degassing of SO <sub>2</sub> .
703	
704	(a) Kudryavy (Moyorodake/ Medvezhia), Russia (KUD), is a basaltic andesite
705	volcano that has been in a persistent state of high temperature fumarolic
706	degassing and phreatic activity since its last magmatic eruption in 1883
707	(Fischer et al., 1998; Korzhinsky et al., 2002). The only measurements come
708	from a single campaign in 1995, which measured $SO_2$ fluxes of 73 ±15 t/d
709	(Fischer et al., 1998).
710 711	4. Magmatic behaviour in persistent and episodic regimes
712	
713	Geochemical analysis of erupted products and geophysical observations can provide
714	semi-empirical evidence for different magmatic processes. We summarise these
715	data for the fifteen dome-building volcanoes, with a particular focus on systematic
716	variations in the behaviour of volcanoes in the different regimes.
717	

4.1. Interaction of magmas

718

719

720

721

722

723

724

725

726

727

728

729

730

731

732

733

734

735

736

737

738

739

740

Evidence of mixing and mingling between different batches of magma are observed in all 14 volcanoes in our database that have erupted in the 20th century (Table 2 and references therein). Different magma batches typically vary in composition, although interactions are also observed between magmas or melts that are similar in composition but differ in temperature and crystallinity (Cashman and Blundy, 2013; Costa et al., 2013; Troll et al., 2013). Evidence for magma interaction over short timescales (days to years) is ubiquitous and includes: (1) disequilibrium mineral assemblages; (2) disequilibria between mineral assemblages and matrix glass; and (3) phenocryst zoning (Table 2). Zoning patterns, in particular, provide evidence that magma mixing is sustained over a range of times. Discrete magma mixing events may be associated with single explosive events (Pallister et al., 2008; Samaniego et al., 2011; Scott et al., 2013) or individual phases of effusive activity lasting months (Dirksen et al., 2006). Frequent and near-continuous magma mixing may accompany sustained lava effusion (Nakamura, 1995; Barclay et al., 2010; Turner et al., 2013). The degree of mixing ranges from contemporaneous eruption of different magma compositions to the eruption of lavas that are homogeneous in bulk composition but heterogeneous on a thin section scale. Evidence for incomplete mixing includes

banded lava or pumice, or mafic enclaves in more silicic host lavas. Where

incomplete mixing is observed, historical activity tends to be episodic with

moderate to long periods of inter-eruptive repose. Persistent activity, in contrast,

741 tends to produce homogeneous lavas; here evidence for magma mixing is preserved 742 only at the micro-scale, in melt inclusions, disequilibrium mineral assemblages, 743 polymodal mineral compositions, and phenocryst zonation (Table 2). 744 745 4.2. Geophysical observations 746 4.2.1. Seismicity 747 Similar patterns of seismicity are observed across all the volcanoes in this review, 748 with no apparent correlation with eruptive regime. Most volcanic earthquakes occur 749 prior to and during eruptive activity. Renewed eruptive activity is generally 750 preceded by elevated VT seismicity, with elevated LP seismicity immediately prior 751 to eruption initiation. Levels of LP seismicity are highest at volcanoes in persistent 752 regimes where degassing rates are high (e.g., Lascar, Popocatépetl; Asch et al., 753 1996). Hybrid events (LP seismicity with clear P & S wave arrivals) are commonly 754 associated with dome-growth (e.g., Miller et al., 1998; Umakoshi et al., 2008). 755 756 Once a volcano has remained in a state of repose for more than a few months, the 757 level of seismicity decreases, although episodic increases in VT seismicity are 758 common and are often associated with elevated degassing and ash venting (Mastin, 759 1994; Ratdomopurbo et al., 2013; Budi-Santoso et al., 2013; Sernageomin, 2013; 760 Cole et al., 2014). Seismic crises can occur during inter-eruptive repose; these may 761 last for several months to several years with multiple felt earthquakes and no 762 eruption of magma (Japan Meteorological Agency, 1996, Young et al., 1998).

# 4.2.2. Deformation

764

765 Geodetic measurements of far-field deformation are more common at volcanoes in 766 an episodic regime than at those in a persistent regime (Table 3), although this 767 apparent correlation could be coincidental, since many of the volcanoes in our 768 dataset that exhibit episodic behaviour are located in developed countries, which 769 tend to have well-established monitoring and research capabilities (e.g., USA and 770 Japan). Alternatively, volcanoes in a persistent regime may lack far-field 771 observations because only near-field observations are required for short-term 772 forecasting. At episodic volcanoes, periods of repose may show inflation, whereas 773 deflation is primarily associated with phases of dome growth (Table 3). The 774 timescales of inflation vary from years (e.g., Augustine, Redoubt; Cervelli et al., 2010; 775 Grapenthin et al., 2013a) to decades (e.g., Augustine, Unzen; Kohno et al., 2008; Lee 776 et al., 2010). Soufrière Hills Volcano, which has remained in a persistent regime 777 since 1995, also exhibits cycles of far-field inflation and deflation coincident with 778 eruptive and non-eruptive cycles of months to years (Odbert et al., 2014a). Where 779 persistent behaviour includes short phases of lava effusion and explosive eruption 780 (e.g., Bezymianny, Merapi, Colima), InSAR measurements suggest negligible far-field 781 deformation (Chaussard et al., 2013; Grapenthin et al., 2013b).

782

783

# 5. Conceptual magmatic models for dome-building volcanism

784

785

786

The interpretation of magmatic processes and their relation to volcanism requires a conceptual model for volcanic activity. From this perspective, understanding the

geometry of pre-eruptive magma storage is critical. A widespread, but not universal,
observation about dome-building volcanoes is that magma is supplied from storage
regions in the shallow crust (Table 5 and references therein), which has stimulated
models of eruptive activity modulated by shallow magma chambers (Gourgaud et
al., 1989; Murphy et al., 2000; Mora et al., 2002; Humphreys et al., 2008; Roberge et
al., 2009; Larsen et al., 2010; Samaniego et al., 2011; Shcherbakov et al., 2011;
Coombs et al., 2013; Turner et al., 2013). There is also evidence, however, for deeper
levels of magma storage, including mid- to lower crustal earthquakes associated
with volcanism (McNutt, 2005; Power et al., 2013), deep sources of deformation
(Pritchard and Simons, 2002; Elsworth et al., 2008), and deep sources of gas (Troll
et al., 2013; Hautmann et al., 2014; Christopher et al. 2015). Petrological and
geochemical data help to quantify the importance of deep igneous processes
(Hildreth, 2004; Troll et al., 2013; Edmonds et al., 2014), including mineral
assemblages that record multiple crystallisation depths (Matthews et al., 1994;
Martel et al., 1998; Scott et al., 2012; Cashman and Blundy, 2013; Turner et al.,
2013) and geochronology evidence for long crustal residence times (Volpe and
Hammond, 1991; Zellmer et al., 2003b; Cooper and Reid, 2008; Dosseto et al., 2008;
Claiborne et al., 2010). Finally, tomographic images of arc volcanoes suggest magma
storage occurs at different depths throughout the crust (e.g., Koulakov et al., 2013).
Here we place geochemical and geophysical evidence for transcrustal magmatic
systems in the context of our categorisation of temporal variations in the historical
records of lava dome-building volcanoes. Specifically, we address the question of the

extent to which observed regimes are consistent with non-linear processes associated with a shallow magma chamber, or whether they require involvement of vertically extensive crustal processes. Importantly, our aim is not to attribute the behaviour of an individual volcano or eruptive event to either paradigm, but instead to investigate the extent to which different eruptive regimes may reflect fundamentally different subsurface conditions, at least with regard to the extent and connectivity of individual magma lenses. We conclude that whilst storage of magma in the upper crust exerts an important control on when and what eruptive activity occurs, over historical timescales different patterns of volcanism can be better ascribed to a conceptual model based on complex behaviours of vertically extensive magma storage regions.

#### 5.1. Shallow chamber paradigm

A common model for eruptive activity at dome-building volcanoes is a shallow melt-dominated magma chamber that is replenished from depth and periodically discharges magma (Fig. 7). In this paradigm, intrusion of mafic magma from depth is assumed to trigger the eruption of shallow magma bodies (Gourgaud et al., 1989; Murphy et al., 2000; Mora et al., 2002; Humphreys et al., 2008; Roberge et al., 2009; Larsen et al., 2010; Samaniego et al., 2011; Shcherbakov et al., 2011; Coombs et al., 2013; Turner et al., 2013). The concept of mafic triggers derives primarily from near-ubiquitous evidence for magma mixing (Table 2). Intruding mafic magma also provides an explanation for observations of excess  $SO_2$  (that is, emission of  $SO_2$  in excess of amounts dissolved in the erupted magma; Andres et al., 1991; Wallace,

2003; Shinohara, 2008; Christopher et al., 2010; Wallace and Edmonds, 2011), as
$SO_2$ is much more soluble in mafic magmas that in silicic magmas (Wallace, 2005).
Petrologic evidence for shallow magma storage comes from saturation pressures
recorded in melt inclusions, as well as phase assemblages consistent with storage
pressures ≤ 200 MPa (e.g., Moore and Carmichael, 1998; Blundy and Cashman,
2001; Couch et al., 2001).
The modulating effect of shallow magmatic systems on eruptive processes is
supported by geophysical data. Deflation during eruptive periods can be related to
magma discharge from upper- or mid-crustal magma chambers (Nishi et al., 1999;
Elsworth et al., 2008; Cervelli et al., 2010; Mattioli et al., 2010; Grapenthin et al.,
2013a). Furthermore, most seismicity associated with unrest and eruptive activity is
restricted to depths of <10 kilometres (Ratdomopurbo and Poupinet, 2000; Moran
et al., 2008; Power and Lalla, 2010; Thelan et al., 2010; Petrosino et al., 2011).
Seismicity is commonly inferred to record the stress effects of the formation of
magma transport pathways (Kilburn, 2003; Scandone et al., 2007) and rise of
magmatic fluids from shallow magma chambers (Neuberg, 2000; McNutt, 2005;
Chouet and Matoza, 2013). Shallow seismicity is also associated with shallow
magma intrusion (Moran et al., 2011), pressurisation and pre-eruptive inflation.
Patterns of recharge have been used to explain pulsatory and cyclic behaviour
(Melnik and Sparks, 1999; Barmin et al., 2002). Indeed it is likely that volcanism is
modulated, jointly, by different parts of the volcanic system, including shallow

magma chambers. However, because the mechanism for replenishment in the shallow chamber paradigm is poorly understood, it cannot completely explain the hierarchy of common behaviours and similar patterns and styles of eruptive activity.

859

860

861

862

863

864

865

866

867

868

869

870

871

872

873

874

875

876

877

878

856

857

858

#### 5.2. Transcrustal destabilisation

A shallow magma chamber can be envisaged as the upper manifestation of a much larger transcrustal system (Marsh, 2000; Cañón-Tapia and Walker, 2004), which may extend throughout the crust and even into the mantle (Fig. 8). Such a conceptual model implies that mechanisms for unrest and eruption may involve more complex processes than discrete intrusions. Specifically, magmatic systems can be viewed as comprising extensive bodies of crystal-rich magma (mush) with interspersed lenses of melt and magmatic fluids that are formed by repeated intrusion of mafic melts from the mantle (Solano et al., 2012; Connolly and Podladchikov, 2013; Christopher et al. 2015). From this perspective, melt and fluid layers are susceptible to destabilisation, and reorganisation of these layers may provide a trigger for eruptive activity in mafic (Tarasewicz et al., 2012; Neave et al., 2013) and large caldera systems (Cashman and Giordano, 2014). Similarly, transcrustal processes can explain apparently anomalous activity in some domebuilding volcanoes (Christopher et al., 2015), whilst also providing a source of deep magma and magmatic fluids. Key is the concept of the meta-stability of transcrustal magmatic systems and destabilisation events that involve either all or part of the melt-bearing region (Fig. 8a,b), with or without contemporaneous eruptive activity (Fig. 8c).

Temporal and spatial variations in the susceptibility of vertically extensive magmatic systems to destabilisation can also explain long-term patterns of eruptive activity at dome-building volcanoes. First we return to the question of mafic eruption triggers, particularly as evidenced by varying intensities of magma mixing in the eruptive products. Mixing has long been used to describe the homogenisation of two melts, as manifested in linear two-element geochemical diagrams. Mixing, however, is increasingly viewed as involving complex interactions between melts and crystal mushes (Blundy et al., 2008; Humphreys et al., 2009; Cashman and Blundy, 2013). From this perspective, the role of mixing as a primary mechanism of eruption triggering is less clear. In fact, mixing may be an effect, as much as a cause, of eruptive activity, particularly if triggered initially by destabilisation of the magmatic system. Destabilisation could occur from the bottom up, with deep level disturbances propagating into the upper crust (e.g., Christopher et al., 2015). Alternatively destabilisation could propagate downward, driven by a downward propagating decompression wave caused by early eruptive activity (e.g., Tarasewicz et al., 2012). In either case, destabilisation of a complex magmatic system can force interaction among melt lenses and intervening crystal mush zones (e.g., Cashman and Giordano, 2014). Another important aspect of dome-building volcanoes in hydrous arc system relates to the evolution and migration of volatiles. Fractionation of deeply sourced arc

basalts (Annen et al., 2006) can cause sulphur saturation of more evolved felsic

879

880

881

882

883

884

885

886

887

888

889

890

891

892

893

894

895

896

897

898

899

900

melts in the middle and lower crust (Wallace, 2005). This occurs because, although sulphur is highly soluble in basaltic melts, it is much less soluble in felsic melts (Lesne et al., 2011). As a consequence, SO<sub>2</sub> degassing can start deep within the crust, well below levels of shallow magma storage. The same is true of CO<sub>2</sub>, where strong pressure-dependence may promote CO<sub>2</sub> exsolution throughout the crust (e.g., Blundy et al., 2010). Different volatile elements can therefore be fractionated and stored independently at multiple crustal levels during inter-eruptive periods of repose. Separation of volatiles from their parental magmas during these periods of repose can explain both the excess SO<sub>2</sub> degassing and decoupling of gas and magma fluxes observed in dome-building volcanoes in the persistent regime. Ascent of magmatic fluids from depth can also explain decoupling of shallow seismicity from eruptive activity (Moran, 1994; Roman et al., 2004; Girona et al., 2014; Hautmann et al., 2014, Christopher et al., 2015). Similarly, deep (20 to 40 km), long period earthquakes in arcs can be explained by exsolution and migration of insoluble gases like CO<sub>2</sub> (McNutt, 2005; Nichols et al., 2011). Finally, independent rise of magmatic fluids may cause the surface deformation observed at passively degassing volcanoes (Girona et al., 2014), and can help to explain varying timescales of far-field inflation at dome-building volcanoes.

920

921

922

923

924

919

902

903

904

905

906

907

908

909

910

911

912

913

914

915

916

917

918

5.3. Persistent dome-building behaviour

The persistent regime combines pulsatory phases of effusive eruption and homogeneous magma compositions with sustained, and decoupled, degassing (section 3.1.1), and is typical of 'open' system behaviour (e.g., Chaussard et al.,

2013). These observations appear to require a dynamically connected, throughgoing magmatic system to sustain a persistent regime, especially over long timescales. Large explosive eruptions in these systems involve magma that is more mafic (deeper, more volatile-rich) than that produced during effusive activity. Transitions between persistent shallow-seated effusive behaviour and intermittent deep-seated explosions thus suggest that magmatic systems at these volcanoes are vertically extensive and (transiently) dynamically connected, at least to mid-crustal levels (Fig. 8a). More generally, rapid transport of deep, mafic and volatile-rich magmas is commonly invoked for paroxysmal events at open-system basaltic volcanoes (e.g., Métrich et al., 2010; Sides et al., 2014).

Eruptive activity at a second group of volcanoes in the persistent regime (section 3.1.2) reactivated with major explosive events that followed long periods of intereruptive repose. In these volcanoes, the explosively erupted magma is more evolved than subsequent extrusive lavas, which show gradual decreases in  $SiO_2$  with time. Progressive variation in the composition of erupted products can be explained by a vertically extensive and connected magmatic system, although a more traditional zoned magma chamber model (e.g., Scott et al., 2013) cannot be excluded on the basis of these characteristics alone. Most important from a volcanic hazards perspective, however, are the compositional homogeneity and paucity of mafic enclaves (Scott et al., 2013; Turner et al., 2013) that characterise activity. This suggests that these persistently active volcanoes have relatively stable magmatic

systems that are less susceptible to large-scale destabilisation than during intereruptive periods of repose.

The observation that explosive eruptions may be either more or less evolved than magma erupted effusively from the same system provides insight into explosive eruption triggers. 'Top-down' destabilisation is observed in cases of edifice collapse following either a long duration in a state of inter-eruptive repose (Bezymianny, Santiaguito, Mount St. Helens) or sustained effusive activity and dome growth (Lascar). Top-down triggering taps evolved magma from high in the crust. 'Bottom-up' destabilisation, in contrast, explains explosive events that appear to be triggered by the rapid rise of deep-derived magmas (Merapi, Colima, Shiveluch).

Persistent eruptive regimes require that the magmatic system is 'open', or vertically connected. Under these conditions, eruptive activity may be neither strictly 'top down' nor 'bottom up' but instead reflect the intrinsic instability of complex magmatic systems. One mechanism of instability relates to the behaviour of crystal-melt suspensions, which segregate to form separate layers of melt and/or volatiles. We suggest that these (unstable) layers can reorganise rapidly to trigger abrupt changes in eruption patterns. Layer destabilisation may occur because of external triggers, such as regional tectonics or eruptions of neighbouring volcanoes (e.g., Walter et al., 2007; De la Cruz-Reyna et al., 2010; Biggs et al., 2016). Alternatively, passive volatile release during a state of repose may cause the pressure distribution sufficiently to cause replenishment of magma from depth (Girona et al., 2015). Such

mechanisms are not restricted to dome-building volcanoes, and have been observed at basaltic arc systems that are vertically well-connected and exhibit complex feedback mechanisms for magma discharge (e.g., Stromboli; Ripepe et al., 2015).

5.4. Episodic dome-building behaviour

Dome-building volcanoes that show episodic behaviour are characterised by diminishing eruption rates with time and correlations between lava extrusion and volatile emission. Both characteristics are indicative of closed system behaviour, which likely reflects the formation and ascent of discrete magma batches. In many of these volcanoes, however, there is evidence for the interaction of different melts (Table 3), which argues against discrete melt batches. In fact, volcanoes in an episodic regime that erupt frequently (e.g., Augustine, Redoubt) erupt a wide range of compositions during any individual eruption. This suggests that small melt batches evolve independently and interact only during eruptions (e.g., Roman et al., 2006). More homogeneous magma compositions produced by volcanoes that erupt less frequently (e.g., Mont Pelée, Unzen), in contrast, suggests that magma mixing may occur prior to, as well as during, eruptive episodes (Browne et al., 2006).

A magmatic model based on the shallow chamber paradigm suggests that if magmas are generated at a constant rate at depth, then the duration a volcano remains in a state of repose will control the volume of magma components (volatiles, melt, and crystal mush) that can accumulate; this time-dependent volume may, in turn, influence the duration a volcano remains in an eruptive state. In contrast, under the

transcrustal paradigm, variations in frequency and duration of eruptive episodes could reflect patterns of destabilisation within the deeper system. Stability may be controlled by physical properties, such as the size of magmatic systems, or fundamental parameters such as the flux of magma at depth (Caricchi et al., 2014).

5.5. Large-magnitude explosive eruptions

The dynamic nature of eruptive activity at dome-building volcanoes suggests that past behaviour is likely to influence stability of the magmatic system, and future patterns of eruptive activity. For example, edifice collapse associated with large magnitude explosions is known to reduce storage pressures (Pinel & Albino, 2013) and enable the eruption of denser, more mafic magmas, which would otherwise stall at shallow depths (Pinel & Jaupart, 2000; 2005). Indeed, volcanoes in our dataset where the onset of eruptive activity involved edifice collapse may well have shown different long-term patterns of eruptive activity if the onset of eruptive activity had been effusive. Conversely, where edifice collapse occurred after a long duration in a state of repose (~millenia), persistent activity appears to last for many decades (e.g. Bezymianny, Santiaguito; Fig. 2). Removal of the edifice during these large magnitude events thus appears to destabilise the system (Pinel & Albino, 2013).

A different situation occurred at Mount St. Helens in 1980, where the initial explosive eruption was related to edifice collapse, but the prior repose interval was only slightly more than a century. In this case, persistent behaviour continued for only six years. It is noteworthy that the volcano reactivated between 2004-2008

(Fig. 2) after two intervening episodes of inferred recharge from deeper in the system (Moran, 1994; Musumeci et al., 2002). The limited persistent activity of Mount St. Helens compared to Bezymianny and Santiaguito may be simply a result of shorter inter-eruptive repose, which could limit the accumulation of eruptible magma. Alternatively, it may be related to the dacitic composition of magma at Mount St. Helens, compared to the andesitic magmas of Bezymianny and Santiaguito.

## 6. Conceptualising volcanism in time

Records of eruptive activity inform our understanding of magmatic processes and are commonly the basis for forecasts of eruptive activity. Traditionally, volcanism is conceptualised as a series of discrete eruptions (Siebert et al., 2010) that are characterised by measureable properties such as magnitude, duration, intensity and eruptive style (Mercalli, 1907; Newhall and Self, 1982; Pyle, 2000). The intervals between eruptions are usually referred to as repose periods and at these times the volcano is commonly interpreted to be in a dormant state. This ontology of volcanic activity as a point process stems from geological records that comprise a punctuated series of distinct deposits, and historical records that are biased towards occasional memorable, and generally explosive, individual events (Szakács and Cañón-Tapia, 2010).

A different perspective emerges from our analysis of long-term eruptive behaviours at fifteen well-studied dome-building volcanoes. Instead of identifying discrete eruptions, we suggest that periods of eruptive activity be classified in the context of the eruptive history. For example, at two different volcanoes, periods of dome extrusion may have similar lava volumes, rates of extrusion, and duration, but can occur in very different situations (e.g., as period of episodic activity or a phase of lava extrusion in a persistent regime). Including time as a key parameter highlights the shortcomings of viewing volcanoes as in only either an "eruptive" or "non-eruptive" state. Critically, this ontology of volcanic activity should influence interpretation of both volcanic data and inferred magmatic processes.

The evidence for different states of repose provided by our case studies suggests that lava dome-building volcanoes can be characterised by three, rather than two, states: (i) a state of dormancy without abnormal geochemical or geophysical signals (inter-eruptive); (ii) an active state in which magma is erupted; and (iii) a state of unrest where perturbations in the system at depth cause marked and measurable departures from a background (dormant) state (intra-eruptive). Historical records allow volcano classification by one, two or all three of these states. Over geological timescales, we assume all volcanoes experience periods of dormancy or intereruptive repose periods. Intra-eruptive repose periods can be more difficult to identify, and present the greatest challenges for volcanic hazard assessment.

Inter-eruptive repose occurs at volcanoes that show episodic behaviour, meaning that they conform more closely to the traditional interpretation of volcanism as a sequence of discrete eruptions. The duration of inter-eruptive repose can vary from many years (e.g., Augustine, Redoubt) to centuries (e.g., Mount Unzen), but in all cases the volcano is deemed to be in a dormant state between eruptive periods. Volcanoes classified as dormant can move into the unrest state with increases in geophysical (e.g., seismicity, and deformation) and fumarolic activity. For example, prior to 1992, Soufrière Hills Volcano had been in a dormant state for over 350 years, but had moved into a state of unrest in 1896-97, 1933-37 and 1966-67, as evidenced by elevated fumarolic activity and intermittent seismic crises (Shepherd et al., 1971; Odbert et al., 2014b). Similar seismic crises were also observed throughout the 20th century at Mt Unzen prior to eruption onset in 1991 (Japan Meteorological Agency, 1996).

Intra-eruptive repose is observed at volcanoes in a persistent regime where intervals between pulses of eruptive activity can last for months to years or even decades, especially following major explosive events (e.g., Bezymianny, Colima, Lascar, Santiaguito). At these volcanoes, however, periods of repose are characterised by sustained degassing, intermittent seismicity and ash venting, all of which indicate magmatic unrest that is not consistent with dormancy. Importantly, unrest under these conditions does not imply imminent eruptive activity, as observed in the example of Kudryavy where a persistent state of high temperature

fumarolic degassing and phreatic activity is inferred since its last magmatic eruption in 1883 (Fischer et al., 1998; Korzhinsky et al., 2002).

By characterising exchangeable traits of volcanic behaviour, we demonstrate that the case histories in this review challenge the depiction of volcanism as a point process in time, and raise questions about what it means to say that a volcano is dormant and how to view periods of non-eruptive volcanic unrest. Importantly, several of our case study volcanoes show unrest signals that are greatly elevated after eruptive activity, in comparison to unrest signals when a volcano is in a period of longer dormancy (e.g., Merapi, Lascar, Bezymianny). For this reason, we suggest that the state of unrest be used to classify volcanic activity, with the caveat that it is important to recognise when the distinction between unrest and dormancy is determined by a change in detection thresholds and not by true changes in the state of a magmatic system.

The conceptualisation of eruptions as discrete events has been, and still is, fundamental to volcano classification, volcano databases, data selection in probabilistic forecasts and the interpretation of magmatic processes. The GVP database (Siebert et al., 2010) is the only comprehensive global compilation of active volcanoes, and is widely used to characterise volcanism, inform interpretations of volcanic processes and provide evidence for eruptive forecasts. The catalogue is predicated, however, on viewing volcanism as an alternation of two different events, repose period and eruption. The GVP further defines repose as any

cessation in eruptive activity that exceeds 3 months. This definition works well for some of our case studies (e.g., Augustine, Redoubt), but is problematic for volcanoes showing prolonged intermittent activity (e.g., Bezymianny, Mount St. Helens, Merapi, Soufrière Hills Volcano). More critically, the GVP database structure does not record information that is useful for both characterising and interpreting states of eruption and unrest.

# 7. Information exchangeability in forecasting volcanic activity

In recent decades probabilistic methods have become established as the principal approach to forecasting volcanic activity. Importantly, they can capture both aleatory and epistemic uncertainties and include multiple strands of evidence and different kinds of data (e.g., Newhall and Hoblitt, 2002; Aspinall et al., 2003; Marzocchi et al., 2004; Sparks and Aspinall, 2004; Neri et al., 2008; Sobradelo et al., 2013; Aspinall and Woo, 2014; Hincks et al., 2014; Sobradelo and Martí, 2015). Probabilistic approaches, however, have highlighted specific challenges associated with eruptive forecasts at dome-building volcanoes. The most acute problem relates to a lack of data, especially at volcanoes with infrequent eruptive activity in episodic regimes. The issue of sparse data, however, can also manifest at volcanoes in a persistent regime, when forecasting a long period of dormancy. Consequently, an important question in volcanology is whether observations from a number of well-studied volcanoes can be used to reduce uncertainty associated with a lack of data at an individual volcano. This is especially pertinent with the development of global

1128 databases (e.g., Smithsonian GVP; La MEVE; WovoDAT) and global approaches to 1129 data collection (e.g., Biggs et al., 2014; Carn et al., 2016). 1130 1131 Importantly, the principle of using observations from multiple volcanoes requires 1132 an assumption of information or data exchangeability (e.g., Bebbington, 2014; 1133 Sheldrake, 2014). From a Bayesian perspective, exchangeability requires a 1134 (subjective) level of similarity, but importantly, does not require the behaviours of 1135 the objects to be identical (Bernado, 1996; Gelman et al., 2013). Hence, similar 1136 behaviours and traits based on phenomenological observations identified in this 1137 review could be a basis for assumptions of exchangeability. 1138 1139 7.1. Approaches to assuming exchangeability 1140 One approach to the problem of limited data is through expert judgement (Aspinall 1141 and Cooke, 2013), where experienced scientists assess key parameters and 1142 likelihoods of future events based upon their own knowledge, experience and 1143 judgements. In principle, the experts should also estimate the uncertainty of their 1144 likelihood assessment (Aspinall, 2010). Issues of exchangeable data arise when 1145 comparisons with other volcanoes enter into these discussions, at least informally. 1146 In many volcano emergencies, for example, such assessments are ad hoc and 1147 executed largely through unstructured discussion within a volcano observatory 1148 team. These efforts can be improved by formalised methods for pooling expert 1149 judgements, as illustrated by hazard assessments for Soufrière Hills Volcano (Wadge 1150 and Aspinall, 2014). Importantly, the experience of an expert in previous volcanic

crises will likely influence their views. This illustrates a major disadvantage in the informal approach, where the basis for assessment may be anecdotal and biased towards previously witnessed discrete events. Moreover, even the most experienced volcanologist is unlikely to have witnessed more than a handful of eruptive events, so these comparisons warrant a more rigorous approach to identifying appropriate analogue volcanoes and to what extent comparisons are justified.

Broad classifications for volcano 'type' based on characteristics such as morphology (Rittmann, 1962; Siebert et al., 2010) or eruptive style (e.g., Hawaiian, Strombolian, Peléean, Vulcanian and Plinian; Bullard, 1962) provide a natural framework for assumptions of exchangeability. However, as the analysis in this review has outlined, the historical records of dome-building volcanoes are only partially exchangeable. Thus, whilst exchangeability may be assumed based on volcano 'type' (e.g., lava-dome building), the limitations and sources of aleatory uncertainty of probabilistic forecasts that arise from this assumption must be addressed by identifying both the underlying conceptual model and the common process that together form the basis for exchangeability. It is equally important to recognise key differences when applying exchangeability. This is evident in a cladistics analysis of Japanese arc volcanoes (Hone et al., 2007) that identified three broad volcano types grouped by composition, eruptive products and morphological characteristics. Differences are also identified in a study of magnitude-frequency relations that treats separately closed- and open-vent stratovolcanoes (Whelley et al., 2015).

7.2. Volcanic unrest

1174

1175

1176

1177

1178

1179

1180

1181

1182

1183

1184

1185

1186

1187

1188

1189

1190

1191

1192

1193

1194

1195

1196

The concept of exchangeability can be used to interpret volcanic unrest, which is an almost a ubiquitous precursor to volcanic activity. Signs of unrest are typically monitored using geodetic, geophysical and geochemical surveys (e.g., Swanson et al., 1983; Sparks, 2003; Sandri et al., 2004; Jaquet et al., 2006; Chouet and Matoza, 2013). Critically, these monitoring data are used to infer magmatic processes (e.g., Voight, 1988; Kilburn, 2003; Smith et al., 2007; Lavallée et al., 2008), an approach that requires implicit, if not explicit, comparisons with unrest from previous activity. The simplest approach to comparing volcanic unrest among volcanoes is to consider all signals of unrest as weakly exchangeable, with variations in the duration, pattern and occurrence the result of aleatory uncertainty, reflecting the natural variability of volcanic systems. A stronger assumption of exchangeability compares signs of unrest between volcanoes of a specific type (e.g., Phillipson et al., 2013), with the underlying assumption that different types of volcanoes should behave in similar ways. Our work shows, however, that even particular volcano 'types' can vary greatly in behaviour. In particular, we have shown that intra-repose unrest of a volcano in a persistent regime may reflect a very different state of activity than inter-repose unrest in the episodic regime, which may herald the onset of explosive activity. In this way, our categorization of eruptive activity at dome-building volcanoes as episodic (closed-system) or persistent (open-system) could help to further refine classifications of unrest, particularly with regard to the problem of distinguishing between non-eruptive unrest and unrest related to reawakening of a

volcano in repose (e.g., Phillipson et al., 2013). Furthermore, by attempting to understand differences in episodic and persistent behaviour in terms of magmatic processes, this provides an opportunity to interpret patterns of volcanic unrest in terms of these magmatic processes, rather than purely the outcome of eruptive activity (e.g., Hincks et al., 2014).

### 8. Conclusions

We have shown that dome-building volcanoes show two fundamentally different patterns of eruptive behaviours that we term episodic and persistent. Episodic behaviour is characterised by discrete episodes comprising an explosive onset followed by effusion and dome formation. In this regime, explosively erupted magma may have more evolved compositions than later-erupted lava. Excess gas emissions may be observed during explosive activity, but SO<sub>2</sub> fluxes are correlated with the eruption of lava and diminish to negligible levels following the end of each eruptive episode. Persistent behaviour, in contrast, is characterised by frequent (~yearly) phases of eruptive activity and sustained gas fluxes during periods of intra-eruptive repose. Erupted material is often compositionally homogeneous, except during explosive (paroxysmal) eruptions, which often involve deep, more primitive, magma compositions. Alternatively, at volcanoes that have not erupted for a long time (~millenia), large explosive Plinian eruptions can be followed by persistent behaviour where lava compositions become less evolved with time.

We explain the variety of episodic and persistent behaviour through the lens of vertically extensive magmatic systems, where the extent of connectivity within the system dictates episodic or persistent behaviour (e.g., Christopher et al., 2015). Importantly, open-system behaviour involves transient, dynamically triggered magma transfer from depth but continuous gas transfer through the system. Episodic behaviour, in contrast, records eruption and gas loss from a magma batch that is quickly isolated from deeper (mid-crustal) reservoir. An interesting question relates to the importance of volatiles and volatile-rich melts in determining the stability of a magmatic system, particularly transitions between episodic and persistent regimes, and eruption triggering in episodic regimes (e.g., Borisova et al., 2014; Christopher at al., 2015; Girona et al., 2015).

From a hazard forecasting perspective, our 15 case studies show that dome-building volcanic activity cannot be characterised by a point process. This observation highlights a key ontological issue for volcanology. Discrete eruptive events can appear similar in nature in both an episodic and persistent regime, but are associated with different states of repose and long-term behaviour. Therefore, when analysing volcanic data, and interpreting magmatic processes, it is important to characterise eruptive activity in the context of the longer-term behaviour of a volcanic system. We have shown that gas data, in particular, may help to discriminate between inter- and intra-eruptive repose. Also important are patterns

of seismicity, which provide information on the depth and volume of magma storage (e.g., White and McCausland, 2016).

Also important for hazard forecasting is developing a method to determine how monitoring data from well-observed volcanoes can be used to inform interpretations of monitoring data from periods of unrest at less-studied volcanoes. Such an approach is feasible, but requires an understanding of the extent to which the monitoring data can be considered exchangeable. We suggest that exchangeability can be formalised by assessing temporal patterns in volcanic phenomena (especially relative patterns of eruption, degassing and repose), even if the datasets have different spatial and temporal data. From a theoretical standpoint, linking assumptions of exchangeability (e.g., episodic vs. persistent) to conceptual models of volcanic systems (e.g., closed vs. open) provides a mechanism to interpret monitoring data using a framework of magmatic processes.

Importantly, the approach employed in this review cannot be used to identify unique magmatic processes at individual volcanoes, and in that sense cannot replace 'in-depth' studies of individual volcanic systems. However, it provides a conceptual framework for interpreting common processes at dome-building volcanoes. From a broader perspective, our work demonstrates the value of constructing a hierarchical framework for volcanic activity based on exchangeable behaviours. We suggest that this approach could be extended to volcanoes with other types of characteristic activity, and thus provides a holistic approach to analysing global volcanic records.

1	2	1	г
_	L	n	Э

1266	<u>Acknowledgements</u>
1267 1268 1269 1270	Many thanks to Prof. Jonty Rougier in the School of Mathematics, University of Bristol, who provided advice on the definition and application of exchangeability, both in a general context and more specifically at volcanoes.
1271 1272 1272 1273 1274	We also thank two anonymous reviewers whose revisions and suggestions helped us more clearly explain the methodology that has been used, and clarify specific aspects of the discussion.
1274 1275 1276 1277 1278 1279 1280 1281	TES and RSJS were supported by a European Research Grant, Voldies. WPA was supported in part by the Natural Environment Research Council through the Consortium on Risk in the Environment: Diagnostics, Integration, Benchmarking, Learning and Elicitation (CREDIBLE; NE/J017450/1). KVC was supported by the AXA Research Fund and a Royal Society Wolfson Merit Award.
1282	References:
1283	
1284 1285 1286	Almeev, R. R., Holtz, F., Ariskin, A. A., Kimura, J-I., 2013. Storage conditions of Bezymianny Volcano parental magmas: results of phase equilibria experiments at 100 and 700 MPa. Contributions to Mineralogy and Petrology 166, 1389-1414.
1287 1288 1289	Anderson, S., Fink, J., 1990. The Development and Distribution of Surface Textures at the Mount St. Helens Dome. In: Fink, J. H. (Ed.), Lava Flows and Domes. Vol. 2 of IAVCEI Proceedings in Volcanology. Springer Berlin Heidelberg, pp. 25-46.
1290 1291 1292 1293	Andreastuti, S., Alloway, B., Smith, I., 2000. A detailed tephrostratigraphic framework at Merapi Volcano, Central Java, Indonesia: implications for eruption predictions and hazard assessment. Journal of Volcanology and Geothermal Research 100, 51-67.
1294 1295 1296	Andres, R., Rose, W., Stoiber, R., Williams, S., Matías, O., Morales, R., 1993. A summary of sulfur dioxide emission rate measurements from Guatemalan volcanoes. Bulletin of Volcanology 55, 379-388.
1297 1298 1299	Andres, R., Rose, W., Kyle, P., DeSilva, S., Francis, P., Gardeweg, M., Roa, H. M., 1991. Excessive sulfur dioxide emissions from Chilean volcanoes. Journal of Volcanology and Geothermal Research 46, 323-329.
1300 1301	Annen, C., Blundy, J. D., Sparks, R. S. J., 2006. The Genesis of Intermediate and Silicic Magmas in Deep Crustal Hot Zones. Journal of Petrology 47, 505-539.
1302 1303	Arellano, S., Hall, M., Samaniego, P., Le Pennec, J-L., Ruiz, A., Molina, I., Yepes, H., 2008. Degassing patterns of Tungurahua volcano (Ecuador) during the 1999-2006

- eruptive period, inferred from remote spectroscopic measurements of SO<sub>2</sub>
- emissions. Journal of Volcanology and Geothermal Research 176, 151-162.
- 1306 Asch, G., Wylegalla, K., Hellweg, M., Seidl, D., Rademacher, H., 1996. Observations of
- rapid-fire event tremor at Lascar volcano, Chile. Annals of Geophysics 39.
- 1308 Aspinall, W., 2010. A route to more tractable expert advice. Nature 463, 294-295.
- Aspinall, W., Woo, G., 2014. Santorini unrest 2011-2012: an immediate Bayesian
- belief network analysis of eruption scenario probabilities for urgent decision
- support under uncertainty. Journal of Applied Volcanology 3.
- Aspinall, W. P., Cooke, R. M., 2013. Expert elicitation and judgement. In: Risk and
- 1313 Uncertainty Assessment for Natural Hazards. Cambridge University Press, Ch. 4, pp.
- 1314 64-99.
- Aspinall, W., Woo, G., Voight, B., Baxter, P., 2003. Evidence-based volcanology:
- application to eruption crises. Journal of Volcanology and Geothermal Research 128,
- 1317 273-285.
- 1318 Athanasopoulos, P., 1997. The origin and ascent history of the 1996 dacitic dome,
- 1319 Volcán Popocatépetl, Mexico. B.Sc. thesis, University of Manitoba, Winnipeg.
- Atlas, Z. D., Dixon, J. E., Sen, G., Finny, M., Martin-Del Pozzo, A. L., 2006. Melt
- inclusions from Volcán Popocatépetl and Volcán de Colima, Mexico: Melt evolution
- due to vapor-saturated crystallization during ascent. Journal of Volcanology and
- 1323 Geothermal Research 153, 221-240.
- Auker, M., Sparks, R. S., Siebert, L., Crosweller, H. S., Ewert, J., 2013. A statistical
- analysis of the global historical volcanic fatalities record. Journal of Applied
- 1326 Volcanology 2.
- Barclay, J., Herd, R. A., Edwards, B. R., Christopher, T., Kiddle, E. J., Plail, M., Donovan,
- 1328 A., 2010. Caught in the act: Implications for the increasing abundance of mafic
- enclaves during the recent eruptive episodes of the Soufrière Hills Volcano,
- 1330 Montserrat. Geophysical Research Letters 37.
- Barclay, J., Rutherford, M. J., Carroll, M. R., Murphy, M. D., Devine, J. D., Gardner, J.,
- Sparks, R. S. J., 1998. Experimental phase equilibria constraints on pre-eruptive
- 1333 storage conditions of the Soufrière Hills magma. Geophysical Research Letters 25,
- 1334 3437-3440.
- Barker, S. E., Malone, S. D., 1991. Magmatic system geometry at Mount St. Helens
- modeled from the stress field associated with posteruptive earthquakes. Journal of
- 1337 Geophysical Research: Solid Earth 96, 11883-11894.
- 1338 Barmin, A., Melnik, O., Sparks, R., 2002. Periodic behavior in lava dome eruptions.
- 1339 Earth and Planetary Science Letters 199, 173-184.
- 1340 Beauducel, F., Cornet, F. H., 1999. Collection and three-dimensional modeling of GPS
- and tilt data at Merapi volcano, Java. Journal of Geophysical Research: Solid Earth
- 1342 104, 725-736.

- Bebbington, M., 2014. Long-term forecasting of volcanic explosivity. Geophysical
- 1344 Journal International 197, 1500-1515.
- 1345 Belousov, A., 1996. Deposits of the 30 March 1956 directed blast at Bezymianny
- volcano, Kamchatka, Russia. Bulletin of Volcanology 57, 649-662.
- Belousov, A. B., 1995. The Shiveluch volcanic eruption of 12 November 1964-
- explosive eruption provoked by failure of the edifice. Journal of Volcanology and
- 1349 Geothermal Research 66, 357-365.
- Belousov, A., Voight, B., Belousova, M., 2007. Directed blasts and blast-generated
- pyroclastic density currents: a comparison of the Bezymianny 1956, Mount St
- Helens 1980, and Soufrière Hills, Montserrat 1997 eruptions and deposits. Bulletin
- 1353 of Volcanology 69, 701-740.
- Belousov, A., Voight, B., Belousova, M., Petukhin, A., 2002. Pyroclastic surges and
- flows from the 8-10 May 1997 explosive eruption of Bezymianny volcano,
- 1356 Kamchatka, Russia. Bulletin of Volcanology 64, 455-471.
- 1357 Bernardo, J. M. (1996). The concept of exchangeability and its applications. Far East
- 1358 Journal of Mathematical Sciences 4, 111-121.
- 1359 Best, N., Ashby, D., Dunstan, F., Foreman, D., McIntosh, N., 2013. A Bayesian approach
- to complex clinical diagnoses: a case-study in child abuse. Journal of the Royal
- 1361 Statistical Society: Series A (Statistics in Society) 176, 53-96.
- Biggs, J., Robertson, E., Cashman, K., 2016, The lateral extent of volcanic interactions
- during unrest and eruption. Nature Geoscience 9, 308-311.
- Biggs, J., Ebmeier, S. K., Aspinall, W. P., Lu, Z., Pritchard, M. E., Sparks, R. S. J., Mather,
- 1365 T. A., 2014. Global link between deformation and volcanic eruption quantified by
- 1366 satellite imagery. Nature Communications 5.
- 1367 Blundy, J., Cashman, K., Rust, A., Witham, F., 2010. A case for CO<sub>2</sub>-rich arc magmas.
- 1368 Earth and Planetary Science Letters 290, 289-301.
- 1369 Blundy, J., Cashman, K. V., Berlo, K., 2008. Evolving Magma Storage Conditions
- 1370 Beneath Mount St. Helens Inferred from Chemical Variations in Melt Inclusions from
- the 1980-1986 and Current (2004-2006) Eruptions. In: Sherrod, D. R., Scott, W. E.,
- 1372 Stauffer, P. H. (Eds.), A Volcano Rekindled: The Renewed Eruption of Mount St.
- Helens, 2004-2006. U.S. Geological Survey Professional Paper 1750, Ch. 33, pp. 755-
- 1374 790.
- 1375 Blundy, J., Cashman, K., 2001. Ascent-driven crystallisation of dacite magmas at
- Mount St Helens, 1980-1986. Contributions to Mineralogy and Petrology 140, 631-
- 1377 650.
- Bogoyavlenskaya, G., Braitseva, O., Melekestsev, I., Kiriyanov, V., Miller, C. D., 1985.
- 1379 Catastrophic eruptions of the directed-blast type at Mount St. Helens, Bezymianny
- and Shiveluch volcanoes. Journal of Geodynamics 3, 189-218.
- Borgia, A., Aubert, M., Merle, O., van Wyk de Vries, B., 2010. What is a volcano?
- 1382 Geological Society of America Special Papers 470, 1-9.

- Borisova, AY., Toutain, J-P, Dubessy, J., Pallister, J., Zwick, A., Salvi, S., 2014. H<sub>2</sub>O-CO<sub>2</sub>-
- 1384 S fluid triggering the 1991 Mount Pinatubo climactic eruption (Philippines). Bulletin
- of Volcanology 76.
- Bullard, F. M., 1962. Volcanoes in History, in Theory, in Eruption. Austin, University
- 1387 of Texas Press.
- 1388 Brennan, C., 2007. The far side of the sky. Dankat Publishing.
- Browne, B. L., Eichelberger, J. C., Patino, L. C., Vogel, T. A., Dehn, J., Uto, K., Hoshizumi,
- 1390 H., 2006. Generation of Porphyritic and Equigranular Mafic Enclaves During Magma
- Recharge Events at Unzen Volcano, Japan. Journal of Petrology 47, 301-328.
- Budi-Santoso, A., Lesage, P., Dwiyono, S., Sumarti, S., Subandriyo, Surono, Jousset, P.,
- 1393 Metaxian, J-P., 2013. Analysis of the seismic activity associated with the 2010
- eruption of Merapi Volcano, Java. Journal of Volcanology and Geothermal Research
- 1395 261, 153-170.
- Bull, K. F., Buurman, H., 2013. An overview of the 2009 eruption of Redoubt Volcano,
- 1397 Alaska. Journal of Volcanology and Geothermal Research 259, 2-15.
- 1398 Cabral-Cano, E., Correa-Mora, F., Meertens, C., 2008. Deformation of Popocatépetl
- volcano using GPS: Regional geodynamic context and constraints on its magma
- chamber. Journal of Volcanology and Geothermal Research 170, 24-34.
- 1401 Calder, E. S., Lavallée, Y., Kendrick, J. E., Bernstein, M., 2015. Chapter 18-Lava Dome
- Eruptions . In: Sigurdsson, H. et al., (Eds.), The Encyclopedia of Volcanoes, 2nd
- 1403 Edition. Academic Press, pp. 343-362.
- 1404 Cañón-Tapia, E., Walker, G. P. L., 2004. Global aspects of volcanism: the perspectives
- of "plate tectonics" and "volcanic systems". Earth-Science Reviews 66, 163-182.
- 1406 Caricchi, L., Annen, C., Blundy, J., Simpson, G., Pinel, V., 2014. Frequency and
- magnitude of volcanic eruptions controlled by magma injection and buoyancy.
- 1408 Nature Geoscience 7, 126-130.
- 1409 Carn, S. A., Clarisse, L., Prata, A. J., 2016. Multi-decadal satellite measurements of
- 1410 global volcanic degassing. Journal of Volcanology and Geothermal Research 311, 99-
- 1411 134.
- 1412 Carn, S. A., Krotkov, N. A., Yang, K., Krueger, A. J., 2013. Measuring global volcanic
- degassing with the Ozone Monitoring Instrument (OMI). Geological Society, London,
- 1414 Special Publications 380.
- 1415 Carn, S. A., Prata, F. J., 2010. Satellite-based constraints on explosive SO<sub>2</sub> release
- 1416 from Soufrière Hills Volcano, Montserrat. Geophysical Research Letters 37 (19).
- 1417 Casadevall, T., Doukas, M., Neal, C., McGimsey, R., Gardner, C., 1994. Emission rates of
- sulfur dioxide and carbon dioxide from Redoubt Volcano, Alaska, during the 1989 -
- 1419 1990 eruptions. Journal of Volcanology and Geothermal Research 62, 519-530.
- 1420 Casadevall, T. J., Rose, W. I., Fuller, W. H., Hunt, W. H., Hart, M. A., Moyers, J. L.,
- 1421 Woods, D. C., Chuan, R. L., Friend, J. P., 1984. Sulfur dioxide and particles in quiescent

- volcanic plumes from Poás, Arenal, and Colima Volcanos, Costa Rica and Mexico.
- 1423 Journal of Geophysical Research: Atmospheres 89, 9633-9641.
- 1424 Casertano, L., 1963. Catalogue of the active volcanoes of the world; Part XV, Chilean
- 1425 continent. IAVCEI 55pp.
- 1426 Cashman, K., Biggs, J., 2014. Common processes at unique volcanoes a
- volcanological conundrum. Frontiers in Earth Science 2.
- 1428 Cashman, K. V., Giordano, G., 2014. Calderas and magma reservoirs. Journal of
- 1429 Volcanology and Geothermal Research 288, 28-45.
- 1430 Cashman, K., Blundy, J., 2013. Petrological cannibalism: the chemical and textural
- 1431 consequences of incremental magma body growth. Contributions to Mineralogy and
- 1432 Petrology 166, 703-729.
- 1433 Cashman, K. V., Sparks, R. S. J., 2013. How volcanoes work: A 25 year perspective.
- 1434 Geological Society of America Bulletin.
- 1435 Cashman, K. V., Thornber, C. R., Pallister, J. S., 2008. From Dome to Dust: Shallow
- 1436 Crystallization and Fragmentation of Conduit Magma During the 2004-2006 Dome
- Extrusion of Mount St. Helens, Washington. In: Sherrod, D. R., Scott, W. E., Stauffer, P.
- 1438 H. (Eds.), A Volcano Rekindled: The Renewed Eruption of Mount St. Helens, 2004-
- 1439 2006. U.S. Geological Survey Professional Paper 1750, Ch. 19, pp. 387-414.
- 1440 Cashman, K., McConnell, S., 2005. Multiple levels of magma storage during the 1980
- summer eruptions of Mount St. Helens, WA. Bulletin of Volcanology 68, 57-75.
- 1442 Cashman, K. V., 1992. Groundmass crystallization of Mount St. Helens dacite, 1980-
- 1443 1986: a tool for interpreting shallow magmatic processes. Contributions to
- 1444 Mineralogy and Petrology 109, 431-449.
- 1445 Cervelli, P. F., Fournier, T. J., Freymueller, J. T., Power, J. A., Lisowski, M., Pauk, B. A.,
- 1446 2010. Geodetic Constraints on Magma Movement and Withdrawl During the 2006
- Eruption of Augustine Volcano. In: Power, J. A., Coombs, M. L., Freymueller, J. T.
- 1448 (Eds.), The 2006 Eruption of Augustine Volcano, Alaska. U.S. Geological Survey
- 1449 Professional Paper 1769, Ch. 17, pp. 427-452.
- 1450 Chaussard, E., Amelung, F., Aoki, Y., 2013. Characterization of open and closed
- volcanic systems in Indonesia and Mexico using InSAR time series. Journal of
- 1452 Geophysical Research: Solid Earth 118, 3957-3969.
- 1453 Chouet, B. A., 1996. Long-period volcano seismicity: its source and use in eruption
- 1454 forecasting. Nature 380, 309-316.
- 1455 Chouet, B. A., Matoza, R. S., 2013. A multi-decadal view of seismic methods for
- detecting precursors of magma movement and eruption. Journal of Volcanology and
- 1457 Geothermal Research 252, 108-175.
- 1458 Christopher, T., Blundy, J., Cashman, K., Cole, P., Edmonds, M., Smith, P., R.S.J, S.,
- 1459 Stinton, A., 2015. Crustal-scale degassing due to magma system destabilisation and
- magma-gas decoupling at Soufrière Hills Volcano, Montserrat. Geochemistry,
- 1461 Geophysics, Geosystems 16, 2797-2811.

- 1462 Christopher, T. E., Humphreys, M. C. S., Barclay, J., Genareau, K., De Angelis, S. M. H.,
- 1463 Plail, M., Donovan, A., 2014. Petrological and geochemical variation during the
- Soufrière Hills eruption, 1995 to 2010. Geological Society, London, Memoirs 39, 317-
- 1465 342.
- 1466 Christopher, T., Edmonds, M., Humphreys, M., Herd, R., 2010. Volcanic gas emissions
- from Soufrière Hills Volcano, Montserrat 1995-2009, with implications for mafic
- magma supply and degassing. Geophysical Research Letters 37.
- 1469 Claiborne, L. L., Miller, C. F., Flanagan, D. M., Clynne, M. A., Wooden, J. L., 2010. Zircon
- 1470 reveals protracted magma storage and recycling beneath Mount St. Helens. Geology
- 1471 38, 1011- 1014.
- 1472 Cole, P. D., Smith, P., Komorowski, J-C., Alfano, F., Bonadonna, C., Stinton, A.,
- 1473 Christopher, T., Odbert, H. M., Loughlin, S., 2014. Ash venting occurring both prior to
- and during lava extrusion at Soufrière Hills Volcano, Montserrat, from 2005 to 2010.
- 1475 Geological Society, London, Memoirs 39, 71-92.
- 1476 Coles, S. G., Sparks, R. S. J., 2006. Extreme value methods for modelling historical
- series of large volcanic magnitudes. In: Mader, H. M., Coles, S. G., Connor, C. B.,
- 1478 Connor, L. J. (Eds.), Statistics in Volcanology. Vol. 1 of Special Publications of IAVCEI.
- 1479 Geological Society, London, pp. 47-56.
- 1480 Connolly, J., Podladchikov, Y., 2013. A Hydromechanical Model for Lower Crustal
- 1481 Fluid Flow. In: Metasomatism and the Chemical Transformation of Rock. Lecture
- Notes in Earth System Sciences. Springer Berlin Heidelberg, pp. 599-658.
- 1483 Coombs, M. L., Sisson, T. W., Bleick, H. A., Henton, S. M., Nye, C. J., Payne, A. L.,
- 1484 Cameron, C. E., Larsen, J. F., Wallace, K. L., Bull, K. F., 2013. Andesites of the 2009
- eruption of Redoubt Volcano, Alaska. Journal of Volcanology and Geothermal
- 1486 Research 259, 349-372.
- 1487 Coombs, M. L., Bull, K. F., Vallance, J. W., Schneider, D. J., Thoms, E. E., Wessels, R. L.,
- 1488 McGimsey, R. G., 2010. Timing, Distribution, and Volume of Proximal Products of the
- 1489 2006 Eruption of Augustine Volcano. In: Power, J. A., Coombs, M. L., Freymueller, J. T.
- 1490 (Eds.), The 2006 Eruption of Augustine Volcano, Alaska. U.S. Geological Survey
- 1491 Professional Paper 1769, Ch. 8, pp. 145-186.
- 1492 Cooper, K. M., Reid, M. R., 2008. Uranium-series Crystal Ages. Reviews in Mineralogy
- 1493 and Geochemistry 69, 479-544.
- 1494 Costa, F., Andreastuti, S., de Maisonneuve, C. B., Pallister, J. S., 2013. Petrological
- insights into the storage conditions and magmatic processes that yielded the
- centennial 2010 Merapi explosive eruption. Journal of Volcanology and Geothermal
- 1497 Research 261, 209-235.
- 1498 Couch, S., Sparks, R., Carroll, M., 2001. Mineral disequilibrium in layas explained by
- 1499 convective self-mixing in open magma chambers. Nature 411, 1037-1039.
- 1500 Crummy, J. M., Savov, I. P., Navarro-Ochoa, C., Morgan, D. J., Wilson, M., 2014. High-K
- 1501 Mafic Plinian Eruptions of Volcán de Colima, Mexico. Journal of Petrology 55, 2155-
- 1502 2192.

- De la Cruz-Reyna, S., Tárraga, M., Ortiz, R., Martínez-Bringas, A., 2010. Tectonic
- 1504 earthquakes triggering volcanic seismicity and eruptions. Case studies at
- 1505 Tungurahua and Popocatépetl volcanoes. Journal of Volcanology and Geothermal
- 1506 Research 193, 37-48.
- Delgado-Granados, H., González, L. C., Sánchez, N. P., 2001. Sulfur dioxide emissions
- 1508 from Popocatépetl volcano (Mexico): case study of a high-emission rate, passively
- degassing erupting volcano. Journal of Volcanology and Geothermal Research 108,
- 1510 107-120.
- Deligne, N. I., Coles, S. G., Sparks, R. S. J., 2010. Recurrence rates of large explosive
- volcanic eruptions. Journal of Geophysical Research: Solid Earth 115.
- Deruelle, B., 1985. Le Volcan Lascar: Geologie et Petrologie. IV Congreso Geologico
- 1514 Chileno, Agosto 1985.
- DeShon, H. R., Thurber, C. H., Rowe, C., 2007. High-precision earthquake location and
- threedimensional P wave velocity determination at Redoubt Volcano, Alaska.
- 1517 Journal of Geophysical Research: Solid Earth 112.
- 1518 Diefenbach, A. K., Bull, K. F., Wessels, R. L., McGimsey, R. G., 2013. Photogrammetric
- monitoring of lava dome growth during the 2009 eruption of Redoubt Volcano.
- 1520 Journal of Volcanology and Geothermal Research 259, 308-316.
- Dirksen, O., Humphreys, M., Pletchov, P., Melnik, O., Demyanchuk, Y., Sparks, R.,
- Mahony, S., 2006. The 2001-2004 dome-forming eruption of Shiveluch volcano,
- 1523 Kamchatka: Observation, petrological investigation and numerical modelling.
- 1524 Journal of Volcanology and Geothermal Research 155, 201-226.
- Divoux, T., Bertin, E., Vidal, V., Géminar, J.C., 2009. Intermittent outgassing through a
- non-Newtonian fluid. Physical Review E 79.
- Dosseto, A., Turner, S. P., Sandiford, M., Davidson, J., 2008. Uranium-series isotope
- and thermal constraints on the rate and depth of silicic magma genesis. Geological
- 1529 Society, London, Special Publications 304, 169-181.
- Doukas, M., 1995. A compilation of sulfur dioxide and carbon dioxide emission-rate
- data from Cook Inlet volcanoes (Redoubt, Spurr, Iliamna, and Augustine), Alaska
- during the period from 1990 to 1994. Tech. rep., U.S. Geological Survey Open-File
- 1533 Report OF 95-0055, 15 pp.
- 1534 Ebmeier, S., Biggs, J., Mather, T., Elliott, J., Wadge, G., Amelung, F., 2012. Measuring
- 1535 large topographic change with InSAR: Lava thicknesses, extrusion rate and
- 1536 subsidence rate at Santiaguito volcano, Guatemala. Earth and Planetary Science
- 1537 Letters 335-336, 216-225.
- Edmonds, M., Humphreys, M. C. S., Hauri, E. H., Herd, R. A., Wadge, G., Rawson, H.,
- Ledden, R., Plail, M., Barclay, J., Aiuppa, A., Christopher, T. E., Giudice, G., Guida, R.,
- 1540 2014. Chapter 16: Pre-eruptive vapour and its role in controlling eruption style and
- longevity at Soufrière Hills Volcano. Geological Society, London, Memoirs 39, 291-
- 1542 315.

- Edmonds, M., Aiuppa, A., Humphreys, M., Moretti, R., Giudice, G., Martin, R. S., Herd,
- 1544 R. A., Christopher, T., 2010. Excess volatiles supplied by mingling of mafic magma at
- an andesite arc volcano. Geochemistry, Geophysics, Geosystems 11.
- Edmonds, M., Herd, R., Galle, B., Oppenheimer, C., 2003. Automated, high time-
- 1547 resolution measurements of SO<sub>2</sub> flux at Soufrière Hills Volcano, Montserrat. Bulletin
- 1548 of Volcanology 65, 578-586.
- 1549 Elsworth, D., Mattioli, G., Taron, J., Voight, B., Herd, R., 2008. Implications of Magma
- 1550 Transfer Between Multiple Reservoirs on Eruption Cycling. Science 322, 246-248.
- Engberg, E., 2009. SO<sub>2</sub> Emissions at Volcan de Colima, 2003-2007. Master's Thesis,
- 1552 Michigan Technological University.
- 1553 Fichaut, M., Marcelot, G., Clocchiatti, R., 1989a. Magmatology of Mt. Pelée
- 1554 (Martinique, F.W.I.). II: petrology of gabbroic and dioritic cumulates. Journal of
- 1555 Volcanology and Geothermal Research 38, 171-187.
- 1556 Fichaut, M., Maury, R., Traineau, H., Westercamp, D., Joron, J., Gourgaud, A., Coulon,
- 1557 C., 1989b. Magmatology of Mt. Pelée (Martinique, F.W.I.). III: Fractional
- 1558 crystallization versus magma mixing. Journal of Volcanology and Geothermal
- 1559 Research 38, 189-213.
- 1560 Fischer, T. P., Giggenbach, W. F., Sano, Y., Williams, S. N., 1998. Fluxes and sources of
- volatiles discharged from Kudryavy, a subduction zone volcano, Kurile Islands. Earth
- and Planetary Science Letters 160, 81-96.
- Galle, B., Oppenheimer, C., Geyer, A., McGonigle, A. J., Edmonds, M., Horrocks, L.,
- 1564 2003. A miniaturised ultraviolet spectrometer for remote sensing of SO<sub>2</sub> fluxes: a
- new tool for volcano surveillance. Journal of Volcanology and Geothermal Research
- 1566 119, 241-254.
- 1567 Gardeweg, M. C., Medina, E., 1994. La erupcion subpliniana del 19-20 de Abril de
- 1568 1993 del Volcan Lascar, N de Chile. Actas 7<sup>th</sup> Congreso Geologico Chileno, Santiago,
- 1569 1:299-304.
- 1570 Gelman, A., Carlin, J. B., Stern, H. S., Rubin, D. B., 2004. Bayesian Data Analysis. 2nd
- 1571 Edition. Chapman & Hall/CRC, Boca Raton.
- 1572 Gerlach, T. M., McGee, K. A., Doukas, M. P., 2008. Use of Digital Aerophotogrammetry
- to Determine Rates of Lava Dome Growth, Mount St. Helens, Washington, 2004-
- 1574 2005. In: Sherrod, D. R., Scott, W. E., Stauffer, P. H. (Eds.), A Volcano Rekindled: The
- 1575 Renewed Eruption of Mount St. Helens, 2004-2006. U.S. Geological Survey
- 1576 Professional Paper 1750, Ch. 26, pp. 543-572.
- 1577 Gerlach, T. M., McGee, K. A., 1994. Total sulfur dioxide emissions and pre-eruption
- vaporsaturated magma at Mount St. Helens, 1980-88. Geophysical Research Letters
- 1579 21, 2833-2836.
- 1580 Gertisser, R., Keller, J., 2003. Temporal variations in magma composition at Merapi
- Volcano (Central Java, Indonesia): magmatic cycles during the past 2000 years of
- explosive activity. Journal of Volcanology and Geothermal Research 123, 1-23.

- 1583 Geschwind, C-H., Rutherford, M., 1995. Crystallization of microlites during magma
- ascent: the fluid mechanics of 1980-1986 eruptions at Mount St Helens. Bulletin of
- 1585 Volcanology 57, 356-370.
- 1586 Giggenbach, W., 1996. Chemical Composition of Volcanic Gases. In: Monitoring and
- 1587 Mitigation of Volcano Hazards. Springer Berlin Heidelberg, pp. 221-256.
- 1588 Girona, T., Costa, F., Schubert, G., 2015. Degassing during quiescence as a trigger of
- magma ascent and volcanic eruptions. Scientific Reports 5.
- 1590 Girona, T., Costa, F., Newhall, C., Taisne, B., 2014. On depressurization of volcanic
- magma reservoirs by passive degassing. Journal of Geophysical Research: Solid
- 1592 Earth 119, 8667-8687.
- 1593 Glicken, H., 1998. Rockslide-debris avalanche of May 18, 1980, Mount St. Helens
- volcano. Washington: Bulletin of the Geological Survey of Japan 49, 55-106.
- 1595 Goff, F., Janik, C. J., Delgado, H., Werner, C., Counce, D., Stimac, J. A., Siebe, C., Love, S.
- 1596 P., Williams, S. N., Fischer, T., Johnson, L., 1998. Geochemical surveillance of
- 1597 magmatic volatiles at Popocatépetl volcano, Mexico. Geological Society of America
- 1598 Bulletin 110, 695-710.
- 1599 González, M. B., Ramírez, J. J., Navarro, C., 2002. Summary of the historical eruptive
- activity of Volcán De Colima, Mexico 1519-2000. Journal of Volcanology and
- 1601 Geothermal Research 117, 21-46.
- Gorbach, N., Portnyagin, M., 2011. Geology and petrology of the lava complex of
- Young Shiveluch Volcano, Kamchatka. Petrology 19, 134-166.
- Gorelchik, V., Shirokov, V., Firstov, P., Chubarova, O., 1997. Shiveluch volcano:
- seismicity, deep structure and forecasting eruptions (Kamchatka). Journal of
- 1606 Volcanology and Geothermal Research 78, 121-137.
- 1607 Gorshkov, G., 1959. Gigantic eruption of the volcano Bezymianny. Bulletin
- 1608 Volcanologique 20, 77-109.
- Gottsmann, J., Odbert, H., 2014. The effects of thermomechanical heterogeneities in
- 1610 island arc crust on time-dependent preeruptive stresses and the failure of an
- andesitic reservoir. Journal of Geophysical Research: Solid Earth 119, 4626-4639.
- 1612 Gourgaud, A., Fichaut, M., Joron, J-L., 1989. Magmatology of Mt. Pelée (Martinique,
- 1613 F.W.I.). I: Magma mixing and triggering of the 1902 and 1929 Pelean nuées ardentes.
- 1614 Journal of Volcanology and Geothermal Research 38, 143-169.
- 1615 Grapenthin, R., Freymueller, J. T., Kaufman, A. M., 2013a. Geodetic observations
- during the 2009 eruption of Redoubt Volcano, Alaska. Journal of Volcanology and
- 1617 Geothermal Research 259, 115-132.
- 1618 Grapenthin, R., Freymueller, J. T., Serovetnikov, S. S., 2013b. Surface deformation of
- 1619 Bezymianny Volcano, Kamchatka, recorded by GPS: the eruptions from 2005 to
- 1620 2010 and long-term, long-wavelength subsidence. Journal of Volcanology and
- 1621 Geothermal Research 263, 58-74.

- 1622 Grutter, M., Basaldud, R., Rivera, C., Harig, R., Junkerman, W., Caetano, E., Delgado-
- 1623 Granados, H., 2008. SO<sub>2</sub> emissions from Popocatépetl volcano: emission rates and
- plume imaging using optical remote sensing techniques. Atmospheric Chemistry and
- 1625 Physics 8, 6655-6663.
- Hammer, J., Cashman, K., Voight, B., 2000. Magmatic processes revealed by textural
- and compositional trends in Merapi dome lavas. Journal of Volcanology and
- 1628 Geothermal Research 100, 165-192.
- Harris, A. J., Rose, W. I., Flynn, L. P., 2003. Temporal trends in lava dome extrusion at
- Santiaguito 1922-2000. Bulletin of Volcanology 65, 77-89.
- Harris, G. W., 1994. The petrology and petrography of lava from the 1986 eruption
- of Augustine volcano. Master's Thesis, Fairbanks, Alaska, 131 p.
- Hautmann, S., Witham, F., Christopher, T., Cole, P., Linde, A. T., Sacks, I. S., Sparks, R.
- 1634 S. J., 2014. Strain field analysis on Montserrat (W.I.) as tool for assessing permeable
- flow paths in the magmatic system of Soufrière Hills Volcano. Geochemistry,
- 1636 Geophysics, Geosystems 15, 676-690.
- Henney, L., Rodríguez, L., Watson, I., 2012. A comparison of SO<sub>2</sub> retrieval techniques
- using mini-UV spectrometers and ASTER imagery at Lascar volcano, Chile. Bulletin
- 1639 of Volcanology 74, 589-594.
- Hildreth, W., 2004. Volcanological perspectives on Long Valley, Mammoth Mountain,
- and Mono Craters: several contiguous but discrete systems. Journal of Volcanology
- 1642 and Geothermal Research 136, 169-198.
- 1643 Hincks, T., Komorowski, J-C., Sparks, S., Aspinall, W., 2014. Retrospective analysis of
- uncertain eruption precursors at La Soufrière volcano, Guadeloupe, 1975-77:
- volcanic hazard assessment using a Bayesian Belief Network approach. Journal of
- 1646 Applied Volcanology 3, 3.
- Hirabayashi, J., Ohba, T., Nogami, K., Yoshida, M., 1995. Discharge rate of SO<sub>2</sub> from
- Unzen volcano, Kyushu, Japan. Geophysical Research Letters 22, 1709-1712.
- 1649 Hobbs, P. V., Radke, L. F., Lyons, J. H., Ferek, R. J., Coffman, D. J., Casadevall, T. J., 1991.
- Airborne measurements of particle and gas emissions from the 1990 volcanic
- eruptions of Mount Redoubt. Journal of Geophysical Research: Atmospheres 96,
- 1652 18735-18752.
- Hone, D., Mahony, S., Sparks, R., Martin, K., 2007. Cladistic analysis applied to the
- 1654 classification of volcanoes. Bulletin of Volcanology 70, 203-220.
- Humaida, H., 2008. SO<sub>2</sub> Emission Measurement By Doas (Differential Optical
- Absorption Spectroscopy) and Cospec (Correlation Spectroscopy) At Merapi
- Volcano (Indoensia). Indonesian Journal of Chemistry 8, 151-157.
- 1658 Humphreys, M., Christopher, T., Hards, V., 2009. Microlite transfer by disaggregation
- of mafic inclusions following magma mixing at Soufrière Hills volcano, Montserrat.
- 1660 Contributions to Mineralogy and Petrology 157, 609-624.

- Humphreys, M., Blundy, J., Sparks, R., 2008. Shallow-level decompression
- 1662 crystallisation and deep magma supply at Shiveluch Volcano. Contributions to
- 1663 Mineralogy and Petrology 155, 45-61.
- Humphreys, M. C. S., Blundy, J. D., Sparks, R. S. J., 2006. Magma Evolution and Open-
- System Processes at Shiveluch Volcano: Insights from Phenocryst Zoning. Journal of
- 1666 Petrology 47, 2303-2334.
- Japan Meteorological Agency, 1996. Unzendake, National Catalogue of the Active
- Volcanoes in Japan, second Edition. Japan Meteorological Agency, in Japanese.
- 1669 Jaquet, O., Carniel, R., Sparks, S., Thompson, G., Namar, R., Cecca, M. D., 2006. DEVIN:
- 1670 A forecasting approach using stochastic methods applied to the Soufrière Hills
- Volcano. Journal of Volcanology and Geothermal Research 153, 97-111.
- Jaupart, C., Allègre, C. J., 1991. Gas content, eruption rate and instabilities of eruption
- regime in silicic volcanoes. Earth and Planetary Science Letters 102, 413-429.
- Jaupart, C., Vergniolle, S., 1989. The generation and collapse of a foam layer at the
- roof of a basaltic magma chamber. Journal of Fluid Mechanics, 203, 347-380.
- 1676 Kienle, J., Lalla, D., Pearson, C., Barrett, S., 1979. Search for shallow magma
- 1677 accumulations at Augustine volcano. Tech. rep., Geophysical Institute, University of
- 1678 Alaska Fairbanks, final report to U.S. Department of Energy, 157 pp.
- 1679 Kilburn, C. R., 2003. Multiscale fracturing as a key to forecasting volcanic eruptions.
- 1680 Journal of Volcanology and Geothermal Research 125, 271-289.
- Kohno, Y., Matsushima, T., Shimizu, H., 2008. Pressure sources beneath Unzen
- Volcano inferred from leveling and GPS data. Journal of Volcanology and Geothermal
- 1683 Research 175, 100-109.
- 1684 Korzhinsky, M. A., Botcharnikov, R. E., Tkachenko, S. I., Steinberg, G. S., 2002. Decade-
- long study of degassing at Kudriavy volcano, Iturup, Kurile Islands (1990-1999): Gas
- temperature and composition variations, and occurrence of 1999 phreatic eruption.
- 1687 Earth, Planets and Space 54, 337-347.
- 1688 Koulakov, I., Gordeev, E. I., Dobretsov, N. L., Vernikovsky, V. A., Senyukov, S.,
- Jakovlev, A., Jaxybulatov, K., 2013. Rapid changes in magma storage beneath the
- 1690 Klyuchevskoy group of volcanoes inferred from time-dependent seismic
- tomography. Journal of Volcanology and Geothermal Research 263, 75-91, Magma
- 1692 System Response to Edifice Collapse.
- Lacroix, A., 1904. La Montagne Pelée et ses éruptions. Masson et Cie, Paris.
- 1694 Larsen, J. F., Nye, C. J., Coombs, M. L., Tilman, M., Izbekov, P., Cameron, C., 2010.
- Petrology and Geochemistry of the 2006 Eruption of Augustine Volcano. In: Power, J.
- 1696 A., Coombs, M. L., Freymueller, J. T. (Eds.), The 2006 Eruption of Augustine Volcano,
- Alaska. U.S. Geological Survey Professional Paper 1769, Ch. 15, pp. 335-382.
- Lavallée, Y., Meredith, P. G., Dingwell, D. B., Hess, K-U., Wassermann, J., Cordonnier,
- 1699 B., Gerik, A., Kruhl, J. H., 2008. Seismogenic lavas and explosive eruption forecasting.
- 1700 Nature 453, 507-510.

- Le Pennec, J-L., Ruiz, G. A., Ramón, P., Palacios, E., Mothes, P., Yepes, H., 2012. Impact
- 1702 of tephra falls on Andean communities: The influences of eruption size and weather
- 1703 conditions during the 1999-2001 activity of Tungurahua volcano, Ecuador. Journal
- of Volcanology and Geothermal Research 217-218, 91-103.
- Lee, C-W., Lu, Z., Jung, H-S., Won, J-S., Dzurisin, D., 2010. Surface Deformation of
- 1706 Augustine Volcano, 1992-2005, from Multiple-Interferogram Processing Using a
- 1707 Refined Small Baseline Subset (SBAS) Interferometric Synthetic Aperture Radar
- 1708 (InSAR) Approach. In: Power, J. A., Coombs, M. L., Freymueller, J. T. (Eds.), The 2006
- 1709 Eruption of Augustine Volcano, Alaska. U.S. Geological Survey Professional Paper
- 1710 1769, Ch. 18, pp. 453-467.
- Lesne, P., Kohn, S. C., Blundy, J., Witham, F., Botcharnikov, R. E., Behrens, H., 2011.
- 1712 Experimental Simulation of Closed-System Degassing in the System Basalt-H<sub>2</sub>O-CO<sub>2</sub>-
- 1713 S-Cl. Journal of Petrology 52, 1737-1762.
- Lipman, P. W., Mullineaux, D. R., 1981. The 1980 Eruptions of Mount St. Helens,
- 1715 Washington. U.S. 1250. Geological Survey Professional Paper.
- 1716 Lisowski, M., Dzurisin, D., Denlinger, R. P., Iwatsubo, E. Y., 2008. Analysis of GPS-
- 1717 Measured Deformation Associated with the 2004-2006 Dome-Building Eruption of
- 1718 Mount St. Helens, Washington. In: Sherrod, D. R., Scott, W. E., Stauffer, P. H. (Eds.), A
- 1719 Volcano Rekindled: The Renewed Eruption of Mount St. Helens, 2004-2006. U.S.
- 1720 Geological Survey Professional Paper 1750, Ch. 15, pp. 301-334.
- Lopez, T., Ushakov, S., Izbekov, P., Tassi, F., Cahill, C., Neill, O., Werner, C., 2013.
- 1722 Constraints on magma processes, subsurface conditions, and total volatile flux at
- 1723 Bezymianny Volcano in 2007-2010 from direct and remote volcanic gas
- measurements. Journal of Volcanology and Geothermal Research 263, 92-107.
- Luhr, J. F., 2002. Petrology and geochemistry of the 1991 and 1998-1999 lava flows
- 1726 from Volcán de Colima, México: implications for the end of the current eruptive
- cycle. Journal of Volcanology and Geothermal Research 117, 169-194.
- Luhr, J. F., Carmichael, I. S., 1990. Petrological monitoring of cyclical eruptive activity
- 1729 at Volcán Colima, Mexico. Journal of Volcanology and Geothermal Research 42, 235-
- 1730 260.
- Luhr, J. F., Carmichael, I. S., 1980. The Colima Volcanic Complex, Mexico. I. Post-
- 1732 Caldera Andesites From Volcán Colima. Contributions to Mineralogy and Petrology
- 1733 71, 343-372.
- Mader, H., Llewellin, E., Mueller, S., 2013. The rheology of two-phase magmas: A
- 1735 review and analysis. Journal of Volcanology and Geothermal Research 257, 135-
- 1736 158.
- 1737 Major, J., Dzurisin, D., Schilling, S., Poland, M., 2009. Monitoring lava-dome growth
- during the 2004-2008 Mount St. Helens, Washington, eruption using oblique
- terrestrial photography. Earth and Planetary Science Letters 286, 243-254.
- Manga, M., Castro, J., Cashman, K. V., Loewenberg, M., 1998. Rheology of bubble-
- bearing magmas. Journal of Volcanology and Geothermal Research 87, 15-28.

- 1742 Marsh, B. D., 2015. Chapter 8-Magma Chambers . In: Sigurdsson, H. et al., (Eds.), The
- Encyclopedia of Volcanoes, 2nd Edition. Academic Press, pp. 343-362.
- 1744 Martel, C., Ali, A. R., Poussineau, S., Gourgaud, A., Pichavant, M., 2006. Basalt-
- inherited microlites in silicic magmas: Evidence from Mount Pelée (Martínique,
- 1746 French West Indes). Geology 34, 905-908.
- Martel, C., Pichavant, M., Bourdier, J-L., Traineau, H., Holtz, F., Scaillet, B., 1998.
- 1748 Magma storage conditions and control of eruption regime in silicic volcanoes:
- experimental evidence from Mt. Pelée. Earth and Planetary Science Letters 156, 89-
- 1750 99.
- 1751 Marzocchi, W., Sandri, L., Gasparini, P., Newhall, C., Boschi, E., 2004. Quantifying
- probabilities of volcanic events: the example of volcanic hazard at Vesuvius. Journal
- of Geophysical Research 109, 3-20.
- 1754 Mastin, L. G., 1994. Explosive tephra emissions at Mount St. Helens, 1989-1991: The
- violent escape of magmatic gas following storms? Geological Society of America
- 1756 Bulletin 106, 175-185.
- Mather, T. A., Tsanev, V. I., Pyle, D. M., McGonigle, A. J. S., Oppenheimer, C., Allen, A.
- 1758 G., 2004. Characterization and evolution of tropospheric plumes from Lascar and
- 1759 Villarrica volcanoes, Chile. Journal of Geophysical Research: Atmospheres 109.
- 1760 Matthews, S. J., Sparks, R. S. J., Gardeweg, M. C., 1999. The Piedras Grandes-Soncor
- 1761 Eruptions, Lascar Volcano, Chile; Evolution of a Zoned Magma Chamber in the
- 1762 Central Andean Upper Crust. Journal of Petrology 40, 1891-1919.
- 1763 Matthews, S. J., Gardeweg, M. C., Sparks, R. S. J., 1997. The 1984 to 1996 cyclic
- activity of Lascar Volcano, northern Chile: cycles of dome growth, dome subsidence,
- degassing and explosive eruptions. Bulletin of Volcanology 59, 72-82.
- 1766 Matthews, S. J., Jones, A. P., Gardeweg, M. C., 1994. Lascar Volcano, Northern Chile;
- Evidence for Steady-State Disequilibrium. Journal of Petrology 35, 401-432.
- Mattioli, G. S., Herd, R. A., Strutt, M. H., Ryan, G., Widiwijayanti, C., Voight, B., 2010.
- 1769 Long term surface deformation of Soufrière Hills Volcano, Montserrat from GPS
- 1770 geodesy: Inferences from simple elastic inverse models. Geophysical Research
- 1771 Letters 37.
- 1772 McGee, K. A., Doukas, M. P., McGimsey, R. G., Neal, C. A., Wessels, R. L., 2010. Seismic
- 1773 Precursors to Volcanic Explosions During the 2006 Eruption of Augustine Volcano.
- 1774 In: Power, J. A., Coombs, M. L., Freymueller, J. T. (Eds.), The 2006 Eruption of
- 1775 Augustine Volcano, Alaska. U.S. Geological Survey Professional Paper 1769, Ch. 26,
- 1776 pp. 609-627.
- 1777 McNutt, S. R., 2005. Volcanic Seismology. Annual Review of Earth and Planetary
- 1778 Sciences 33, 461-491.
- 1779 Melnik, O., Sparks, R. S. J., 1999. Nonlinear dynamics of lava dome extrusion. Nature,
- 1780 37-41.

- Menard, G., Moune, S., Vlastélic, I., Aguilera, F., Valade, S., Bontemps, M., González, R.,
- 1782 2014. Gas and aerosol emissions from Lascar volcano (Northern Chile): Insights into
- the origin of gases and their links with the volcanic activity. Journal of Volcanology
- and Geothermal Research 287, 51-67.
- 1785 Mercalli, G., 1907. Vulcani Attivi Della Terra. Milano: Ulrico Hoefli.
- 1786 Métrich, N., Bertagnini, A., Di Muro, A., 2010. Conditions of Magma Storage,
- 1787 Degassing and Ascent at Stromboli: New Insights into the Volcano Plumbing System
- with Inferences on the Eruptive Dynamics. Journal of Petrology 51, 603-626.
- 1789 Michaut, C., Ricard, Y., Bercovici, D., Sparks, R. S. J., 2013. Eruption cyclicity at silicic
- volcanoes potentially caused by magmatic gas waves. Nature Geoscience 6, 856-860.
- Miller, A. D., Stewart, R. C., White, R. A., Luckett, R., Baptie, B. J., Aspinall, W. P.,
- Latchman, J. L., Lynch, L. L., Voight, B., 1998. Seismicity associated with dome growth
- and collapse at the Soufriere Hills Volcano, Montserrat. Geophysical Research
- 1794 Letters 25, 3401-3404.
- Miller, T., Chouet, B., 1994. The 1989-1990 eruptions of Redoubt Volcano: an
- introduction. Journal of Volcanology and Geothermal Research 62, 1-10.
- 1797 Miller, T. P., 1994. Dome growth and destruction during the 1989-1990 eruption of
- 1798 Redoubt volcano. Journal of Volcanology and Geothermal Research 62, 197-212.
- Molina, I., Kumagai, H., Le Pennec, J. L., Hall, M., 2005. Three-dimensional P-wave
- 1800 velocity structure of Tungurahua Volcano, Ecuador. Journal of Volcanology and
- 1801 Geothermal Research 147, 144-156.
- Moore, G., Carmichael, I. S. E., 1998. The hydrous phase equilibria (to 3 kbar) of an
- andesite and basaltic andesite from western Mexico: constraints on water content
- and conditions of phenocryst growth. Contributions to Mineralogy and Petrology
- 1805 130, 304-319.
- 1806 Mora, J., Macías, J., Saucedo, R., Orlando, A., Manetti, P., Vaselli, O., 2002. Petrology of
- the 1998-2000 products of Volcán de Colima, México. Journal of Volcanology and
- 1808 Geothermal Research 117, 195-212.
- Moran, S. C., Newhall, C., Roman, D. C., 2011. Failed magmatic eruptions: late-stage
- 1810 cessation of magma ascent. Bulletin of Volcanology 73, 115-122.
- Moran, S. C., Malone, S. D., Qamar, A. I., Thelen, W. A., Wright, A. K., Caplan-Auerbach,
- 1812 J., 2008. Seismicity Associated with Renewed Dome Building at Mount St. Helens,
- 1813 2004-2005. In: Sherrod, D. R., Scott, W. E., Stauffer, P. H. (Eds.), A Volcano Rekindled:
- The Renewed Eruption of Mount St. Helens, 2004-2006. U.S. Geological Survey
- 1815 Professional Paper 1750, Ch. 2, pp. 27-60.
- 1816 Moran, S. C., 1994. Seismicity at Mount St. Helens, 1987-1992: Evidence for
- 1817 repressurization of an active magmatic system. Journal of Geophysical Research:
- 1818 Solid Earth 99, 4341- 4354.

- 1819 Musumeci, C., Gresta, S., Malone, S. D., 2002. Magma system recharge of Mount St.
- Helens from precise relative hypocenter location of microearthquakes. Journal of
- 1821 Geophysical Research, 107.
- 1822 Murphy, M. D., Sparks, R. S. J., Barclay, J., Carroll, M. R., Brewer, T. S., 2000.
- 1823 Remobilization of Andesite Magma by Intrusion of Mafic Magma at the Soufrière
- Hills Volcano, Montserrat, West Indies. Journal of Petrology 41, 21-42.
- Nakada, S., Motomura, Y., 1999. Petrology of the 1991-1995 eruption at Unzen:
- effusion pulsation and groundmass crystallization. Journal of Volcanology and
- 1827 Geothermal Research 89, 173-196.
- Nakada, S., Shimizu, H., Ohta, K., 1999. Overview of the 1990-1995 eruption at Unzen
- Volcano. Journal of Volcanology and Geothermal Research 89, 1-22.
- Nakamura, M., 1995. Continuous mixing of crystal mush and replenished magma in
- the ongoing Unzen eruption. Geology 23, 807-810.
- Neave, D. A., Passmore, E., Maclennan, J., Fitton, G., Thordarson, T., 2013. Crystal-
- Melt Relationships and the Record of Deep Mixing and Crystallization in the AD
- 1834 1783 Laki Eruption, Iceland. Journal of Petrology.
- 1835 Neri, A., Aspinall, W., Cioni, R., Bertagnini, A., Baxter, P., Zuccaro, G., Andronico, D.,
- Barsotti, S., Cole, P., Esposti Ongaro, T., Hincks, T., Macedonio, G., Papale, P., Rosi, M.,
- Santacroce, R., Woo, G., 2008. Developing an Event Tree for probabilistic hazard and
- risk assessment at Vesuvius. Journal of Volcanology and Geothermal Research 178,
- 1839 397-415.
- 1840 Neuberg, J., 2000. Characteristics and causes of shallow seismicity in andesite
- volcanoes. Philosophical Transactions of the Royal Society of London A:
- 1842 Mathematical, Physical and Engineering Sciences 358, 1533-1546.
- Newhall, C. G., Hoblitt, R. P., 2002. Constructing event trees for volcanic crises.
- 1844 Bulletin of Volcanology 64, 3-20.
- Newhall, C., Melson, W., 1983. Explosive activity associated with the growth of
- 1846 volcanic domes. Journal of Volcanology and Geothermal Research 17, 111-131.
- 1847 Newhall, C. G., Self, S., 1982. The volcanic explosivity index (VEI) an estimate of
- 1848 explosive magnitude for historical volcanism. Journal of Geophysical Research:
- 1849 Oceans 87, 1231- 1238.
- Nichols, M., Malone, S., Moran, S., Thelen, W., Vidale, J., 2011. Deep long-period
- 1851 earthquakes beneath Washington and Oregon volcanoes. Journal of Volcanology and
- 1852 Geothermal Research 200, 116-128.
- Nishi, K., Ono, H., Mori, H., 1999. Global positioning system measurements of ground
- deformation caused by magma intrusion and lava discharge: the 1990-1995
- 1855 eruption at Unzendake volcano, Kyushu, Japan. Journal of Volcanology and
- 1856 Geothermal Research 89, 23-34.

- Núñez-Cornú, F., Nava, F., De la Cruz-Reyna, S., Jiménez, Z., Valencia, C., García-
- 1858 Arthur, R., 1994. Seismic activity related to the 1991 eruption of Colima Volcano,
- 1859 Mexico. Bulletin of Volcanology 56, 228-237.
- 1860 Nye, C. J., Swanson, S. E., Avery, V. F., Miller, T. P., 1994. Geochemistry of the 1989-
- 1861 1990 eruption of Redoubt volcano: Part I. Whole-rock major and trace-element
- chemistry. Journal of Volcanology and Geothermal Research 62, 429-452.
- Odbert, H. M., Ryan, G. A., Mattioli, G. S., Hautmann, S., Gottsmann, J., Fournier, N.,
- Herd, R. A., 2014a. Volcano geodesy at the Soufrière Hills Volcano, Montserrat: a
- review. Geological Society, London, Memoirs 39, 195-217.
- Odbert, H. M., Stewart, R. C., Wadge, G., 2014b. Cyclic phenomena at the Soufrière
- Hills Volcano, Montserrat. Geological Society, London, Memoirs 39, 41-60.
- 1868 Ogburn, S., Loughlin, S., Calder, E., 2015. The association of lava dome growth with
- major explosive activity (VEI 4): DomeHaz, a global dataset. Bulletin of Volcanology
- 1870 77.
- 1871 Ogburn, S. E., 2013. DomeHaz: Dome-forming eruptions database. VHub.
- 1872 https://vhub.org/groups/domedatabase.
- 1873 Oppenheimer, C., Scaillet, B., Martin, R. S., 2011. Sulfur Degassing From Volcanoes:
- 1874 Source Conditions, Surveillance, Plume Chemistry and Earth System Impacts.
- 1875 Reviews in Mineralogy and Geochemistry 73, 363-421.
- Ozerov, A., Ariskin, A., Kyle, P., Bogovavlenskaya, G., Karpenko, S., 1997.
- 1877 Petrological geochemical model for genetic relationships between basaltic and
- 1878 andesitic magmatism of Klyuchevskoy and Bezymianny volcanoes, Kamchatka.
- 1879 Petrology 5, 550-569.
- 1880 Pallister, J. S., Diefenbach, A. K., Burton, W. C., Muñoz, J., Griswold, J. P., Lara, L. E.,
- Lowenstern, J. B., Valenzuela, C. E., 2013. The Chaitén rhyolite lava dome: Eruption
- sequence, lava dome volumes, rapid effusion rates and source of the rhyolite
- 1883 magma. Andean Geology 40, 277-294.
- Pallister, J. S., Thornber, C. R., Cashman, K. V., Clynne, M. A., Lowers, H. A., Mandeville,
- 1885 C. W., Brownfield, I. K., Meeker, G. P., 2008. Petrology of the 2004-2006 Mount St.
- Helens Lava Dome-Implications for Magmatic Plumbing and Eruption Triggering. In:
- Sherrod, D. R., Scott, W. E., Stauffer, P. H. (Eds.), A Volcano Rekindled: The Renewed
- 1888 Eruption of Mount St. Helens, 2004-2006. U.S. Geological Survey Professional Paper
- 1889 1750, Ch. 30, pp. 647-702.
- 1890 Pallister, J. S., Hoblitt, R. P., Crandell, D. R., Mullineaux, D. R., 1992. Mount St. Helens a
- decade after the 1980 eruptions: magmatic models, chemical cycles, and a revised
- hazard assessment. Bulletin of Volcanology 54, 126-146.
- Perret, F., 1937. The eruption of Mt. Pelée, 1929-1932. Carnegie Institute of
- 1894 Washington Publication, v. 458, 126 pp.

- Petrosino, S., Cusano, P., La Rocca, M., Galluzzo, D., Orozco-Rojas, J., Bretón, M.,
- 1896 Ibáñez, J., Del Pezzo, E., 2011. Source location of long period seismicity at Volcán de
- 1897 Colima, México. Bulletin of Volcanology 73, 887-898.
- Phillipson, G., Sobradelo, R., Gottsmann, J., 2013. Global volcanic unrest in the 21st
- 1899 century: An analysis of the first decade. Journal of Volcanology and Geothermal
- 1900 Research 264, 183-196.
- 1901 Pinel, V., Albino, F., 2013. Consequences of volcano sector collapse on magmatic
- 1902 storage zones: Insights from numerical modeling. Journal of Volcanology and
- 1903 Geothermal Research 252, 29-37.
- 1904 Pinel, V., Jaupart, C., 2005. Some consequences of volcanic edifice destruction for
- eruption conditions. Journal of Volcanology and Geothermal Research 145, 68-80.
- 1906 Pinel, V., Jaupart, C., 2000. The effect of edifice load on magma ascent beneath a
- 1907 volcano. Philosophical Transactions of the Royal Society of London A: Mathematical,
- 1908 Physical and Engineering Sciences 358, 1515-1532.
- 1909 Plail, M., Barclay, J., Humphreys, M. C. S., Edmonds, M., Herd, R. A., Christopher, T. E.,
- 1910 2014. Chapter 18 Characterization of mafic enclaves in the erupted products of
- 1911 Soufrière Hills Volcano, Montserrat, 2009 to 2010. Geological Society, London,
- 1912 Memoirs 39, 343-360.
- 1913 Platt, U., Stutz, J., 2008. Differential Absorption Spectroscopy. In: Differential Optical
- 1914 Absorption Spectroscopy. Physics of Earth and Space Environments. Springer Berlin
- 1915 Heidelberg, pp. 135-174.
- 1916 Power, J. A., Lalla, D. J., 2010. Seismic Observations of Augustine Volcano, 1970-
- 1917 2007. In: Power, J. A., Coombs, M. L., Freymueller, J. T. (Eds.), The 2006 Eruption of
- 1918 Augustine Volcano, Alaska. U.S. Geological Survey Professional Paper 1769, Ch. 1, pp.
- 1919 3-40.
- 1920 Power, J. A., Stihler, S. D., Chouet, B. A., Haney, M. M., Ketner, D. M., 2013. Seismic
- observations of Redoubt Volcano, Alaska-1989-2010 and a conceptual model of the
- 1922 Redoubt magmatic system. Journal of Volcanology and Geothermal Research 259,
- 1923 31-44.
- Power, J. A., Nye, C. J., Coombs, M. L., Wessels, R. L., Cervelli, P. F., Dehn, J., Wallace, K.
- 1925 L., Freymueller, J. T., Doukas, M. P., 2006. The reawakening of Alaska's Augustine
- volcano. Eos, Transactions American Geophysical Union 87, 373-377.
- 1927 Pritchard, M. E., Simons, M., 2002. A satellite geodetic survey of large-scale
- deformation of volcanic centres in the central Andes. Nature 418, 167-171.
- 1929 Pyle, D., 2000. Sizes of volcanic eruptions. In: Sigurdsson, H. (Ed.), Encyclopaedia of
- 1930 Volcanoes. Academic, Sydney, pp. 263-269.
- 1931 Ratdomopurbo, A., Beauducel, F., Subandriyo, J., Nandaka, I. M. A., Newhall, C. G.,
- 1932 Suhama, Sayudi, D. S., Suparwaka, H., Sunarta, 2013. Overview of the 2006 eruption
- of Mt. Merapi. Journal of Volcanology and Geothermal Research 261, 87-97.

- 1934 Ratdomopurbo, A., Poupinet, G., 2000. An overview of the seismicity of Merapi
- 1935 volcano (Java, Indonesia), 1983-1994. Journal of Volcanology and Geothermal
- 1936 Research 100, 193-214.
- 1937 Reubi, O., Blundy, J., 2009. A dearth of intermediate melts at subduction zone
- volcanoes and the petrogenesis of arc andesites. Nature 461, 1269-1273.
- Ripepe, M., Donne, D. D., Genco, R., Maggio, G., Pistolesi, M., Marchetti, E., Lacanna, G.,
- 1940 Ulivieri, G., Poggi, P.,2015. Volcano seismicity and ground deformation unveil the
- 1941 gravity-driven magma discharge dynamics of a volcanic eruption. Nature
- 1942 Communications 6.
- Rittmann, A., 1962. Volcanoes and their Activity. New York: John Wiley & Sons.
- 1944 Roberge, J., Delgado-Granados, H., Wallace, P. J., 2009. Mafic magma recharge
- supplies high CO<sub>2</sub> and SO<sub>2</sub> gas fluxes from Popocatépetl volcano, Mexico. Geology 37,
- 1946 107-110.
- Robin, C., Camus, G., Gourgaud, A., 1991. Eruptive and magmatic cycles at Fuego de
- 1948 Colima volcano (Mexico). Journal of Volcanology and Geothermal Research 45, 209-
- 1949 225.
- 1950 Rodríguez, L. A., Watson, I. M., Rose, W. I., Branan, Y. K., Bluth, G. J., Chigna, G., Matías,
- 1951 O., Escobar, D., Carn, S. A., Fischer, T. P., 2004. SO<sub>2</sub> emissions to the atmosphere from
- active volcanoes in Guatemala and El Salvador, 1999-2002. Journal of Volcanology
- and Geothermal Research 138, 325-344.
- Roman, D. C., Cashman, K. V., Gardner, C. A., Wallace, P. J., Donovan, J. J., 2006.
- 1955 Storage and interaction of compositionally heterogeneous magmas from the 1986
- eruption of Augustine Volcano, Alaska. Bulletin of Volcanology 68, 240-254.
- Roman, D. C., Power, J. A., Moran, S. C., Cashman, K. V., Doukas, M. P., Neal, C. A.,
- 1958 Gerlach, T. M., 2004. Evidence for dike emplacement beneath Iliamna Volcano,
- 1959 Alaska in 1996. Journal of Volcanology and Geothermal Research 130, 265-284.
- 1960 Rose, W. I., 1973. Pattern and mechanism of volcanic activity at the Santiaguito
- 1961 Volcanic Dome, Guatemala. Bulletin of Volcanology 37, 73-94.
- 1962 Rose, W.I., J., 1972. Notes on the 1902 eruption of Santa María volcano, Guatemala.
- 1963 Bulletin Volcanologique 36, 29-45.
- 1964 Rose, W. I., Bluth, G. J. S., Ernst, G. G. J., 2000. Integrating retrievals of volcanic cloud
- characteristics from satellite remote sensors: a summary. Philosophical
- 1966 Transactions of the Royal Society of London A: Mathematical, Physical and
- 1967 Engineering Sciences 358, 1585- 1606.
- 1968 Rose, W. I., Heiken, G., Wohletz, K., Eppler, D., Barr, S., Miller, T., Chuan, R. L.,
- 1969 Symonds, R. B., 1988. Direct Rate Measurements of Eruption Plumes at Augustine
- 1970 Volcano: A Problem of Scaling and Uncontrolled Variables. Journal of Geophysical
- 1971 Research: Solid Earth 93, 4485-4499.

- 1972 Rutherford, M. J., Sigurdsson, H., Carey, S., Davis, A., 1985. The May 18, 1980,
- 1973 eruption of Mount St. Helens: 1. Melt composition and experimental phase
- 1974 equilibria. Journal of Geophysical Research: Solid Earth 90, 2929-2947.
- 1975 Samaniego, P., Le Pennec, J-L., Robin, C., Hidalgo, S., 2011. Petrological analysis of the
- 1976 preeruptive magmatic process prior to the 2006 explosive eruptions at Tungurahua
- volcano (Ecuador). Journal of Volcanology and Geothermal Research 199, 69-84.
- 1978 Sandri, L., Marzocchi, W., Zaccarelli, L., 2004. A new perspective in identifying the
- 1979 precursory patterns of eruptions. Bulletin of Volcanology 66, 263-275.
- 1980 Savov, I. P., Luhr, J. F., Navarro-Ochoa, C., 2008. Petrology and geochemistry of lava
- and ash erupted from Volcán Colima, Mexico, during 1998-2005. Journal of
- 1982 Volcanology and Geothermal Research 174, 241-256.
- 1983 Scandone, R., Cashman, K. V., Malone, S. D., 2007. Magma supply, magma ascent and
- the style of volcanic eruptions. Earth and Planetary Science Letters 253, 513-529.
- 1985 Scandone, R., Malone, S. D., 1985. Magma supply, magma discharge and
- readjustment of the feeding system of mount St. Helens during 1980. Journal of
- 1987 Volcanology and Geothermal Research 23, 239-262.
- 1988 Schilling, S. P., Thompson, R. A., Messerich, J. A., Iwatsubo, E. Y., 2008. Use of Digital
- 1989 Aerophotogrammetry to Determine Rates of Lava Dome Growth, Mount St. Helens,
- 1990 Washington, 2004-2005. In: Sherrod, D. R., Scott, W. E., Stauffer, P. H. (Eds.), A
- 1991 Volcano Rekindled: The Renewed Eruption of Mount St. Helens, 2004-2006. U.S.
- 1992 Geological Survey Professional Paper 1750, Ch. 8, pp. 145-168.
- 1993 Scott, J. A. J., Pyle, D. M., Mather, T. A., Rose, W. I., 2013. Geochemistry and evolution
- 1994 of the Santiaguito volcanic dome complex, Guatemala. Journal of Volcanology and
- 1995 Geothermal Research 252, 92-107.
- 1996 Scott, J. A., Mather, T. A., Pyle, D. M., Rose, W. I., Chigna, G., 2012. The magmatic
- 1997 plumbing system beneath Santiaguito Volcano, Guatemala. Journal of Volcanology
- 1998 and Geothermal Research 237-238, 54-68.
- 1999 Scott, W. E., Sherrod, D. R., Gardner, C. A., 2008. Overview of the 2004 to 2006, and
- 2000 Continuing, Eruption of Mount St. Helens, Washington. In: Sherrod, D. R., Scott, W. E.,
- 2001 Stauffer, P. H. (Eds.), A Volcano Rekindled: The Renewed Eruption of Mount St.
- Helens, 2004-2006. U.S. Geological Survey Professional Paper 1750, Ch. 1, pp. 3-26.
- 2003 Sernageomin, 2013. Reporte de Actividad Volcánica (RAV) REGIÓN DE
- 2004 ANTOFAGASTA Ano 2013 Julio-Volumen 9. Tech. rep., Sernageomin.
- 2005 http://www.sernageomin.cl/reportesVolcanes/20130813010943279RAV\_
- 2006 Antofagasta\_2013\_julio\_vol\_9.pdf
- Shcherbakov, V. D., Plechov, P. Y., Izbekov, P. E., Shipman, J. S., 2011. Plagioclase
- 2008 zoning as an indicator of magma processes at Bezymianny Volcano, Kamchatka.
- 2009 Contributions to Mineralogy and Petrology 162, 83-99.

- 2010 Sheldrake, T., 2014. Long-term forecasting of eruption hazards: A hierarchical
- 2011 approach to merge analogous eruptive histories. Journal of Volcanology and
- 2012 Geothermal Research 286, 15-23.
- Shepherd, J. B., Tomblin, J., Woo, D., 1971. Volcano-Seismic Crisis in Montserrat,
- West Indies, 1966-67. Bulletin Volcanologique 35, 143-152.
- 2015 Shinohara, H., 2008. Excess degassing from volcanoes and its role on eruptive and
- intrusive activity. Review of Geophysics 46.
- 2017 Sides, I. R., Edmonds, M., Maclennan, J., Swanson, D. A., Houghton, B. F., 2014.
- 2018 Eruption style at Kilauea Volcano in Hawaii linked to primary melt composition.
- 2019 Nature Geoscience 7, 464- 469.
- Siebert, L., Simkin, T., Kimberley, P., 2010. Volcanoes of the World. Berkeley:
- 2021 University of California Press.
- 2022 Siswowidjoyo, S., Suryo, I., Yokoyama, I., 1995. Magma eruption rates of Merapi
- volcano, Central Java, Indonesia during one century (1890-1992). Bulletin of
- 2024 Volcanology 57, 111-116.
- Smith, A. L., Roobol, M. J., 1990. Mt. Pelée, Martinique; A Study of an Active Island-arc
- 2026 Volcano. Geological Society of America Memoirs 175, 1-110.
- Smith, R., Kilburn, C., Sammonds, P., 2007. Rock fracture as a precursor to lava dome
- 2028 eruptions at Mount St Helens from June 1980 to October 1986. Bulletin of
- 2029 Volcanology 69, 681-693.
- 2030 Sobradelo, R., Martí, J., 2015. Short-term volcanic hazard assessment through
- 2031 Bayesian inference: retrospective application to the Pinatubo 1991 volcanic crisis.
- Journal of Volcanology and Geothermal Research 290, 1-11.
- Sobradelo, R., Bartolini, S., Martí, J., 2013. HASSET: a probability event tree tool to
- 2034 evaluate future volcanic scenarios using Bayesian inference. Bulletin of Volcanology
- 2035 76.
- 2036 Solano, J. M. S., Jackson, M. D., Sparks, R. S. J., Blundy, J. D., Annen, C., 2012. Melt
- 2037 Segregation in Deep Crustal Hot Zones: a Mechanism for Chemical Differentiation,
- 2038 Crustal Assimilation and the Formation of Evolved Magmas. Journal of Petrology.
- 2039 Sparks, R. S. J., 2003. Forecasting volcanic eruptions. Earth and Planetary Science
- 2040 Letters 210, 1-15.
- 2041 Sparks, R. S. J., 1997. Causes and consequences of pressurisation in lava dome
- 2042 eruptions. Earth and Planetary Science Letters 150, 177-189.
- Sparks, R. S. J., Biggs, J., Neuberg, J. W., 2012. Monitoring Volcanoes. Science 335.
- Sparks, R. S. J., Aspinall, W. P., 2004. Volcanic Activity: Frontiers and Challenges in
- Forecasting, Prediction and Risk Assessment. In: AGU Geophysical Monograph "State
- 2046 of the Planet" 150. pp. 359-374.

- Sparks, R. S. J., Young, S. R., 2002. The eruption of Soufrière Hills Volcano,
- 2048 Montserrat (1995-1999): overview of scientific results. Geological Society, London,
- 2049 Memoirs 21, 45-69.
- 2050 Spiegelhalter, D. J., 1986. Probabilistic prediction in patient management and clinical
- trials. Statistics in Medicine 5, 421-433.
- Stasiuk, M. V., Jaupart, C., Sparks, R. S. J., 1993. On the variations of flow rate in non-
- 2053 explosive lava eruptions. Earth and Planetary Science Letters 114, 505-516.
- Steffke, A. M., Fee, D., Garces, M., Harris, A., 2010. Eruption chronologies, plume
- 2055 heights and eruption styles at Tungurahua Volcano: Integrating remote sensing
- techniques and infrasound. Journal of Volcanology and Geothermal Research 193,
- 2057 143-160.
- Stith, J. L., Hobbs, P. V., Radke, L. F., 1978. Airborne particle and gas measurements in
- the emissions from six volcanoes. Journal of Geophysical Research: Oceans 83, 4009-
- 2060 4017.
- 2061 Straub, S. M., Martin-Del Pozzo, A. L., 2001. The significance of phenocryst diversity
- in tephra from recent eruptions at Popocatepetl volcano (central Mexico).
- 2063 Contributions to Mineralogy and Petrology 140, 487-510.
- Surono, Jousset, P., Pallister, J., Boichu, M., Buongiorno, M. F., Budisantoso, A., Costa,
- 2065 F., Andreastuti, S., Prata, F., Schneider, D., Clarisse, L., Humaida, H., Sumartí, S.,
- Bignami, C., Griswold, J., Carn, S., Oppenheimer, C., Lavigne, F., 2012. The 2010
- 2067 explosive eruption of Java's Merapi volcano-A '100-year' event. Journal of
- 2068 Volcanology and Geothermal Research 241242, 121-135.
- Swanson, D., Holcomb, R., 1990. Regularities in Growth of the Mount St. Helens
- 2070 Dacite Dome, 1980-1986. In: Fink, J. H. (Ed.), Lava Flows and Domes. Vol. 2 of IAVCEI
- 2071 Proceedings in Volcanology. Springer Berlin Heidelberg, pp. 3-24.
- Swanson, D. A., Casadevall, T. J., Dzurisin, D., Malone, S. D., Newhall, C. G., Weaver, C.
- 2073 S., 1983. Predicting Eruptions at Mount St. Helens, June 1980 Through December
- 2074 1982. Science 221, 1369-1376.
- 2075 Swanson, S. E., Nye, C. J., Miller, T. P., Avery, V. F., 1994. Geochemistry of the 1989-
- 2076 1990 eruption of Redoubt volcano: Part II. Evidence from mineral and glass
- chemistry. Journal of Volcanology and Geothermal Research 62, 453-468.
- 2078 Swanson, S. E., Kienle, J., 1988. The 1986 Eruption of Mount St. Augustine: Field Test
- of a Hazard Evaluation. Journal of Geophysical Research: Solid Earth 93, 4500-4520.
- Symonds, R. B., Rose, W. I., Gerlach, T. M., Briggs, P. H., Harmon, R. S., 1990.
- 2081 Evaluation of gases, condensates, and SO<sub>2</sub> emissions from Augustine volcano,
- Alaska: the degassing of a Cl-rich volcanic system. Bulletin of Volcanology 52, 355-
- 2083 374.
- 2084 Szakács, A., 2010. From a definition of volcano to conceptual volcanology. Geological
- 2085 Society of America Special Papers, 470, 67-76.

- 2086 Szakács, A., Cañón-Tapia. E., 2010. Some challenging new perspectives of
- volcanology. Geological Society of America Special Papers, 470, 123-140.
- 2088 Tanguy, J-C., 2004. Rapid dome growth at Montagne Pelée during the early stages of
- the 1902-1905 eruption: a reconstruction from Lacroix's data. Bulletin of
- 2090 Volcanology 66, 615-621.
- Tanguy, J. C., 1994. The 1902-1905 eruptions of Montagne Pelée, Martínique:
- anatomy and retrospection. Journal of Volcanology and Geothermal Research 60, 87-
- 2093 107.
- Taran, Y., Gavilanes, J. C., Cortés, A., 2002. Chemical and isotopic composition of
- fumarolic gases and the SO<sub>2</sub> flux from Volcán de Colima, México, between the 1994
- and 1998 eruptions. Journal of Volcanology and Geothermal Research 117, 105-119.
- Tarasewicz, I., White, R. S., Woods, A. W., Brandsdóttir, B., Gudmundsson, M. T.,
- 2098 2012. Magma mobilization by downward-propagating decompression of the
- 2099 Eyjafjallajökull volcanic plumbing system. Geophysical Research Letters 39.
- Thelan, W., West, M., Senyukov, S., 2010. Seismic characterisation of the fall 2007
- 2101 eruptive sequence at Bezymianny Volcano, Russia. Journal of Volcanology and
- 2102 Geothermal Research 194, 201-213.
- Toramaru, A., Noguchi, S., Oyoshihara, S., Tsune, A., 2008. MND (microlite number
- density) water exsolution rate meter. Journal of Volcanology and Geothermal
- 2105 Research 175, 156-167.
- 2106 Troll, V. R., Deegan, F. M., Jolis, E. M., Harris, C., Chadwick, J. P., Gertisser, R.,
- 2107 Schwarzkopf, L. M., Borisova, A. Y., Bindeman, I. N., Sumarti, S., Preece, K., 2013.
- 2108 Magmatic differentiation processes at Merapi Volcano: inclusion petrology and
- 2109 oxygen isotopes. Journal of Volcanology and Geothermal Research 261, 38-49.
- Turner, S. J., Izbekov, P., Langmuir, C., 2013. The magma plumbing system of
- Bezymianny Volcano: Insights from a 54 year time series of trace element whole-
- 2112 rock geochemistry and amphibole compositions. Journal of Volcanology and
- 2113 Geothermal Research 263, 108-121.
- 2114 Ui, T., Takarada, S., Yoshimoto, M., 2000. Debris avalanches. In: Sigurdsson, H. et al.
- 2115 (Eds.), Encyclopedia of Volcanoes. 1st Edition. Academic Press, pp. 617-626.
- Umakoshi, K., Takamura, N., Shinzato, N., Uchida, K., Matsuwo, N., Shimizu, H., 2008.
- 2117 Seismicity associated with the 1991-1995 dome growth at Unzen Volcano, Japan.
- 2118 Journal of Volcanology and Geothermal Research 175, 91-99.
- 2119 USGS, 2014. Cascades Volcano Observatory Information Statement: Wednesday,
- 2120 April 30, 2014 16:05 UTC. Tech. rep., USGS,
- 2121 http://volcanoes.usgs.gov/activity/archiveupdate.php?noticeid=10035.
- van Manen, S. M., Dehn, J., Blake, S., 2010. Satellite thermal observations of the
- Bezymianny lava dome 1993-2008: Precursory activity, large explosions, and dome
- 2124 growth. Journal of Geophysical Research: Solid Earth 115.

- Varley, N., Arámbula-Mendoza, R., Reyes-Dávila, G., Sanderson, R., Stevenson, J.,
- 2126 2010. Generation of Vulcanian activity and long-period seismicity at Volcán de
- 2127 Colima, Mexico. Journal of Volcanology and Geothermal Research 198, 45-56.
- Varley, N. R., Taran, Y., 2003. Degassing processes of Popocatépetl and Volcán de
- 2129 Colima, Mexico. Geological Society, London, Special Publications 213, 263-280.
- Voight, B., 1988. A method for prediction of volcanic eruptions. Nature 332, 125-
- 2131 130.
- Voight, B., Constantine, E. K., Siswowidjoyo, S., Torley, R., 2000. Historical eruptions
- of Merapi Volcano, Central Java, Indonesia, 1768-1998. Journal of Volcanology and
- 2134 Geothermal Research 100, 69-138.
- Voight, B., Janda, R. J., Glicken, H., Douglass, P. M., 1983. Nature and mechanics of the
- 2136 Mount St Helens rockslide-avalanche of 18 May 1980. Géotechnique 33, 243-273.
- Volpe, A. M., Hammond, P. E., 1991. <sup>238</sup>U-<sup>230</sup>Th-<sup>226</sup>Ra disequilibria in young Mount St.
- 2138 Helens rocks: time constraint for magma formation and crystallization. Earth and
- 2139 Planetary Science Letters 107, 475-486.
- Wadge, G., Aspinall, W. P., 2014. A review of volcanic hazard and risk-assessment
- 2141 praxis at the Soufrière Hills Volcano, Montserrat from 1997 to 2011. Geological
- 2142 Society, London, Memoirs 39, 439-456.
- Wadge, G., Voight, B., Sparks, R. S. J., Cole, P. D., Loughlin, S. C., Robertson, R. E. A.,
- 2144 2014. An overview of the eruption of Soufrière Hills Volcano, Montserrat from 2000
- 2145 to 2010. Geological Society, London, Memoirs 39, 1-40.
- Wadge, G., Herd, R., Ryan, G., Calder, E. S., Komorowski, J. C., 2010. Lava production
- 2147 at Soufrière Hills Volcano, Montserrat: 1995-2009. Geophysical Research Letters 37.
- Wallace, P. J., 2005. Volatiles in subduction zone magmas: concentrations and fluxes
- based on melt inclusion and volcanic gas data. Journal of Volcanology and
- 2150 Geothermal Research 140, 217-240.
- Wallace, P. J., 2003. From mantle to atmosphere: magma degassing, explosive
- 2152 eruptions, and volcanic volatile budgets. In: Vivo, B. D., Bodnar, R. J. (Eds.), Melt
- 2153 Inclusions in Volcanic Systems Methods, Applications and Problems. Vol. 5 of
- 2154 Developments in Volcanology. Elsevier, pp. 105-127.
- Wallace, P. J., Edmonds, M., 2011. The Sulfur Budget in Magmas: Evidence from Melt
- 2156 Inclusions, Submarine Glasses, and Volcanic Gas Emissions. Reviews in Mineralogy
- 2157 and Geochemistry 73, 215-246.
- Walter, T. R., Wang, R., Zimmer, M., Grosser, H., Lühr, B., Ratdomopurbo, A., 2007.
- Volcanic activity influenced by tectonic earthquakes: Static and dynamic stress
- triggering at Mt. Merapi. Geophysical Research Letters 34.
- Watts, R. B., Herd, R. A., Sparks, R. S. J., Young, S. R., 2002. Growth patterns and
- 2162 emplacement of the andesitic lava dome at Soufrière Hills Volcano, Montserrat.
- 2163 Geological Society, London, Memoirs 21, 115-152.

- Webster, J. D., Mandeville, C. W., Goldoff, B., Coombs, M. L., Tappen, C., 2010.
- 2165 Augustine Volcano-The Influence of Volatile Components in Magmas Erupted A.D.
- 2166 2006 to 2,100 Years Before Present. In: Power, J. A., Coombs, M. L., Freymueller, J. T.
- 2167 (Eds.), The 2006 Eruption of Augustine Volcano, Alaska. U.S. Geological Survey
- 2168 Professional Paper 1769, Ch. 16, p. 383.
- Werner, C., Kelly, P. J., Doukas, M., Lopez, T., Pfeffer, M., McGimsey, R., Neal, C., 2013.
- 2170 Degassing of CO<sub>2</sub>, SO<sub>2</sub>, and H<sub>2</sub>S associated with the 2009 eruption of Redoubt
- Volcano, Alaska. Journal of Volcanology and Geothermal Research 259, 270-284.
- 2172 West, M. E., 2013. Recent eruptions at Bezymianny volcano-A seismological
- comparison. Journal of Volcanology and Geothermal Research 263, 42-57.
- Whelley, P. L., Newhall, C.G., Bradley, K. E., 2015, The frequency of explosive volcanic
- 2175 eruptions in Southeast Asia. Bulletin of Volcanology 77.
- White, R., McCausland, W., 2016. Volcano-tectonic earthquakes: A new tool for
- 2177 estimating intrusive volumes and forecasting eruptions. Journal of Volcanology and
- 2178 Geothermal Research 309, 139-155.
- Witter, J. B., Kress, C. C., Newhall, C. G., 2005. Volcano Popocatepetl, Mexico.
- 2180 Petrology, Magma Mixing, and Immediate Sources of Volatiles for the 1994-Present
- 2181 Eruption. Journal of Petrology 46, 2337-2366.
- Wolf, K. J., Eichelberger, J. C., 1997. Syneruptive mixing, degassing, and
- crystallization at Redoubt Volcano, eruption of December, 1989 to May 1990.
- 2184 Journal of Volcanology and Geothermal Research 75, 19-37.
- 2185 Wright, H. M., Cashman, K. V., Mothes, P. A., Hall, M. L., Ruiz, A. G., Le Pennec, J-L.,
- 2186 2012. Estimating rates of decompression from textures of erupted ash particles
- 2187 produced by 1999-2006 eruptions of Tungurahua volcano, Ecuador. Geology 40,
- 2188 619-622.
- Yokoyama, I., 2005. Growth rates of lava domes with respect to viscosity of magmas.
- 2190 Annals Of Geophysics, 48.
- Young, S. R., Sparks, R. S. J., Aspinall, W. P., Lynch, L. L., Miller, A. D., Robertson, R. E.
- A., Shepherd, J. B., 1998. Overview of the eruption of Soufrière Hills Volcano,
- 2193 Montserrat, 18 July 1995 to December 1997. Geophysical Research Letters 25, 3389-
- 2194 3392.
- Zellmer, G. F., Sparks, R. S. J., Hawkesworth, C. J., Wiedenbeck, M., 2003a. Magma
- 2196 Emplacement and Remobilization Timescales Beneath Montserrat: Insights from Sr
- and Ba Zonation in Plagioclase Phenocrysts. Journal of Petrology 44, 1413-1431.
- Zellmer, G. F., Hawkesworth, C. J., Sparks, R. S. J., Thomas, L. E., Harford, C. L., Brewer,
- 2199 T. S., Loughlin, S. C., 2003b. Geochemical Evolution of the Soufrière Hills Volcano,
- 2200 Montserrat, Lesser Antilles Volcanic Arc. Journal of Petrology 44, 1349-1374.
- 2201 Zharinov, N., Demyanchuk, Y., 2008. The growth of an extrusive dome on Shiveluch
- Volcano, Kamchatka in 1980-2007: Geodetic observations and video surveys.
- 2203 Journal of Volcanology and Seismology 2, 217-227.

- 2204 Zobin, V. M., Varley, N. R., González, M., Orozco, J., Reyes, G. A., Reyes, C. A., Navarro,
- 2205 C., Bretón, M., 2008. Monitoring the 2004 andesitic block-lava extrusion at Volcán de
- 2206 Colima, México from seismic activity and SO<sub>2</sub> emission. Journal of Volcanology and
- 2207 Geothermal Research 177, 367-377.
- 2208 Zobin, V., Luhr, J., Taran, Y., Bretón, M., Cortés, A., De la Cruz-Reyna, S., Dominguez,
- T., Galindo, I., Gavilanes, J., Muñíz, J., Navarro, C., Ramírez, J., Reyes, G., Ursúa, M., 2209
- 2210 Velasco, J., Alatorre, E., Santiago, H., 2002. Overview of the 1997-2000 activity of
- 2211 Volcán de Colima, México. Journal of Volcanology and Geothermal Research 117, 1-
- 2212 19.

2213

2214

2215 2216

## **Figure Captions:**

2217 2218

- 2219 (1.5 column)
- 2220 Figure 1: Locations of the 15 dome-building volcanoes in this study: (a) Augustine;
- 2221 (b) Bezymianny; (c) Colima; (d) Kudryavy; (e) Lascar; (f) Merapi; (g) Mount St.
- 2222 Helens; (h) Mont Pelée; (i) Popocatépetl; (j) Redoubt; (k) Santiaguito; (l) Shiveluch;
- 2223 (m) Soufrière Hills Volcano; (n) Tungurahua; (o) Mount Unzen. They are all found in
- 2224 subduction settings: either oceanic-continental or oceanic-oceanic boundaries.
- 2225
- (1.5 column) 2226
- 2227 Figure 2: Binary plots indicating whether (magmatic) eruptive activity (ash
- 2228 explosions and lava dome growth) was recording in each year since 1800 C.E, at
- 2229 each of the 15 volcanoes in this study. Importantly, the red bars do not equate to
- 2230 continuous eruptive activity, but instead are meant to indicate the variation in long-
- 2231 term patterns of eruptive activity. Labels are MER - Merapi; LAS - Lascar; COL -
- 2232 Colima; SHI – Shiveluch; SAN – Santiaguito; BEZ – Bezymianny; POP – Popocatépetl;
- 2233 TUN - Tungurahua; SHV - Soufrière Hills Volcano; HEL - Mount St. Helens; AUG -
- 2234 Augustine; RED - Redoubt; UNZ - Unzen; PEL - Pelée; KUD - Kudryavy. Volcanoes
- 2235 with the most persistent behaviour are found towards the top of the figure, and we
- 2236 have highlighted issues with specifically identifying a persistent regime in older
- 2237 records. The record of volcanic activity is based upon the Smithsonian database
- 2238
- (Siebert and Simkin, 2002), and references specific to each volcano that can be
- 2239 found in section 3 and the supplementary material.

2240

- 2241 (Single column)
- 2242 Figure 3: Representative cartoons for the two different eruptive regimes that are
- 2243 identified in this review; (a) Episodic behaviour, where the duration a volcano
- 2244 remains in an eruptive state is proportionally much shorter that the duration it
- 2245 remains in non-eruptive state. Degassing is temporally correlated with eruptive
- 2246 activity, and the regime is characterised by periods of no eruptive in which
- 2247 degassing is negligible, which we define as inter-eruptive repose; (b) Persistent

- behaviour, where the duration a volcano remains in an eruptive state is
- proportionally similar to the duration it remains in non-eruptive state. Degassing is
- 2250 not necessarily temporally correlated with eruptive activity, and the regime is
- characterised by periods of no eruptive in which degassing is continuous and
- sustained, which we define as intra-eruptive repose. (c) A third mixed regime is
- characterised to identify how a volcano can exhibit both episodic and persistent
- behaviour in its eruptive record.

2255 2256

- (Double column)
- Figure 4: A hierarchical construct for historical eruptive activity at dome-building
- volcanoes. The first sub-level of this construct identifies the two different
- behaviours, episodic and persistent. The second sub-level of this construct identifies
- 2260 two different styles of episodic and persistent behaviour that are observed in
- historical records, over identical timescales (i.e. between points a and b). Key
- characteristics for each behaviour are identified in the boxes below each cartoon.

22632264

- 2265 (Double column)
- Figure 5: (a) Episodic behaviour at Augustine between 1970 and 2008, consisting of
- four eruptive episodes lasting months (red lines represent onsets), adapted from
- Power and Lalla, (2010). SO<sub>2</sub> degassing (orange) is temporally correlated with the
- eruptive episodes, as indicated by the data from McGee et al., (2010), overlaid on the
- lower chart. Black bars represent seismicity, which is elevated prior and during
- eruptive episodes; (b) Persistent behavior at Merapi between 1990 and 2006, with
- several phases of dome growth (blue bars) and associated explosions (blue vertical
- 2273 arrows), adapted from Ratdomopurbo et al., (2013). SO<sub>2</sub> degassing (orange) is
- temporally uncorrelated with eruptive activity, as observed by the overlaid data
- between 1992 and 1998. Seismicity is correlated with phases of eruptive activity, as
- indicated by the variation in the cumulative seismic energy (red line).

2277

- 2278 (Single column)
- Figure 6: Estimated effusion rate (blue dots) at Unzen between 1990-1995, from
- Nakada et al. (1999). This is an example of a single eruptive episode at Unzen that
- 2281 lasted 5 years between 1990-1995 (Fig. 2). The latter stages of the eruptive episode
- are characterised by crystal-rich lavas and low effusion rates. During the eruptive
- 2283 episode, however, there are periodic increases in effusion rate, such as in 1993.
- 2284
- 2285 (Single column)
- Figure 7: Estimated extrusion rates (blue dots) for 23 phases of dome growth at
- 2287 Bezymianny volcano between 1993 and 2008, from van Manen et al., (2010). This
- 2288 pattern of activity is an example of a persistent regime, in which frequent periods of
- dome-growth occur, with a consistent long-term extrusion rate. However, the
- intensity and frequency of phases of dome growth can vary. The red dashed line
- 2291 indicates the cumulative extruded volume, in which periods of dome growth and
- repose can be observed.

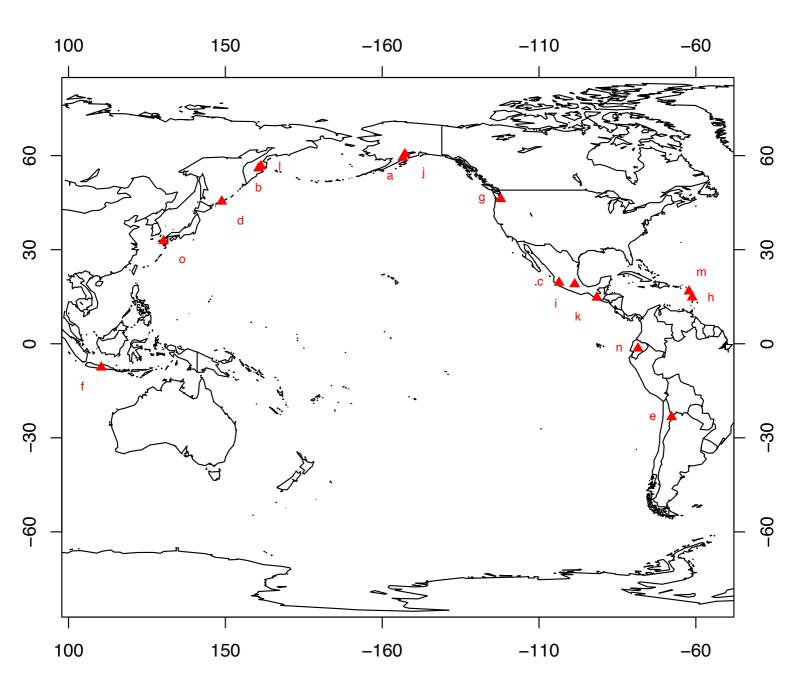
2293

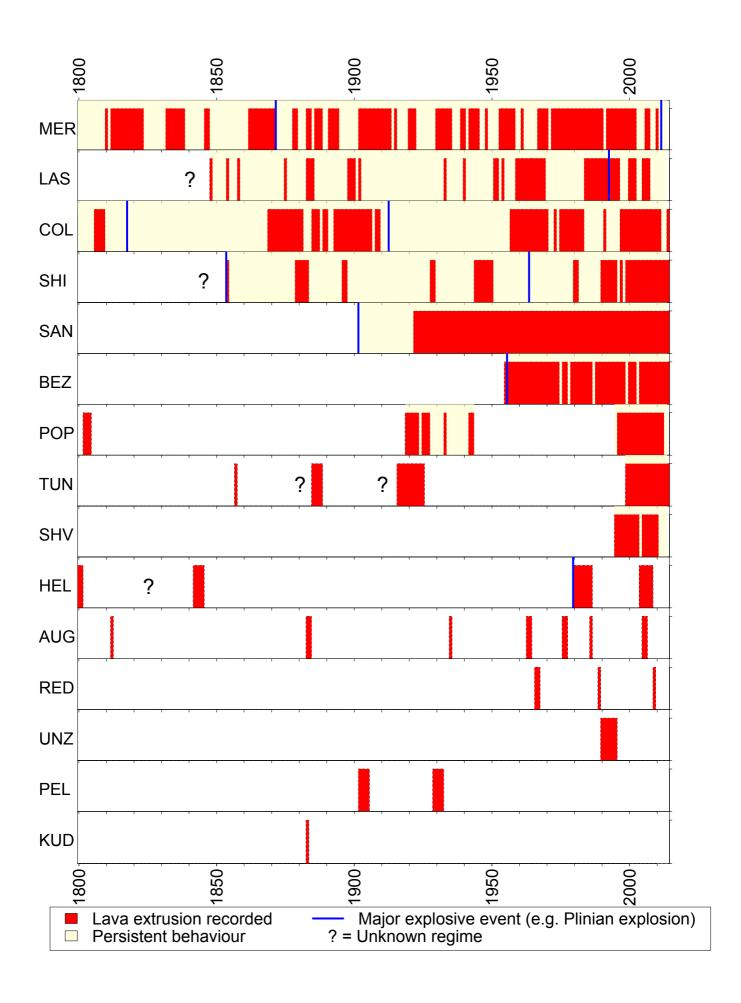
22942295 (Single column)

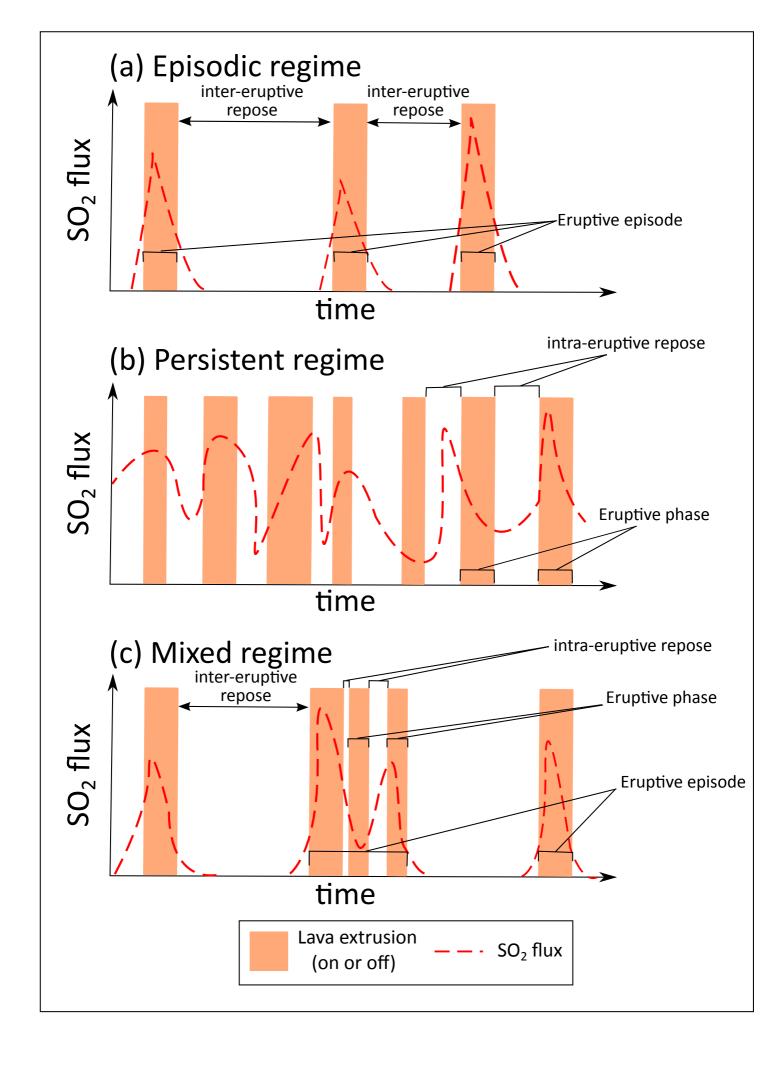
Figure 8: Example of a conceptual model for eruptive activity associated with the shallow chamber paradigm at La Soufrière, Guadeloupe, adapted from Hincks et al. (2014), where geophysical and geochemical observations at the surface are interpreted in terms of shallow crustal magmatic processes.

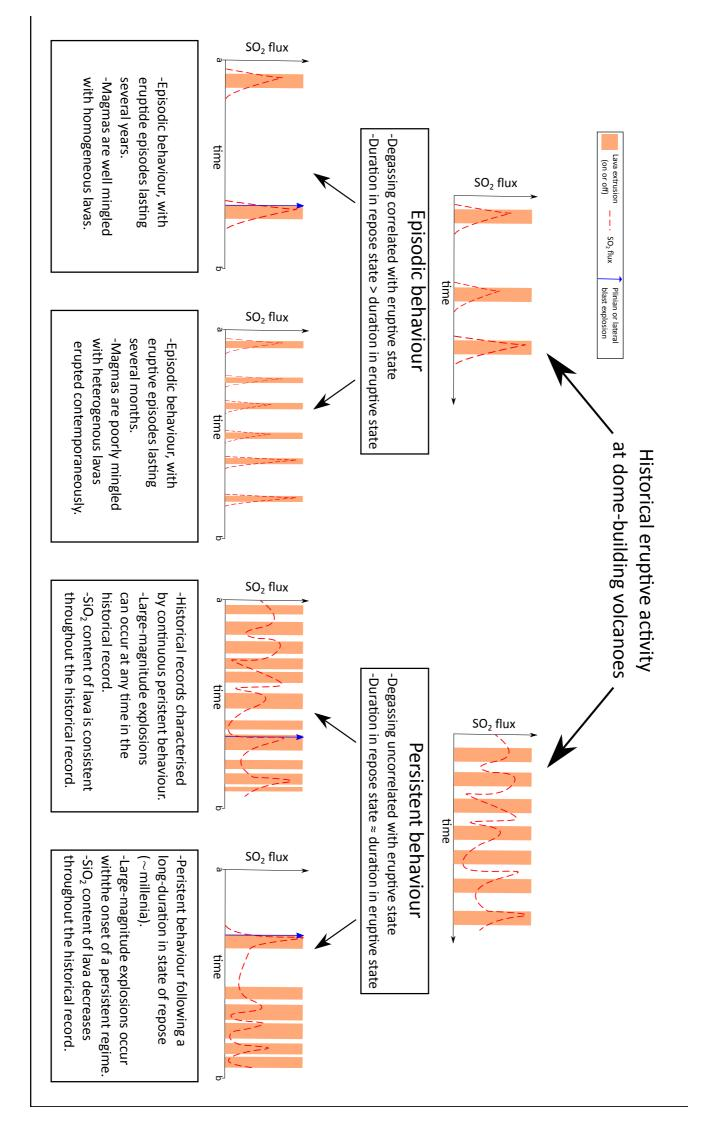
(Single column)

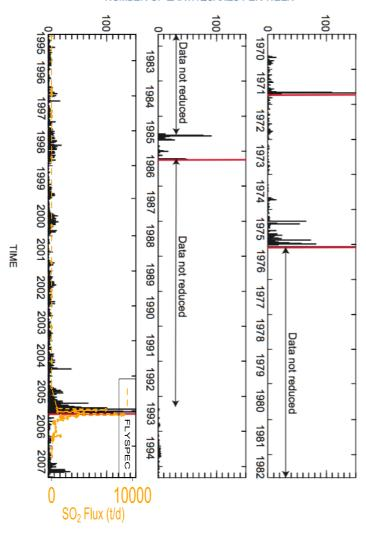
Figure 9: Schematic for the interaction of melt layers in a transcrustal magmatic system at lava dome-building volcanoes. Possible scenarios for eruptive activity and volcanic unrest; (a) complete destabilisation of the tran-scrustal system, involving deeply sourced mafic melts that provide volatiles and heat, resulting in major explosive activity; (b) partial destabilisation of the transcrustal system involving magma stored in shallow crustal regions resulting in effusive and minor explosive activity; (c) partial destabilisation of the magmatic system resulting in volcanic unrest but not eruptive activity. Importantly, this is in no way a true representation of the structure and dimensions of magmatic systems at lava dome-building volcanoes as they are found in subduction zones. Indeed, perpendicular to tectonic plate margins the arc widths of active volcanism are generally very narrow (~5 km or less).



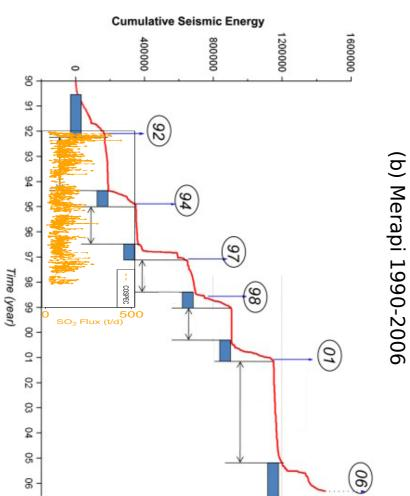


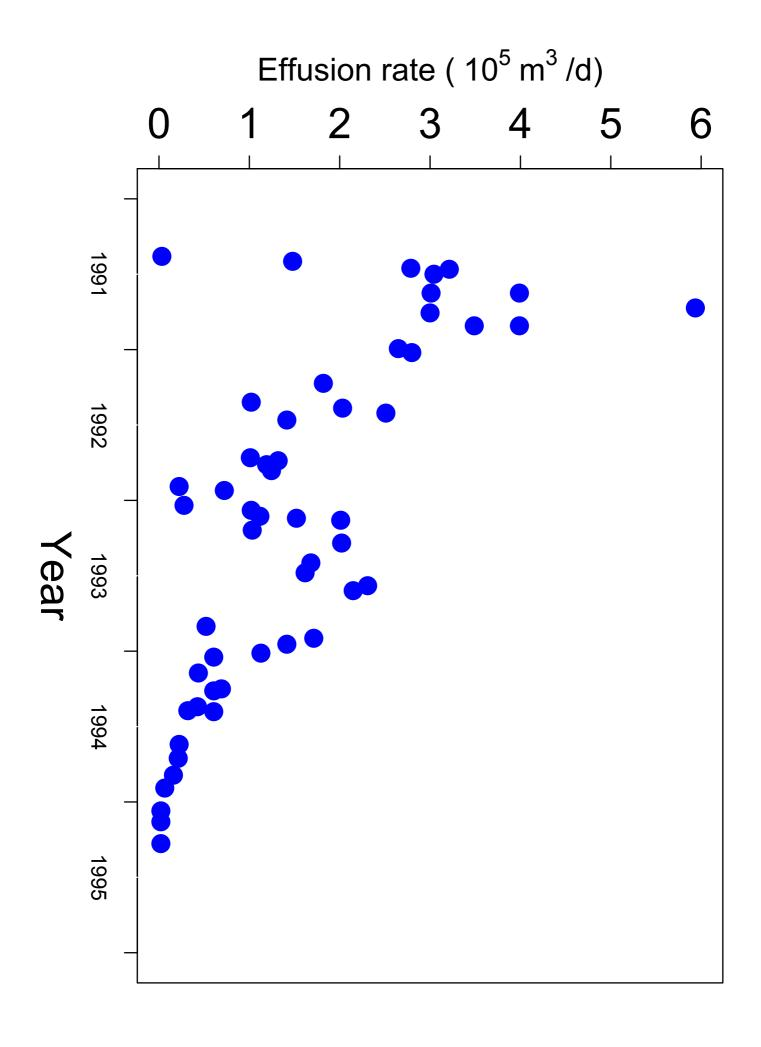






(a) Augustine 1970 - 2008





## Average extrusion rate ( m<sup>3</sup> s<sup>-1</sup> )

