

Population and spatial breeding dynamics of a Critically Endangered Oriental Whitebacked Vulture Gyps bengalensis colony in Sindh Province, Pakistan

Article

Accepted Version

Murn, C. ORCID: https://orcid.org/0000-0003-4064-6060, Saeed, U., Khan, U. and Iqbal, S. (2015) Population and spatial breeding dynamics of a Critically Endangered Oriental White-backed Vulture Gyps bengalensis colony in Sindh Province, Pakistan. Bird Conservation International, 25 (4). pp. 415-425. ISSN 0959-2709 doi: 10.1017/S0959270914000483 Available at https://centaur.reading.ac.uk/82070/

It is advisable to refer to the publisher's version if you intend to cite from the work. See <u>Guidance on citing</u>.

To link to this article DOI: http://dx.doi.org/10.1017/S0959270914000483

Publisher: Cambridge University Press

All outputs in CentAUR are protected by Intellectual Property Rights law, including copyright law. Copyright and IPR is retained by the creators or other copyright holders. Terms and conditions for use of this material are defined in the <u>End User Agreement</u>.



www.reading.ac.uk/centaur

CentAUR

Central Archive at the University of Reading

Reading's research outputs online



Population and spatial breeding dynamics of a Critically Endangered Oriental White-backed Vultures Gyps bengalensis colony in Sindh Province, Pakistan

Journal:	Bird Conservation International
Manuscript ID:	BCI-SC-2014-0054.R2
Manuscript Type:	Short Communication
Date Submitted by the Author:	n/a
Complete List of Authors:	Murn, Campbell; Hawk Conservancy Trust, Conservation & Research Khan, Uzma; WWF Pakistan, Biodiversity Saeed, Uzma; WWF Pakistan, Biodiversity Iqbal, Shahid; WWF Pakistan, Biodiversity
Keywords:	White-backed Vulture, nests, density, clustering

SCHOLARONE[™] Manuscripts

Cambridge University Press

1	Population and spatial breeding dynamics of a Critically Endangered Oriental White-
2	backed Vultures Gyps bengalensis colony in Sindh Province, Pakistan
3	
4	Campbell Murn ^{1,3*} , Uzma Saeed ² , Uzma Khan ² and Shahid Iqbal ²
5	
6	¹ Hawk Conservancy Trust, Andover, Hampshire, SP11 8DY, England
7	² WWF-Pakistan, Ferozepur Road, Lahore, 54600, Pakistan
8	³ Centre for Wildlife Assessment and Conservation, School of Biological Sciences, University
9	of Reading, Reading, Berkshire, RG5 6AS, England
10	*Corresponding author: campbell@hawkconservancy.org
11	
12	Summary
13	The Critically Endangered Oriental White-backed Vulture Gyps bengalensis has declined
14	across most of its range by over 95% since the mid-1990s. The primary cause of the decline
15	and an ongoing threat is the ingestion by vultures of livestock carcasses containing residues
16	of non-steroidal anti-inflammatory drugs, principally diclofenac. Recent surveys in Pakistan
17	during 2010 and 2011 revealed very few vultures or nests, particularly of White-backed
18	Vultures. From 2011 in the Tharparkar District of Sindh Province we monitored a colony of
19	Oriental White-backed Vultures. Between 2011 and 2014 the number of active nests in this
20	colony increased from 11 to 34 while nest density decreased from 13.7 to 9.2 nests km ⁻² ,
21	suggesting that the colony is expanding. We conclude that the rate of increase is being
22	subsidised by immigration, as the population demographics do not support the observed rate
23	of increase in nests. We present the first analysis of spatial breeding dynamics for Oriental
24	White-backed Vultures and describe how a clustered pattern of nest trees in colonies supports
25	a highly clustered pattern of nests. The spatial pattern of nests relies on both the distribution

of trees and the ability of trees to support more than one nest. These results highlight that the preservation of larger nest trees and the sustainable management of timber resources are essential components for the conservation management of this species. We emphasise the high importance of this colony and a nearby Long-billed Vulture *Gyps indicus* colony in this area of Pakistan. Recommended conservation management actions include the continuation of a Vulture Safe Zone established in 2012, measuring breeding success, assessing dispersal and determining the impact of mortality on these populations.

33

```
34 Introduction
```

35

36 Population declines of *Gyps* vulture species across south Asia have been well-documented 37 since they were first reported in 1999 (Prakash 1999; Prakash et al. 2003; Gilbert et al. 2006). 38 As a result of these declines, the Oriental White-backed Vulture *Gyps bengalensis*, Long-39 billed Vulture Gyps indicus and the Slender-billed Vulture Gyps tenuirostris are all listed as 40 Critically Endangered (IUCN 2013). 41 The primary cause of these declines was the ingestion by vultures of livestock carcasses 42 that had been recently treated with non-steroidal anti-inflammatory drugs (NSAIDs), 43 principally diclofenac (Oaks et al. 2004; Green et al. 2004). Since the identification of 44 NSAIDs as the primary cause of vulture declines in south Asia, a range of conservation 45 efforts have focused on the recovery of vulture populations. These have included the banning 46 of veterinary diclofenac (Pain et al. 2008), the establishment of conservation breeding centres 47 (Murn et al. 2008; Bowden et al. 2012), the identification of safe alternative veterinary drugs 48 (Swarup *et al.* 2007), efforts to remove diclofenac from the environment (Swan *et al.* 2006; 49 Cuthbert et al. 2011) and the establishment of Vulture Safe Zones (Chaudhary et al. 2012), 50 which provide 'safe' food for vultures in designated areas and also use advocacy and

51	lobbying to remove diclofenac from veterinary use and subsequently livestock carcasses.
52	There is evidence that these conservation efforts are beginning to be successful, with residues
53	of diclofenac in livestock carcasses having fallen in some areas (Cuthbert et al. 2011). As a
54	result, the rate of population decline for Oriental White-backed Vultures has slowed, and for
55	Long-billed Vultures, reversed (Prakash et al. 2012; Chaudhry et al. 2012).
56	In Pakistan, the Oriental White-backed Vulture has been monitored extensively in some
57	areas, particularly Punjab Province (Gilbert et al. 2006; Gilbert et al. 2007; Arshad et al.
58	2009). The species is known to occur in the southeast (Roberts 1991), but there is relatively
59	little reported information about the species from Sindh Province, in southeast Pakistan.
60	Gilbert et al. (2004) recorded nests in several areas of Sindh, primarily in eastern and
61	northeastern districts, but numbers of nests were low (< 10). The range map for the species
62	(Roberts 1991) does not extend to the far southeast of Sindh, in the Nagarparkar area of
63	Tharparkar District, which is adjacent to the Great Runn of Kutch in the southeastern corner
64	of the province.
65	Through local fieldwork starting in 2009 and during a national survey of vultures in
66	Pakistan in 2011, a small breeding colony of Oriental White-backed Vultures was recorded in
67	the southeast corner of Tharparkar District in Sindh Province. This paper provides the first
68	description of this previously unreported colony of Oriental White-backed Vultures. Based on
69	fieldwork from 2011 to 2014 we describe the population size and associated spatial dynamics
70	of the breeding colony, and discuss the future conservation of this colony.
71	
72	Study area and Methods
73	
74	The study was comind out in the couth sectors comen of Themselver District Sindh Drevince

74 The study was carried out in the southeastern corner of Tharparkar District, Sindh Province,

approximately 10 km northwest of the Kharoonjar Hills (E24° 20' E70° 43') and the town of

Nagarparkar (Figure 1). The region is arid and generally flat with areas of relief characterised
by isolated granite outcrop hills. The loam soils and low rainfall provide for the main landuses of low density perennial livestock grazing and non-irrigated crop fields. Habitat is dry
open scrub with scattered trees characterised by stands of primarily Kandi *Prosopis cineraria*.

81 Figure 1

Annual surveys of the study area were conducted from February 2nd to April 17th 2011, April 82 1st to April 15th 2012, March 1st to March 15th 2013 and January 24th to February 17th 2014. 83 84 Nests were located by thorough searches of the study area, by following flying birds to their 85 roost locations in a 4x4 vehicle at the end of each day and by paying particular attention to 86 areas with larger trees. Local residents were questioned for information about the locations of 87 vulture nests or roosts. For roost sites that were located, numbers of birds were counted on 88 four occasions during the annual survey visits. The number of roosting birds was counted 89 between 15h00 and 18h00 and then again early the following morning at the same roost site. 90 All positions were logged using a hand-held GPS. Nests were recorded as occupied if adults 91 were in attendance or a chick was in the nest, but measures of breeding productivity were not 92 possible because the survey was conducted only once each breeding season. Nest trees were 93 identified with spray-painted numbers to avoid double-counting and for inter-year reference. 94 The height of each nest tree was estimated by eye.

Nest density (nests km⁻²) was calculated each year by dividing the number of nests by their spatial extent (km²), which was determined as the area of a polygon containing all occupied nests. Oriental White-backed Vultures nest in colonies (Roberts 1991) and clusters of nests are a feature of the species (BirdLife International 2001). To assess the spatial pattern of nests and its change between years we calculated the mean nearest-neighbour distance (NND) between all nests each year. However, because more than one breeding pair of White-backed

101 Vultures can nest in the same tree, we calculated two nearest-neighbour metrics: (a) the 102 distance between trees with nests (tree-NND), and (b) the distance between nests (nest-103 NND), using a pre-determined 3 m NND for nests in the same tree. 104 Mean NND (tree or nest) on its own is insufficient to describe differences between spatial 105 point patterns because two point patterns with different characteristics might have the same 106 mean NND. To assess the degree of clustering we calculated the ratio of the geometric mean 107 (GMR) to the arithmetic mean of the squared NND (Brown and Rothery 1993; Murn et al. 108 2013). The maximum value for this statistic (GMR) is unity, where all NNDs are equal. 109 Complete spatial randomness occurs at GMR = 0.5, whilst the minimum GMR value is 110 unbounded. Therefore, increasingly smaller GMR values represent spatial patterns of nests 111 with tighter clustering. We chose this metric because the spatial extent of the nests was 112 discrete and as a result, there were no outlier nests that would have disproportionately 113 affected the GMR. Similarly, the discrete spatial extent of the nests negated the need to 114 account for edge effects – the existence of unknown nests marginally outside the study area – 115 when measuring nearest-neighbour distances because the colony nests were the only nests in 116 the entire study area. We expected mean values for tree-NND and nest-NND to reflect 117 density, such that mean NND would decrease with increasing density and vice versa, but we 118 held no *a priori* assumptions about the degree of nest clustering in relation to nest numbers or 119 density. 120 NND data were transformed where necessary to stabilise variance and checked with 121 Anderson-Darling tests, after which one way ANOVA was used for comparison of NNDs 122 between years. Data that did not conform to parametric assumptions after transformation 123 were subject to Kruskal-Wallis tests. Homogeneity of variance in sample ranks was checked 124 with Levene's test. Tests were performed in Minitab 16. 125

Cambridge University Press

126 **Results**

127

128	Nests were located mainly in Kandi Prosopis cineraria (all nests in 2011 and 2012), but
129	Neem Azadirachta indica (two nests in 2013), Rohida Tecomella undulata and Tamarind
130	Tamarindus indica (one nest each in 2014) were also used. Nest trees were larger than
131	surrounding trees and had a mean height of $11.6 \text{ (SD} \pm 2) \text{ m}$. A maximum of seven nests in
132	one tree was recorded, and this large tree was located within one of the villages in the study
133	area. The distribution of the nests across the four years was dynamic and although it was not
134	possible to identify birds individually, several nests were occupied in each of the four years,
135	whilst new nests were made each year (Figure 2).
136	
137	Figure 2
138	
139	The number of recorded nests increased each year and tripled during the study period (Table
140	1). The marked reduction in density from 2012 to 2013, despite a 40% increase in the number
141	of active nests, reflects the spatial expansion of the colony (Figure 2). The number of trees
142	containing more than one nest increased rapidly from 10.5% of trees in 2011 to 23.5% of
143	trees in 2014, but despite the tree containing seven nests, the mean number of nests per multi-
144	nest tree remained near 2.5 each year (mean = 2.55 nests tree ⁻¹ , range = $2.4 - 2.75$).
145	
146	Table 1
147	
148	The two nearest-neighbour metrics revealed different aspects of the growth of the colony, and

149 neither was correlated with colony area or nest density. Mean tree-NND increased each year

150 and was significantly different between years (One-way ANOVA $F_{3,87} = 2.81$, P = 0.04),

151	possibly reflecting the decreasing density. Mean nest-NND decreased each year (Kruskal-
152	Wallis $H = 11.92$, $P = 0.008$), which is most likely a function of the increasing number of
153	trees with multiple nests. Across all years mean tree-NND was 230 m (\pm SE 28 m) and mean
154	nest-NND was 110 m (±SE 20 m).
155	In each year, the spatial pattern of trees with nests was clustered (GMR < 0.25). But
156	despite increasing numbers of nests, increasing mean tree-NND and decreasing density, the
157	GMR for nest trees remained in the region of 0.20 between 2012 and 2014 (Figure 3).
158	
159	Figure 3
160	
161	Maximum roost counts during each survey period were 39 birds in 2011 (one site located
162	near the active nests), 102 birds in 2013 (two sites) and 145 birds in 2014 (two sites). No
163	roost counts were conducted in 2012. The roost sites were in the same location each day, and
164	did not change between years. In 2014 the approximate age proportions were 60% adults,
165	14% sub-adults and 25% juveniles. Assuming that 1) one adult of a breeding pair (34 pairs)
166	will remain at an active nest overnight; 2) the other breeding adult (34 birds) joins a
167	communal roost and 3) that non-breeding adults (approximately 54 birds) and immature birds
168	(57 birds) were also part of communal roosts, we estimate that the population of this colony
169	during the 2014 breeding season was approximately 180 individuals. Thus, approximately
170	30% of the adult population are estimated to be non-breeding birds.
171	Nine dead vultures were found between 2011 and 2014 (Table 1), although systematic
172	surveys to locate dead birds were not conducted. The cause of death for these birds could not
173	be established due to advanced decomposition of the bodies.
174	

175 Table 2

177 **Discussion**

178 The nest densities in 2011 and 2012 (Table 1) are comparable with and slightly higher than pre-decline (1980s) densities of 12.2 nests km⁻² recorded in Keoladeo National Park, India 179 (Prakash and Rahmani 1999), higher than pre-decline densities of 2.5 - 5 nests km⁻² reported 180 181 from coastal mangrove areas of southern Bangladesh (Sarker 1987) and approaching the 182 higher densities of 15 nests km⁻² reported for Changa Manga forestry plantation in Punjab 183 Province near Lahore (Gilbert *et al.* 2002). This last population was experiencing rapid 184 decline from diclofenac poisoning during the monitoring period (Gilbert *et al.* 2006), and so 185 nest densities could have been lower than a potential maximum. Apart from differences in 186 habitat (arid Nagarparkar, wetland-dominated Keoladeo, coastal mangroves Sundarbans and 187 forest plantation Changa Manga), the manner in which spatial extent of the breeding areas 188 was calculated and the availability of trees in each study area may provide another 189 explanation for these variations in nest density. Regardless of the reasons for this variation, 190 the nest densities found in our study are within the range of densities reported for a number of 191 different locations prior to, and during, the decline of south Asian vulture populations 192 (Prakash and Rahmani 1999, Sarker 1987, Gilbert et al. 2002). However, none of these 193 densities even remotely approaches historical accounts for this species of 'up to 15 nests in 194 one tree' and 100 nests in a 250m diameter circle (Hume and Oates 1889-1890), although 195 Roberts (1991) describes up to six nests occurring in one tree. 196 Despite an increasing mean tree-NND each year and a moderate level of nest tree 197 clustering (Figure 3), the decreasing mean nest-NND and the increased clustering of nests in 198 a growing breeding population highlights the strong colonial tendencies of this species. In 199 comparison, there are two other tree-nesting *Gyps* vultures, the Slender-billed Vulture and the 200 African White-backed Vulture *Gyps africanus*. We are unaware of any nearest-neighbour

201	analyses for the relatively less-studied Slender-billed Vulture, so a direct comparison is not
202	possible. However the species is reported to nest singly (i.e. one breeding pair per tree) in
203	relatively small colonies of 7 - 8 pairs (BirdLife International 2001) although more than one
204	nest in a tree has been recorded occasionally (Mathews 1918).
205	African White-backed Vultures nest in what have been termed 'loose colonies' (Mundy et
206	al. 1992), usually with only one breeding pair per nest tree. In savanna areas (i.e. not linear
207	riparian nests) a mean NND distance has been reported as 697 m (\pm SD 913 m, n = 217) with
208	a GMR of 0.15 (Murn et al. 2013). Although the mean tree-NND for African White-backed
209	Vultures is significantly higher (T = 6.85, $P < 0.001$) than the Oriental White-backed
210	Vultures in this study, the African species still shows a tendency for clustered nest trees
211	(Figure 3). Given that a tightly-clustered pattern (GMR ~ 0.01) of Oriental White-backed
212	Vulture nests can occur in nest trees that are moderately clustered (GMR \sim 0.20), it is likely
213	that the colonial-nesting and clustering tendencies of this species reflect the sufficient
214	availability of trees large enough to support multiple nests. Although not all trees in a colony
215	will be large enough or of suitable canopy structure to accommodate more than one nest, a
216	characteristic spatial arrangement (i.e. clustering) of nests may occur at a threshold that is
217	related to the availability of suitable trees. For example, Satheesan (1995) reported large (pre-
218	decline) numbers of roosting Oriental White-backed Vultures on very large trees in Agra
219	City, India, but did not record any more than three nests in one tree in the same area.
220	Similarly, in post-decline breeding populations, numbers of nests per tree are still in the range
221	of 1 – 3 (Baral et al. 2005; Roy and Shastri 2013). It is therefore possible that the tight nest-
222	clustering characteristics favoured by this species can be achieved with a relatively small
223	number of nests per tree if the available trees are of a suitable size, structure and spatial
224	pattern (GMR~ 0.2). This may suggest that an optimum level of nest tree clustering exists to
225	support a range of colony sizes and nest densities.

227 Monitoring and conservation implications

228 Despite not being able to assess breeding productivity we do consider that, given the 229 limitations of an annual survey, the number of nests recorded each year was representative of 230 the breeding colony size for two reasons. Firstly, the number of inactive nests was low, 231 suggesting that the number of breeding pairs that started a breeding attempt and failed is also 232 low. Secondly, the survey dates of January to April each year covered the main part of the 233 breeding season; most breeding pairs that did make an attempt would have made nests and 234 been incubating, whilst early breeders would still be either in late stage incubation or with a 235 chick in the nest. 236 Although it is encouraging that the number of recorded nests has tripled since 2011, this is 237 tempered with a slowing of the rate at which the colony is growing (Table 1) and the fact that 238 a number of queries and research priorities remain. Firstly, it is unknown from where the 239 additional breeding birds have arrived. In the absence of additive mortality, Oriental White-240 backed Vultures are generally long-lived birds with an estimated generation time of 16 years 241 (BirdLife International 2014). Using a conservative estimate of birds not reproducing until 242 their fourth year, the increase in the breeding population observed in our study has almost 243 certainly been enhanced by immigration, as the demographics of such a small population with 244 this length of generation time do not support the observed rapid increase in the number of 245 nests. It is also possible however, that following the 2006 ban on veterinary diclofenac, there 246 has been an increasing rate of survival to maturity for age cohorts hatched post-2006, and that 247 these birds are the source of the additional birds. 248 Secondly, the risks and effects of mortality (such as NSAID poisoning) need to be 249 assessed. Although a number of dead birds were found without a concerted search effort, four 250 of the nine birds were of pre-fledging or recently-fledged age, and high mortality in this age

251	group of vultures is not unusual (Mundy et al. 1992). The five dead adults that were found
252	offer more cause for concern, as adult survival is one of the most sensitive demographic
253	parameters for vultures (Oro et al. 2008, Margalida et al. 2014) and suggests that this age-
254	class is potentially still at risk. Even with the goal of complete removal of diclofenac and
255	other harmful non-steroidal anti-inflammatory drugs from the environment, it is possible that
256	residual quantities of diclofenac remain in livestock carcasses and are a threat to vultures.
257	The establishment of a Vulture Safe Zone (VSZ) in the study area in 2012 saw the beginning
258	of a new phase of environmental monitoring and conservation to address this. Across the
259	approximately 8,000 km ² VSZ, a range of activities such as livestock health camps,
260	awareness-raising sessions in villages and consultations with veterinary dispensaries are all
261	aimed at highlighting the risks to vultures from diclofenac and emphasising the need to
262	maintain the ban on its use in livestock.
263	Thirdly, an important next step in the monitoring of this colony is to determine breeding
264	success. Comparing breeding success with pre-decline populations (Prakash 1999) and those
265	that were suffering acute mortality from diclofenac poisoning (Gilbert et al. 2002) could offer
266	an indication of what levels of additive mortality exist for this population. Similarly,
267	comparison of breeding productivity with the nearby colony of Long-billed Vultures
268	(Chaudhry et al. 2012) will be important to see if the colonies are both (or neither) affected
269	by similar rates of mortality.
270	Finally, dispersal behaviour of birds from this population must also be assessed. Oriental
271	White-backed Vultures can range over vast distances (Gilbert et al. 2007), so it is not
272	unlikely that birds may be dispersing across a wide area, in the same way that birds may have
273	arrived to the Nagarparkar colony from adjacent areas such as Gujarat in India.
274	The description of breeding colony spatial dynamics outlined here has important
275	implications for the conservation of Oriental White-backed Vultures, particularly in areas

276 (such as our study area or other arid zone areas) where the number of suitable nest trees may 277 be limited and a lack of suitable trees may limit clustering of nests and hence potential colony 278 size. Large trees in particular should be preserved and protected, whilst conservation 279 management and sustainable harvesting of timber for fuel stock and/or building materials can 280 be focused on smaller trees. Where nest trees do not appear to be a limiting factor, Oriental 281 White-backed Vulture colonies can reach very high numbers such as the 700-800 nests 282 recorded at Changa Manga (Gilbert et al 2002), although the number of multi-nest trees and 283 extent of nest clustering has not been reported for this colony. 284 Based on a recent national survey of vultures (Igbal *et al.* 2011), this colony of Oriental 285 White-backed Vultures is currently the only known extant breeding population in Pakistan, in 286 addition to being previously unreported in the general literature (Roberts 1991, Gilbert et al. 287 2004, Chaudhry et al. 2012). Lending additional importance to our study area is the nearby 288 colony of Long-billed Vultures breeding in the Kharoonjar Hills (Chaudhry et al. 2012), 289 which is the only breeding colony of this species recorded for Pakistan (Roberts 1991). The 290 Vulture Safe Zone in Sindh Province is thus a major step towards the long-term conservation 291 of these two species in the south Asian region. 292 Diclofenac is not the only NSAID that is toxic to vultures - there are other veterinary 293 drugs that represent a threat to vultures such as ketoprofen (Naidoo et al. 2010), aceclofenac 294 (Sharma 2012) and flunixin (Zorrilla *et al.* 2014), which are all still legal and in circulation. 295 In this regard, we support fully the continued development and maintenance of Vulture Safe 296 Zones in south Asia as a means of ongoing progression towards the conservation objective of 297 restoring viable populations of vultures to areas where they once occurred. However, the 298 long-term conservation value of a Vulture Safe Zone will be reduced if there are limited 299 opportunities for vultures to nest in the spatial patterns that optimise the dynamics of their 300 breeding colonies. Based on the results presented here, and in addition to the removal of

- 301 unsafe veterinary drugs, a key component of Vulture Safe Zone work should be the
- 302 preservation of nest tree distributions that can support large colonies of clustered nests of
- 303 Oriental White-backed Vultures.
- 304

305 Acknowledgements

- 306 U.S. Fish and Wildlife Service for a grant enabling establishment of Vulture Safe Zone, the
- 307 Parkar Foundation for continued advocacy and in the Sindh Vulture Safe Zone. A grant from
- 308 the National Birds of Prey Trust helped fund the 2011 national survey and WWF-Pakistan's
- 309 small grants programme supported the 2014 breeding season survey. Muhammad Humza and
- 310 Irfan Ashraf from WWF-Pakistan's GIS laboratory provided mapping support. Antoni
- 311 Margalida and two other reviewers provided feedback that improved the manuscript.
- 312

314

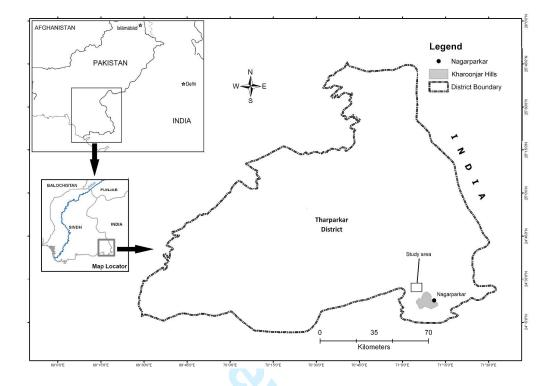
313

References

- Arshad, M., Chaudhry, M. J. I. & Wink, M. (2009). High mortality and sex ratio imbalance in a critically
 declining Oriental White-backed Vulture population (*Gyps bengalensis*) in Pakistan. J. Ornithol. 150: 495 503.
- Baral, N., Gautam, R. & Tamang, B. (2005). Population status and breeding ecology of White-rumped Vulture
 Gyps bengalensis in Rampur Valley, Nepal. *Forktail* 21: 87-91.
- BirdLife International (2014). Species factsheet: *Gyps bengalensis*. Downloaded from <u>www.birdlife.org</u> January
 2014
- Bowden, C. G. R., Prakash, V., Ranade, S., Routh, A., Jakatt, R. D., Cuthbert, R., Rahmani, A. R., Green, R. E.,
 Prakash, N. & Parry-Jones, J. (2012). Conservation breeding for the future release of the critically endangered
 Asian *Gyps* vultures progress of the programme in south Asia and why it is so important. *J.Bombay Nat.Hist.Soc.* 109: 43-45.
- Brown, D., Rothery, P. (1993) *Models in biology: mathematics, statistics and computing*. Chichester: John
 Wiley & Sons.
- Chaudhary, A., Subedi, T. R., Giri, J. B., Baral, H. S., Bidari, B., Subedi, H., Chaudhary, B., Chaudhary, I.,
 Paudel, K. & Cuthbert, R. (2012). Population trends of Critically Endangered *Gyps* vultures in the lowlands of
 Nepal. *Bird Cons. Int.* 22: 270-278.
- Chaudhry, M. J. I., Ogada, D. L., Malik, R. N., Virani, M. Z. & Giovanni, M. D. (2012). First evidence that
 populations of critically endangered Long-billed Vulture *Gyps indicus* in Pakistan have increased following
 the ban of the toxic veterinary drug diclofenac in south Asia. *Bird Conservation International* 22: 389-397.
- 334 Cuthbert, R., Taggart, M. A., Prakash, V., Swarup, D., Suchitra, U., Mateo, R., Chakraborty, S. S., Deori, P. &
- 335 Green, R. E. (2011). Effectiveness of action in India to reduce exposure of *Gyps* vultures to the toxic
- 336 veterinary drug diclofenac. *PLoS ONE* 6: e19069

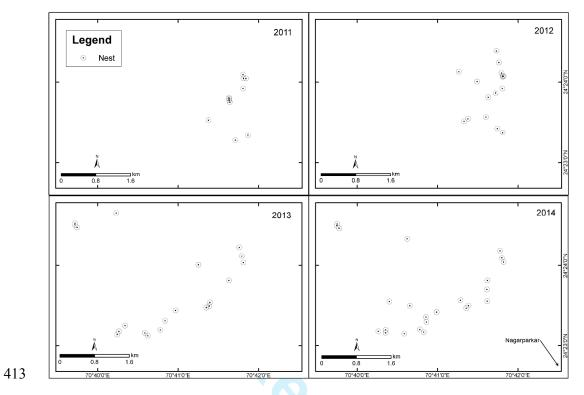
- 337 Gilbert, M., Virani, M. Z., Watson, R. T., Oaks, J. L., Benson, P. C., Khan, A. A., Ahmed, S., Chaudhry, J.,
- Arshad, M., Mahmood, S. & Shah, Q. A. (2002). Breeding and mortallity of Oriental White-backed Vulture
 Gyps bengalensis in Punjab Province, Pakistan. *Bird Cons. Int.* 12: 311-326.
- 340 Gilbert, M., Virani, M. Z., Watson, R. T., Oaks, J. L., Benson, P. C., Khan, A. A., Ahmed, S., Chaudhry, M. J.
- 341 I., Arshad, M., Mahmood, S. & Shah, Q. A. (2004) The status and decline of vultures in the provinces of
- Punjab and Sind, Pakistan: a 2003 update. pp 311-326 in R. D. Chancellor and B.-U. Meyburg, eds. *Raptors Worldwide*. Berlin: World Working Group on Birds of Prey and Owls.
- Gilbert, M., Watson, R. T., Ahmed, S., Asim, M. & Johnson, J. A. (2007). Vulture restaurants and their role in reducing diclofenac exposure in Asian vultures. *Bird Cons. Int.* 17: 63-77.
- 346 Gilbert, M., Watson, R. T., Virani, M. Z., Oaks, J. L., Ahmed, S., Chaudhry, M. J. I., Arshad, M., Mahmood, S.,
- Ali, A. & Khan, A. A. (2006). Rapid population declines and mortality clusters in three Oriental whitebacked
 vulture Gyps bengalensis colonies in Pakistan due to diclofenac poisoning. *Oryx* 40: 388-399.
- 349 Green, R. E., Newton, I., Shultz, S., Cunningham, A. A., Gilbert, M., Pain, D. J. & Prakash, V. (2004).
- Diclofenac poisoning as a cause of vulture population declines across the Indian subcontinent. *J.Appl.Ecol.* 41:
 793-800.
- Hume, A. O., Oates, E. W. (1889) Nests and eggs of Indian birds. London: R. H. Porter.
- Iqbal, S., Khan, U., and Murn, C. (2011). Vulture population and status survey, Pakistan. Unpublished internal
 report. Lahore: WWF-Pakistan. 11 pages.
- 355 IUCN (2013). IUCN Red List of Threatened Species. Version 2012.1. Downloaded from <u>www.iucnredlist.org</u>
 356 January 2014
- Margalidia, A., Colomer, M. A., Oro, D. (2014) Mand-induced activities modify demographic parameters in a
 long-lived species: effects of poisoning and phealth policies. *Ecol. App.* 24: 436-444
- 359 Mathews, W. H. (1918). Note on the Indian Long-billed Vulture. J.Bombay Nat. Hist. Soc. 26: 287
- 360 Mundy, P., Butchart, D., Ledger, J. & Piper, S. (1992) The Vultures of Africa. London: Academic Press.
- Murn, C., Combrink, L., Ronaldson, G. S., Thompson, C. & Botha, A. (2013). Population estimates of three
 vulture species in Kruger National Park, South Africa. *Ostrich* 84: 1-9.
- Murn, C., Khan, U. & Farid, F. (2008). Vulture populations in Pakistan and the *Gyps* Vulture Restoration
 Project. *Vulture News* 58: 35-43.
- Naidoo, V., Wolter, K., Cromarty, D., Diekmann, M., Duncan, N., Meharg, A., Taggart, M. A., Venter, L. &
 Cuthbert, R. (2010). Toxicity of non-steroidal anti-inflammatory drugs to *Gyps* vultures: a new threat from
- 367 ketoprofen. *Biol.Lett.* 6: 339-341.
- 368 Oaks, J. L., Gilbert, M., Virani, M. Z., Watson, R. T., Meteyer, C. U., Rideout, B. A., Shivaprasad, H. L.,
- Ahmed, S., Chaudhry, M. J. I., Arshad, M., Mahmood, S., Ali, A. & Khan, A. A. (2004). Diclofenac residues
 as the cause of vulture population decline in Pakistan. *Nature* 427: 630-633.
- Oro, D., Margalida, A., Carrete, M., Heredia, R. & Donázar, J. A. (2008). Testing the goodness of
 supplementary feeding to enhance population viability in an endangered vulture. *PLoS ONE* 3(12): e4084
- Pain, D. J., Bowden, C. G. R., Cunningham, A. A., Cuthbert, R., Das, D., Gilbert, M., Jakati, R., Jhala, Y.,
- 374 Khan, A. A., Naidoo, V., Oaks, J. L., Parry-Jones, J., Prakash, V., Rahmani, A., Ranade, S., Baral, H. S.,
- 375 Senacha, K. R., Saravanan, S., Shah, N., Swan, G., Swarup, D., Taggart, M. A., Watson, R. T., Virani, M. Z.,
- Wolter, K. & Green, R. E. (2008). The race to prevent the extinction of South Asian vultures. *Bird Cons. Int.*18: S30-S48.
- 378 Prakash, V. (1999). Status of vultures in Keoladeo National Park, Bharatpur, Rajasthan, with special reference

- to population crash in Gyps species. *J.Bombay Nat.Hist.Soc.* 96: 365-378.
- Prakash, V., Bishwakarma, M. C., Chaudhary, A., Cuthbert, R., Dave, R., Kulkarni, M., Kumar, S., Paudel, K.,
 Ranade, S., Shringarpure, R. & Green, R. E. (2012). The population decline of *Gyps* vultures in India and
- 382 Nepal has slowed since the veterinary use of diclofenac was banned. *PLoS ONE* 7: e49118
- Prakash, V., Pain, D. J., Cunningham, A. A., Donald, P. F., Prakash, N., Verma, A., Gargi, R., Sivakumar, S. &
 Rahmani, A. R. (2003). Catastrophic collapse of Indian white-backed Gyps bengalensis and long-billed Gyps
 indicus vulture populations. *Biol. Conserv.* 109: 381-390.
- Prakash, V., Rahmani, A. R. (1999). Notes about the decline of Indian vultures, with particular reference to
 Keoladeo National Park. *Vulture News* 41: 6-13.
- Roberts, T. J. (1991) *The birds of Pakistan: Volume 1: Regional Studies and Non-Passeriformes*. Karachi:
 Oxford University Press.
- Roy, A., Shastri, K. (2013). Nesting of the White-rumped Vulture *Gyps bengalensis* in Orchha Wildlife
 Sanctuary, Madhya Pradesh, India. *J.Bombay Nat.Hist.Soc.* 110: 6
- 392 Sarker, S. U. (1987). The Indian Whitebacked Vulture in the Sundarbans, Bangladesh. *Vulture News* 18: 8-14.
- Satheesan, S. M. (1995). Roost and nest trees preferred by Indian Whitebacked Vultures *Pseudogyps bengalensis* in Agra city and environs. *Vulture News* 32: 3-9.
- Sharma, P. (2012). Aceclofenac as a potential threat to critically endangered vultures in India: a review.
 J.Raptor Res. 46: 314-318.
- 397 Swan, G., Naidoo, V., Cuthbert, R., Green, R. E., Pain, D. J., Swarup, D., Prakash, V., Taggart, M., Bekker, L.,
- Das, D., Diekmann, J., Diekmann, M., Killian, E., Meharg, A., Patra, R. C., Saini, M. & Wolter, K. (2006).
 Removing the threat of diclofenac to critically endangered Asian vultures. *PLoS Biol.* 4: 395-402.
- Swarup, D., Patra, R. C., Prakash, V., Cuthbert, R., Das, D., Avari, P., Pain, D. J., Green, R. E., Sharma, A. K.,
 Saini, M., Das, D. & Taggart, M. (2007). Safety of meloxicam to critically endangered *Gyps* vultures and
 other scavenging birds in India. *Anim.Conserv.* 10: 192-198.
- 403
- Zorrillia, I., Martinez, R., Taggart, M. A. & Richards, N. (2014) Suspected flunixin poisoning of a wild Eurasian
 Griffon Vulture in Spain. *Cons. Biol.* doi: 10.1111/cobi.12417
- 406





412





415 Province, Pakistan.

416

Cambridge University Press

417 **Table 1:** Number of nests and some spatial characteristics of an Oriental White-backed Vulture *Gyps*

418 *bengalensis* colony in Tharparkar District, Sindh, Pakistan.419

Year Number Colony Density (nests Mean NND* Mean NND* Number of of nests area km⁻²) (±SD) - Tree (±SD) - Nest multi-nest trees (km^2) (meters) (meters) (max nests per tree) 2011 11 0.8 13.75 157 (± 182) 157 (± 182) 0 2012 19 1.4 13.6 $159 (\pm 137)$ $147 (\pm 146)$ 2(3) 2013 27 8.0 3.4 256 (± 278) 136 (± 278) 5(4) 2014 34 3.7 9.2 271 (± 329) 56 (± 94) 8(7)

420 *Nearest-neighbour distance

421

422

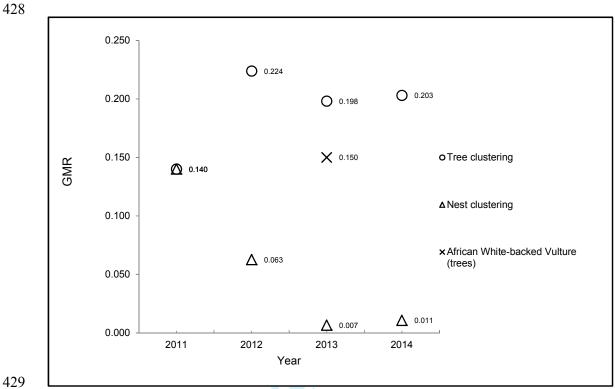
423 Table 2: Details of dead vultures found during breeding colony surveys of Oriental White-backed Vultures

424 *Gyps bengalensis* in Tharparkar District, Sindh, Pakistan.
 425

- 10 14 4	Remains	Age	Found
5/2/11	Desiccated carcass	Adult	Hanging from tree
19/2/11	Feather remains	Adult	On the ground
6/3/13	Desiccated carcass	Pre-fledged nestling	Ground below nest tree
6/3/13	Desiccated carcass	Pre-fledged nestling	Ground below nest tree
5/3/13	Partial remains	Pre-fledged nestling	In nest
5/3/13	Desiccated carcass	Juvenile	On the ground
6/3/13	Desiccated carcass	Adult	In nest
6/3/13	Partial remains	Adult	In nest
7/2/14	Desiccated carcass	Adult	Ground below nest tree

426 427

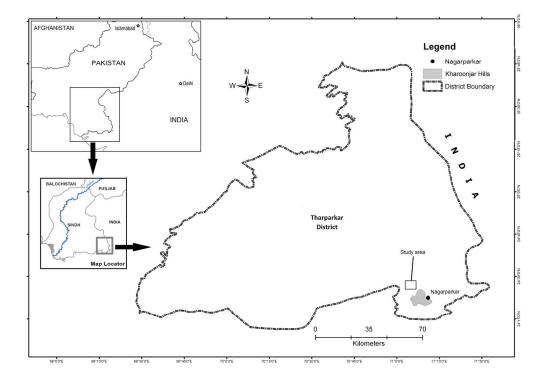
Cambridge University Press



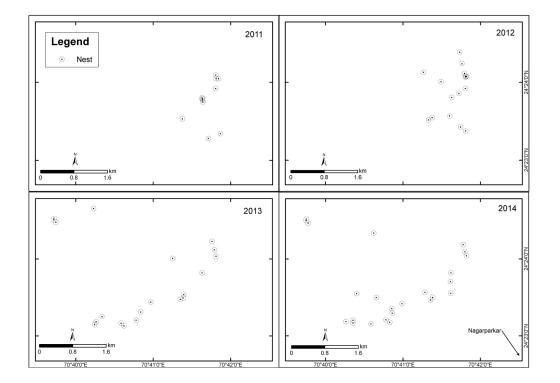
430 Figure 3: Spatial dynamics of an Oriental White-backed Vulture breeding colony over four years. The 431 clustering characteristics of nest trees and nests are analysed as spatial point patterns. GMR is the extent of 432

clustering; lower values occur with tighter clustering of a spatial point pattern. A similar tree-nesting vulture 433 species, the African White-backed Vulture Gyps africanus, is provided for comparison.

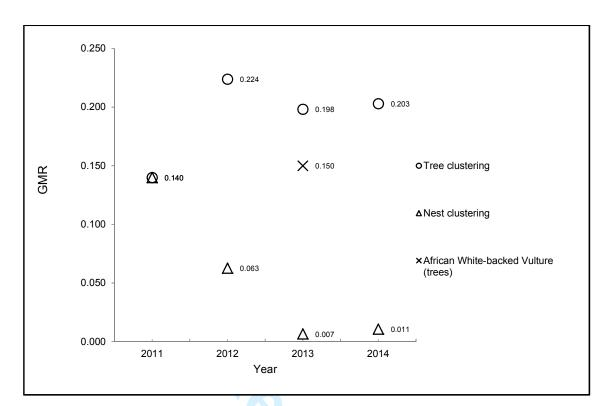
434 435

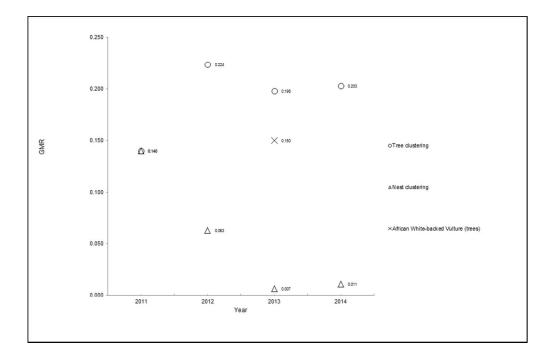


210x148mm (300 x 300 DPI)



209x148mm (300 x 300 DPI)





259x169mm (96 x 96 DPI)