

# Mapania sapuaniana (Cyperaceae), a new sedge species from Sarawak

Article

Published Version

Creative Commons: Attribution-Noncommercial-No Derivative Works 3.0

Shabdin, Z., Culham, A. ORCID: https://orcid.org/0000-0002-7440-0133, Simpson, D. A. and Meekiong, K. (2013) Mapania sapuaniana (Cyperaceae), a new sedge species from Sarawak. Blumea, 58 (1). pp. 45-48. ISSN 0006-5196 doi: 10.3767/000651913X671281 Available at https://centaur.reading.ac.uk/34997/

It is advisable to refer to the publisher's version if you intend to cite from the work. See Guidance on citing.

To link to this article DOI: http://dx.doi.org/10.3767/000651913X671281

Publisher: National Herbarium of the Netherlands

All outputs in CentAUR are protected by Intellectual Property Rights law, including copyright law. Copyright and IPR is retained by the creators or other copyright holders. Terms and conditions for use of this material are defined in the <a href="End User Agreement">End User Agreement</a>.

www.reading.ac.uk/centaur

CentAUR



## Central Archive at the University of Reading Reading's research outputs online



### Mapania sapuaniana (Cyperaceae), a new sedge species from Sarawak

Z. Shabdin<sup>1,3</sup>, A. Culham<sup>1</sup>, D.A. Simpson<sup>2</sup>, K. Meekiong<sup>3</sup>

#### Key words

Borneo Cyperaceae Mapania Sarawak taxonomy **Abstract** *Mapania sapuaniana*, a spectacular new sedge species from Lanjak Entimau, Sarawak, is described and illustrated. It is closely related to *M. richardsii* and *M. borneensis* but differs in having broad leaves with a distinct pseudopetiole, reddish purple or maroon coloration on the underside of the leaf and petiole and an inflorescence composed of several spikes.

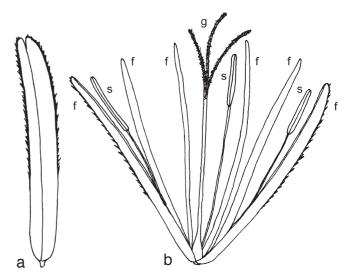
Published on 26 July 2013

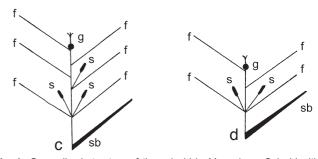
#### INTRODUCTION

Mapania Aubl. is a pantropical genus previously thought to comprise 84 species (Govaerts et al. 2007). Borneo and Peninsular Malaysia are considered to be centres of diversity for the genus with 25 and 16 species recorded, respectively (Simpson 1992). The genus is poorly known and includes many narrowly endemic species. There is little information on pollination biology and chromosome numbers and record of the morphological variation within the genus is rather limited (Meekiong et al. 2009). About 50 % of the species recorded for Borneo are endemic (Simpson 1992). However, there is still much to be learn about this genus, particularly from Borneo. The number of species may increase as more remote areas become accessible in Sabah and Sarawak (Shabdin et al. In press).

Mapania species are problematic to identify, due to the lack of good discontinuous morphological characters. Asian species, especially, show a wide range of morphological variation, where the appearance of the whole inflorescence changes as it matures, although individual structures remain constant in shape and size (Simpson 1992). Flowering and fruiting material is often essential for identification and requires dissection to enable the taxonomically important structures to be seen. Regardless of the morphological problems that occur in Mapania, their highly reduced inflorescence structure has led to differing interpretations and uncertain homologies (Muasya et al. 1998). Interpretation of the basic reproductive unit is difficult for all the genera within the tribe *Hypolytreae*, including *Mapania*. Various interpretations have been given (Simpson 1992, Bruhl 1995, Goetghebeur 1998) and we follow that of Simpson (1992), i.e. a basic inflorescence unit with a highly contracted axis giving rise to a pseudanthium, with the axis supporting several floral bracts (4-7 in Mapania) of which some or all have male flowers, the whole unit being surmounted by a bractless, apparently terminal female flower (Fig. 1).

Lanjak Entimau Protected Forest (LEPF) was constituted as a Wildlife Sanctuary in 1983 (Soepadmo & Chai 2000). The sanctuary comprises an area of 187 000 hectares that is adjacent to the border with Indonesia, and situated within Sri Aman, Sibu, Sarikei and Kapit divisions. Based on specimens from several herbaria (SAR, SING and K), only five species





**Fig. 1** Generalised structure of the spicoid in *Mapania*. a. Spicoid with lowest two floral bracts unseparated; b. spicoid with lowest two floral bracts separated; c, d. schematic diagrams to interpret the structure of a spicoid with six and four floral bracts, respectively (axis exaggerated). sb = spicoid bract; f = floral bract; s = staminate flowers (stamens); g = pistillate flower (gynoecium). From Simpson (1992: 12).

© 2013 Naturalis Biodiversity Center

You are free to share - to copy, distribute and transmit the work, under the following conditions:

Attribution: You must attribute the work in the manner specified by the author or licensor (but not in any way that suggests that they endorse you or your use of the work).

Non-commercial: You may not use this work for commercial purposes. No derivative works: You may not alter, transform, or build upon this work

For any reuse or distribution, you must make clear to others the license terms of this work, which can be found at http://creativecommons.org/licenses/by-nc-nd/3.0/legalcode. Any of the above conditions can be waived if you get permission from the copyright holder. Nothing in this license impairs or restricts the author's moral rights.

<sup>&</sup>lt;sup>1</sup> Centre for Plant Diversity and Systematics, School of Biological Sciences, University of Reading, Reading RG6 6AS, UK.

<sup>&</sup>lt;sup>2</sup> Royal Botanic Gardens, Kew, Richmond, Surrey, TW9 3AB, UK; corresponding author e-mail: D.Simpson@kew.org.

<sup>&</sup>lt;sup>3</sup> Department of Plant Science and Environmental Ecology, Faculty of Resource Science Technology, Universiti Malaysia Sarawak, 94300 Kota Samarahan, Sarawak, Malaysia.

46 Blumea – Volume 58 / 1, 2013

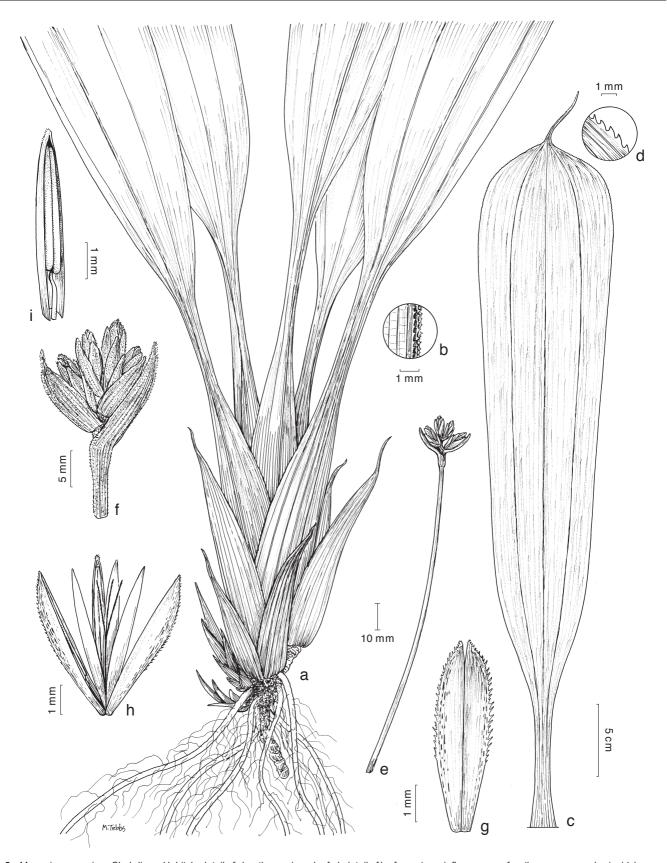


Fig. 2 Mapania sapuaniana Shabdin. a. Habit; b. detail of sheath margin; c. leaf; d. detail of leaf margin; e. inflorescence; f. spike; g. unopened spicoid; h. open spicoid; i. floral bract and stamen (all: Kalu et al. MK1801, RNG). — Drawn by Margaret Tebbs.

(*M. cuspidata* (Miq.) Uittien, *M. latifolia* Uittien, *M. meditensis* D.A.Simpson, *M. monostachya* Uittien and *M. palustris* (Hassk. ex Steud.) Fern.-Vill.) were known from this area. However, a recent expedition by Meekiong et al. (2009) found several species previously unreported from this area, including *M. enodis* (Miq.) C.B.Clarke, *M. longiflora* C.B.Clarke, *M. obscuriflora* D.A.Simpson, *M. richardsii* Uittien and *M. sumatrana* (Miq.)

Benth., as well as the five previously reported. In addition material was found that did not match any currently recognised species based on morphology. This is recognised here as a new species on the basis of a unique combination of morphological features: broad leaves with a distinct pseudopetiole and an inflorescence composed of several spikes, and reddish purple or maroon coloration on the lower leaf surface and petiole. We



**Fig. 3** *Mapania sapuaniana* Shabdin. a. Plant in habitat; b. base of plant showing inflorescences; c. close up inflorescence. — Photos by K. Meekiong.

therefore describe this species based on the morphological / taxonomic species concept (Cronquist 1978).

#### **TAXONOMY**

#### Mapania sapuaniana Shabdin, sp. nov. — Fig. 2, 3

Similar to *M. richardsii* except leaf-blade oblong, 7–10.5 cm wide, with a distinct pseudopetiole between leaf-blade and sheath. Also similar to *M. borneensis* Merr. but leaf-blade 7–10.5 cm wide and inflorescence with more than 1 spike. — Typus: *Meekiong Kalu et al. MK1801* (holo SAR; iso HUMS, K, RNG), Borneo, Malaysia, Sarawak, Kapit Division, Lanjak Entimau Wildlife Sanctuary, Sungai Joh, c. 140 m alt., 27 Mar. 2009.

Etymology. The specific epithet honours Haji Sapuan, Senior Deputy Director of the Sarawak Forestry Department for his excellent endeavour in leading the 2008 Lanjak Entimau Scientific Expedition.

Moderately robust to robust, shortly rhizomatous perennial; rhizome 2–3 cm long. Cataphylls elliptic to lanceolate, 5.5–13 by 3–5 mm. *Culms* several, erect, lateral, 5–15 by 0.2 cm, glabrous, maroon or dark purplish red. *Leaves* basal, up to 55 cm long; leaf-blade oblong, 13–38 by 7–10.5 cm, apex abruptly narrowed and auriculate with narrow tip of 2–3 cm long, base gradually narrowed into a short pseudopetiole which widens again into the sheath, coriaceous to subcoriaceous, papery when dried, upper surface yellowish green and shiny, lower surface reddish purple with maroon nerves (in living material), 3-nerved, secondary nerves distinct, flat in cross-section, margins entire to scabrid near apex; pseudopetiole 10–16 by 1.5–3 cm; sheath oblong-lanceolate, 4.5–8 by 0.6–1.6 cm, apex very gradually narrowed, coriaceous, reddish green to maroon with minute blackish stripes. *Involucral bracts* several, glumaceous,

48 Blumea – Volume 58 / 1, 2013

ovate-lanceolate, 8–10 by 5–7 mm, apex acute or nearly blunt, basal bract shorter, acute, maroon or purplish red, coriaceous, glabrous, nerves distinct. *Inflorescences* terminal on lateral culms from rhizomes or axil of basal-most leaves, 2–3, composed of 3–5 distinct spikes; spike elliptic, 8–11 by 5–8 mm, apex obtuse, maroon to purplish red; spicoid bracts ovate, 3–7 by 2–3.5 mm, obtuse, coriaceous to subcoriaceous, maroon or purplish red, glabrous, midrib green; floral bracts 6, free, lowest 2 bracts ovate or linear-oblong, 5.5–6 by 0.5–1 mm, acute, maroon or purplish red, keeled, wingless, hispid, upper bracts linear-lanceolate, 5–6 mm long, flat to  $\pm$  keeled, glabrous; staminate flowers 3 per spicoid, anthers linear, whitish, 2–2.5 mm long; stigma branches 3; style 4 mm long. *Fruit* not known.

Distribution — Borneo, Sarawak, Kapit Division.

Habitat — Lowland mixed dipterocarp forest along streamsides, on wet slopes and on rocky slopes in pockets with thick leaf litter, thriving in deep shade; 140 m.

Conservation status — Currently this species is only recorded by the Joh River, Lanjak Entimau Wildlife Sanctuary (LEWS), Sarawak and is probably endemic to the area, since it has not been found before on several fieldtrips that we have conducted in other places in Sarawak and Peninsular Malaysia. The species occurs in a 1 km² area, with fewer than 100 individuals. Growing localised to this particular area, we therefore believe it to be Vulnerable (VU D2) following the IUCN (2001) Categories and Criteria.

Note — *Mapania richardsii* and *M. borneensis* are the taxa closest to *M. sapuaniana*, differing primarily in leaf size, absence/presence of pseudopetiole and number of spikes per inflorescence.

The three species may be separated using the following key:

**Acknowledgements** We would like to thank the Sarawak Forest Department and the Academy Science Malaysia who have successfully organised the Lanjak Entimau Scientific Expedition, forestry staff and local guides. Appreciation also goes to UNIMAS staff, Prof. dr. Isa Ipor, Prof. dr. Cheksum Tawan, Hidir Marzuki, Sekudan Tedong and Salim Arip for their support.

#### **REFERENCES**

Bruhl JJ. 1995. Sedge genera of the world: relationships and a new classification of the Cyperaceae. Australian Systematic Botany 8: 125–305.

Cronquist A. 1978. Once again, what is a species? In: Knutson LV (ed), Biosystematics in agriculture: 3–20. Allanheld, Osmun & Co, Montclair, NJ. Goetghebeur P. 1998. Cyperaceae. In: Kubitzki K (ed), The families and genera of vascular plants: 141–190. Springer-Verlag, Berlin.

Govaerts R, Simpson DA, Bruhl JJ, Egorova T, Goetghebeur P, Wilson KL. 2007. World checklist of Cyperaceae. Sedges. Royal Botanic Gardens, Kew. IUCN. 2001. IUCN Red List categories and criteria: version 3.1. IUCN Species Survival Commission. IUCN, Gland, Switzerland and Cambridge, UK.

Meekiong K, Shabdin Z, Ipor IB. 2009. Notes on the genus Mapania (Cyperaceae) from Lanjak Entimau. In: Mohamed AM, Ipor IB, Meekiong K, Ampeng A, Sapuan A, Latiff A (eds), Seminar on biodiversity of the Eastern Lanjak Entimau Wildlife Sanctuary: Sarawak's hidden jewel: 105–110.

Muasya AM, Simpson DA, Chase MW, Culham A. 1998. An assessment of suprageneric phylogeny in Cyperaceae using rbcL DNA sequences. Plant Systematics and Evolution 211: 257–271.

Shabdin Z, Culham A, Simpson DA, Meekiong K. In press. Mapania multiflora, a distinctive new species of Cyperaceae from Borneo recognizable on molecular and morphological characters. Kew Bulletin.

Simpson DA. 1992. A revision of the genus Mapania. Royal Botanic Gardens, Kew.

Soepadmo E, Chai PPK. 2000. Development of Lanjak Entimau Wildlife Sanctuary as a totally protected area: Phase I & II – scientific report. Forest Department Sarawak and International Tropical Timber Organisation, Kuching, Sarawak.