

# Teaching and learning in ecology: a horizon scan of emerging challenges and solutions

Article

**Accepted Version** 

Cooke, J., Araya, Y., Bacon, K. L., Bagniewska, J. M., Batty, L. C., Bishop, T. R., Burns, M., Charalambous, M., Daversa, D. R., Dougherty, L. R., Dyson, M., Fisher, A. M., Forman, D., Garcia, C., Harney, E., Hesselberg, T., John, E. A., Knell, R. J., Maseyk, K., Mauchline, A. L. ORCID: https://orcid.org/0000-0003-1168-8552, Peacock, J., Pernetta, A. P., Pritchard, J., Sutherland, W. J., Thomas, R. L., Tigar, B., Wheeler, P., White, R. L., Worsfold, N. T. and Lewis, Z. (2020) Teaching and learning in ecology: a horizon scan of emerging challenges and solutions. Oikos, 130 (1). pp. 15-28. ISSN 0030-1299 doi: https://doi.org/10.1111/oik.07847 Available at https://centaur.reading.ac.uk/93389/

It is advisable to refer to the publisher's version if you intend to cite from the work. See Guidance on citing.

To link to this article DOI: http://dx.doi.org/10.1111/oik.07847

Publisher: Wiley

All outputs in CentAUR are protected by Intellectual Property Rights law,



including copyright law. Copyright and IPR is retained by the creators or other copyright holders. Terms and conditions for use of this material are defined in the <u>End User Agreement</u>.

### www.reading.ac.uk/centaur

#### **CentAUR**

Central Archive at the University of Reading

Reading's research outputs online

## OIKOS

## Teaching and learning in ecology: a horizon scan of emerging challenges and solutions

Journal:	Oikos
Manuscript ID	Draft
Wiley - Manuscript type:	Research
Keywords:	horizon scan, teaching and learning, ecology, global challenges
Abstract:	We currently face significant, anthropogenic, global environmental challenges, and the role of ecologists in mitigating these challenges is arguably more important than ever. Consequently there is an urgent need to recruit and train future generations of ecologists, both those whose main area is ecology, but also those involved in the geological, biological, and environmental sciences.
	Here we present the results of a horizon scanning exercise that identificurrent and future challenges facing the teaching of ecology, through surveys of teachers, students, and employers of ecologists. Key challenges identified were grouped in terms of the perspectives of thre groups: students, for example the increasing disconnect between peop and nature; teachers, for example the challenges associated with teaching the quantitative skills that are inherent to the study of ecologiand society, for example poor societal perceptions of the field of
	In addition to the challenges identified, we propose a number of solutions developed at a workshop by a team of ecology teaching experts, with supporting evidence of their potential to address many of the problems raised. These proposed solutions include developing living labs, teaching students to be ecological entrepreneurs and influencers, embedding skills-based learning and coding in the curriculum, an increased role for learned societies in teaching and learning, and using new technology to enhance fieldwork studies including virtual reality, artificial intelligence and real-time spoken language translation.

SCHOLARONE™ Manuscripts Page 1 of 73 Oikos

#### Teaching and learning in ecology: a horizon scan of emerging

#### challenges and solutions

#### Abstract

sciences.

We currently face significant, anthropogenic, global environmental challenges, and the role of ecologists in mitigating these challenges is arguably more important than ever. Consequently there is an urgent need to recruit and train future generations of ecologists, both those whose main area is ecology, but also those involved in the geological, biological, and environmental

Here we present the results of a horizon scanning exercise that identified current and future challenges facing the teaching of ecology, through surveys of teachers, students, and employers of ecologists. Key challenges identified were grouped in terms of the perspectives of three groups: students, for example the increasing disconnect between people and nature; teachers, for example the challenges associated with teaching the quantitative skills that are inherent to the study of ecology; and society, for example poor societal perceptions of the field of ecology.

In addition to the challenges identified, we propose a number of solutions developed at a workshop by a team of ecology teaching experts, with supporting evidence of their potential to address many of the problems raised. These proposed solutions include developing living labs, teaching students to be ecological entrepreneurs and influencers, embedding skills-based learning and coding in the curriculum, an increased role for learned societies in teaching and learning, and using new technology to enhance fieldwork studies including virtual reality, artificial intelligence and real-time spoken language translation.

Our findings are focused towards UK higher education, but they should be informative for students and teachers of a wide range of educational levels, policy makers, and professional ecologists worldwide.

Keywords: horizon scan, teaching and learning, ecology, global challenges

**Data statement:** We intend to deposit our data in Dryad.

#### <u>Introduction</u>

It is increasingly recognised that we are advancing into 'The Anthropocene' epoch (Crutzen and Stoermer 2000) and facing human-induced environmental challenges on a global scale. Temperatures are rising, species' ranges are changing, the oceans are acidifying, biodiversity is decreasing, and we are losing natural habitat, all at alarming and unprecedented rates (Oliver et al. 2015). The rate of change is causing concerns that life on Earth will not have sufficient time to adapt and that provision of a safe operating space for humanity is a challenge (Rockström et al. 2009). Ecology is the study of organisms and their relationships with other living things as well as their environment and thus ecological expertise is becoming increasingly important to understand the impacts of global change and species loss. Arguably therefore, the recruitment and training of future ecologists is critical, and people with ecological knowledge and a non-traditional suite of skills may also be needed if ecologists are to have an impact beyond academia (European Union 2014, Longhurst et al. 2014).

Despite this, to our knowledge, there has been no attempt to explore the future challenges that face the teaching of ecology as a discipline, and no recent review of the skills requirements for future generations of ecologists. Forecasting challenges is valuable for the prevention and mitigation of potential threats, but also allows the identification of potential

solutions, and indeed opportunities (reviewed in Sutherland and Woodroof 2009). Such an exercise is particularly opportune as we move into the fourth industrial revolution, a time of rapid technological advancement (Maynard et al. 2015). Shifts in teaching and skills provision are expected, based on patterns of past revolutions, such as increased access to higher education through the rise of online distance education, and the development of MOOCs (Massive Open Online Courses) during the third industrial revolution (Penprase 2018). The impact of this 4th revolution is particularly relevant to ecology teaching with shifts to more sustainable industries predicted as a result of understanding product life-cycles and their ecological impact on the environment (Carvalho et al. 2018).

Oikos

Here we present the findings of a horizon scan of learning and teaching in ecology, held in Milton Keynes, UK in 2019. Horizon scanning seeks to investigate what the future might look like in order to attempt to predict changes and challenges that could be mitigated by decision makers and practitioners (e.g. Sutherland et al. 2010, Roy et al. 2014, Antwis et al. 2017, Peyton et al. 2019). We sought to identify the most important challenges that are likely to be faced in teaching and learning in ecology, but also to identify potential solutions and opportunities for students, teachers and employers of ecologists.

#### **Materials and Methods**

We combined information from both the broader ecological community, in addition to those who teach ecology. We used a combination of surveys and workshop discussions to identify future issues and solutions for teaching and learning in ecology (process summarised Figure 1). First, we conducted a two-part Delphi survey; an efficient, inclusive, systematic approach that allows a group of individuals to collectively consider complex problems with reduced social pressure bias (Mukherjee et al. 2015). We sought to contact teachers of ecology at a range of levels, from both formal and informal learning, students of ecology, and employers of

82	ecologists. Each survey was open for four weeks and advertised on Twitter and through
83	targeted emails, asking participants to circulate the link more broadly still. The surveys
84	received ethical approval from The Open University Ethics Committee (HREC/3170/Cooke).
85	
86	In Survey 1 we asked "What do you think are the most important challenges we are likely to
87	face in teaching and learning in ecology, including those associated with the employment of
88	ecology graduates, in the future?" allowing respondents to raise up to 20 issues each. Ninety-
89	seven people completed the survey, responding with nearly 700 issues (demographic data in
90	Table S1 and S2). Three people collated the responses, removing duplicates, and shortening
91	long answers. The remaining 298 responses were grouped into 17 categories, outlined in
92	more detail in the next section. The challenges were associated with (listed here
93	alphabetically):
94	
95	Basic language, numerical and computer skills in students
96	Careers of teachers/lecturers
97	Data handling and analysis, including statistics
98	Disconnect between people and nature
99	Emerging biological challenges (e.g. climate change)
100	Equality and diversity
101	Fieldwork and practical science
102	• Funding
103	Graduate career opportunities
104	Pedagogy and teaching
105	<ul> <li>Political impacts (with Brexit an additional category, here merged)</li> </ul>
106	Provision of graduate capabilities
107	School (primary and secondary) curricula
108	Societal perceptions of ecology

Page 5 of 73 Oikos

• Technology and its use in ecology

University-level issues

We sought to leave subtle differences and perspectives in the responses, and to approximately reflect the volume of responses relating to issues (i.e. if there were  $\sim$ 2% of responses relating to funding for fieldwork, there should be  $\sim$ 2% of issues in the final list relating to funding).

In Survey 2, participants first ranked the categories, and then issues within each category. An option to indicate "I do not think it is important to rank any issues below this line" allowed issue exclusion by respondents. Each category was ranked by 45 to 62 people as not all respondents ranked issues in every category. The purpose of the ranking was to more rigorously determine which issues respondents viewed as most important, but cross-linkages between categories and issues meant few or no issues existed in isolation and hence the result would not form a list which should be tackled in order. Two people then compiled the survey data, providing a set of ranked issues for each main category as well as the overall category rankings (see Figures S1-19).

The ranked data formed the basis for a workshop on May 23<sup>rd</sup>, 2019, which brought ecology teachers together to consider the issues and solutions that could be used to mitigate and address them. Attendees comprised postgraduate students with some experience of teaching ecology and a vested interest in the future of the subject, through to academics with extensive teaching experience. Thirteen UK universities were represented, across all categories typically used to describe UK universities, including Russell Group, pre-92, and post-92; these classifications represent research-focussed institutions, other traditional UK universities, and former technical colleges, respectively. All attendees are named as co-authors on this paper. Although all workshop attendees were based at UK universities, this profile was not

unexpected given engagement required physical attendance at the workshop, and the event was communicated through British Ecological Society channels. However, respondents to the surveys were based in diverse countries, with most continents represented except for Africa (surveys 1 and 2) and Asia (survey 2; Table S1). Indeed, a range of nationalities, backgrounds, experience, and research expertise were represented, and perspectives of non-academics such as schoolteachers and NGO workers were gathered via the surveys (see table S2).

It was decided as a group that three categories "Funding", "Politics" and "Brexit", would not be discussed explicitly in the workshop, as these were addressed in other categories, affected all education, and/or focussed on very immediate issues, and we wished to focus on future ecology-specific challenges. All other categories were discussed, in order to maintain, as much as possible, the breadth of the topics suggested by survey respondents. For each category, self-selecting groups (minimum 4 people) considered the ranked issues, examining if there were many perspectives on few issues, or many issues, and then considered solutions that could address or mitigate the issues, with a focus on the most highly ranked. Each group discussion was facilitated by a member of the British Ecological Society Teaching and Learning Special Interest Group committee, who also kept notes of the discussions. Groups were directed to identify main issues, grouping similar topics or similarly ranked topics where possible, and innovative solutions using new knowledge, technologies, opportunities and tools, for the main issues. Each discussion lasted for 60 minutes and then participants reorganised into different self-selecting groups for the next topic.

The project leads attended parts of each session and collated notes during the workshop. They noted that issues were routinely considered from three main perspectives: student, teacher and society, and therefore we have presented the challenges in these groups, mapped with the original categories under which they were discussed. Perhaps surprisingly, many of the challenges raised and discussed were current, rather than the more futuristic

challenges we had expected. Across the day, solutions that could address multiple challenges emerged, and were brought up in multiple discussion groups. These were identified by the workshop organisers and are reported in the form of an evidence-based forward-thinking essay. Perhaps unsurprisingly there were significant overlaps across both challenges and solutions; these are mapped in Figure 2.

Horizon scans harness the knowledge and thinking of experts to make predictions for the future and therefore innately involve uncertainty. Unlike predictions from mathematical modelling, the qualitative and subjective nature of horizon scans makes providing measures of this uncertainty (including practicality in this case) difficult. Hence, we interrogated the literature and sought to present any existing support for each of the solutions suggested – either with teaching or learning examples or, where that was not available, in work associated with other fields/applications. We considered that this approach would identify where our predictions were ideas resurfacing, those at the forefront of current thinking and application, and those incorporating concepts and technology only in the early stages of development. Through this we sought to provide information to allow ecology teachers to assess the practicality of the proposed for solutions for their given situations.

#### **Challenges**

#### Student challenges

Mapped to: Basic language, numerical and computer skills in students; equality and diversity; graduate career opportunities; disconnect between people and nature; school (primary and secondary) curricula; emerging biological challenges (e.g. climate change); university-level challenges

In recent years there has been broad recognition that there is an increasing disconnect between people, particularly children and young people, and nature (reviewed in Soga and Gaston 2016). Increasingly we live in suburban areas and cities

(https://www.un.org/development/desa/publications/2018-revision-of-world-urbanization-

prospects.html). This, in conjunction with parental fear for child safety (Carver et al. 2010), the rising popularity of sedentary pastimes, and overscheduling of children's lives (Hofferth 2009), means that children and young people are spending less time outdoors (Clements 2004). There is now very limited practical and fieldwork learning in the UK school curricula and, coupled with the disconnect with nature, the lack of experience of ecology may mean that students either do not understand what ecology means, or do not appreciate its value, to the extent of self-excluding from the discipline at a young age.

199

200

201

202

203

204

205

206

207

208

209

210

211

212

213

214

215

216

217

191

192

193

194

195

196

197

198

Even when students do know and understand what ecology is, a perceived lack of jobs in the field may discourage students from studying ecology. This is potentially exacerbated by the increasing focus on graduate income as a measure for ranking the value of degrees, as there is a tendency for ecology jobs to be more poorly paid than those in other bioscience professions. The importance of quantitative skills to the field may also represent a barrier to young people engaging with ecology. Advanced statistics are routinely required to analyse the complex datasets encountered in ecological research (Barraquand et al. 2018), yet it is well documented, in the UK at least, that many bioscience students fear mathematics, and students exhibit a broad range of maths-related abilities, particularly in the first year of their studies (Koenig 2011, 2012). Teaching quantitative skills is therefore a challenge, and concerningly, it can be tempting to remove them from the curriculum in favour of more popular subjects, as these tend to receive more favourable student evaluations (Uttl and Smibert 2017). However, early career ecologists report that more quantitative training in both theoretical and statistical modeling specifically applied to ecological problems, would have been very beneficial for their career (Barraquand et al. 2018), suggesting that efforts in teaching quantitative skills for ecology should be increased rather than decreased. An additional factor reducing engagement with ecology is the lack of diversity in the field, which, like most sciences, is not representative of broader cultural and societal diversity (e.g. Holman et al. 2018, Wanelik et al. 2020). A diverse workforce is perhaps particularly important in ecology, which deals with global issues; practitioners need to have diverse cultural and societal norms to be able to constructively engage with those living on the frontline of where the issues are being played out.

Oikos

Finally, students that decide to study ecology are likely to be increasingly aware of their own impact on the environment, and of purported impacts and biases associated with neocolonialism on research practices (reviewed in Baker et al. 2019). While in the past, higher education institutions have sought to introduce international field trips to attract students to courses (Smith, 2004), in the future there may be a backlash against the current trend for flagship overseas field courses and fieldwork due to the environmental and ethical impacts (e.g. Wynes et al. 2019). This in turn could make it harder to recruit students.

#### Teacher challenges

Mapped to: Fieldwork and practical science; data handling and analysis, including statistics; basic language, numerical and computer skills in students; equality and diversity; careers of teachers/lecturers; pedagogy and teaching; technology and its use in ecology; provision of graduate capabilities; emerging biological challenges (e.g. climate change); university-level challenges

There are significant institutional barriers with potential to impact on-ecology teaching, if they are not already doing so. Although ecology does not necessarily have to be field-based, field work can be an important component. There are conflicting views as to whether there has been a reduction in the amount of field teaching in UK universities in past decades (e.g. Smith 2004, Ashton et al. 2015), or whether it has remained stable (e.g. Mauchline et al. 2013, reviewed in Goulder and Scott 2016). However, given funding challenges and increasing corporatisation (Robertson 2010), there is a risk that university administration and management will consider field-based teaching too expensive in both money and staff time.

Despite field-based teaching often being less costly than laboratory practicals (Fleischner et al. 2017), and invaluable in terms of student skills development (Andrews et al. 2003), student satisfaction (Griset 2010, Hix 2015), bridging the staff-student divide in higher education (Hart et al. 2011) and institutional marketing (Mauchline et al. 2013), ecology educators increasingly struggle to justify field courses to budget holders.

The way in which universities tend to operate can also inhibit the successful and sustainable delivery of ecology learning and teaching. The science of ecology benefits from working across diverse disciplines including mathematics and all sciences, but also the arts and humanities (Likens 1992). The multidisciplinary nature of ecology is highly beneficial to student development and employability (Newing 2010), yet university education is often compartmentalised and modularised, making it progressively difficult to teach across departments and disciplines with a view to multidisciplinarity (Carson 2019). Rigid timetabling across the calendar year can also be problematic; in the UK at least, most teaching occurs between October and April, when biodiversity is least visible and most difficult to identify.

Putting aside the challenges of teaching new ecologists, the current generation of ecology practitioners themselves face problems. Ecology positions tend to be short-term and low-paid contracts (Hance 2017). Many positions require prior experience, and work experience is often unpaid, or in some cases demands payment, which is likely to be impacting on sector retention of personnel, in addition to contributing to low diversity in the discipline (Fournier and Bond 2015, Wanelik et al. 2020). In the age of the UK Research Excellence Framework, and the focus on 'impact' as a measure of scientific quality, there is the potential for significant barriers to progression for university-based ecologists, especially as ecological research is typically long-term in comparison to other STEM disciplines; for example, at least a decade of consistent monitoring is needed to capture statistically significant trends in vertebrate populations (White 2018) and a resulting impact case would take even longer to develop.

Exercises such as the Research Excellence Framework are highly metric-driven, yet for ecology and its sub-disciplines metrics can be poor predictors of scientific quality (Tyler 2018). There is a risk that metric-induced barriers to progression will be further compounded by the UK Teaching Excellence Framework (Whalley 2019) given the additional burden on teachers, and the potential conflict between teaching and research (Perkins 2019).

#### Societal challenges

Mapped to: Emerging biological challenges (e.g. climate change); societal perceptions of ecology; disconnect between people and nature

A key challenge for teaching and learning is how the field of ecology and ecologists are perceived by society. The public likely underestimates the complexity of ecology, a perception exacerbated by documentaries simplifying nature and focussing on the behavioural ecology of charismatic species (Dingwall and Aldridge 2006). Ecologists are often viewed as being 'nice' preservers of harmony (Ladle and Gillson 2009) rather than, for example, climate scientists who are potentially perceived more as activists. The public may be unaware that ecologists are tackling major societal challenges as diverse as disease epidemiology, conservation and population dynamics. Where wider issues related to ecology are discussed in public arenas, there is a focus on negative stories rather than the success stories, a reflection of media appetite for bad rather than good news. In addition, ecologists tend to be unwilling to use strong or polarising language, more commonly used by environmental activists to successfully garner attention (Derville 2005). In part this is because the many sources of variation in complex ecosystems, mean ecological research tends to explain part rather than all sources in any given study.

A related challenge is the long-term nature of ecological research. The public perceive many of the problems that ecologists are trying to address, for example the impacts of climate change, as distant in both time and space (Lorenzoni and Hulme 2009), which can cause a

Page 12 of 73

barrier to engagement and understanding. Similarly, ecologists are comfortable with the uncertainty of science in contrast to the public, and it has been argued that uncertainty can be and has been used by the media to drive a wedge between the scientific and public communities (Zehr 2000). Instances where government policy has publicly ignored ecological studies, such as in the case of the UK badger cull (e.g. <a href="https://www.bbc.co.uk/news/science-environment-39418554">https://www.bbc.co.uk/news/science-environment-39418554</a>), damages societal perceptions of the credibility of ecology.

These challenges, coupled with the perception that ecology careers are limited and poorly paid, and the increasing disconnect between people and nature, both discussed above, suggest that ecology has an image problem. The resultant impact on engagement with the wider society, is in turn likely to be reducing the interest of young people in ecological careers, and encouragement from parents and advisors to pursue them.

#### **Solutions**

The following solutions are not listed in any particular order.

#### Living labs on campus

The living lab approach means taking students out of the classroom and into the local environment, be it natural or artificial habitats close by or on campus. Such environments may already exist, or may be developed specifically for the intention of being a living lab. Examples include the use of campus wetlands to introduce ecological surveying at Mahidol University, Thailand (Sukhontapatipak and Srikosamatara 2012), the development of a student campus stewardship organisation at Cornell University, USA (Krasny and Delia 2015), and the

restoration of a local woodland by students from the Musahi Institute of Technology, Japan (Kobori and Primack 2003).

Oikos

327

328

329

330

331

332

333

334

335

336

337

338

339

340

341

342

343

344

345

346

347

348

349

350

351

325

326

Living labs initially gained traction in the discipline of urban sustainable development (Hossain et al. 2019), but there are increasing calls to utilise such an approach in ecology teaching (e.g. AASHE 2013). This is timely, as many if not all school and university campuses are seeking to make the educational environment more sustainable in line with national calls (e.g. McCoshan and Martin 2012). Living labs offer a multitude of benefits. At pre-school and school level, encouraging children to engage with the natural world in their local area is beneficial to their physical and mental wellbeing (reviewed in Louv 2006), and can also result in a more positive attitude towards conserving it (e.g. Bizerril 2004, Soga et al. 2016). At higher education levels, living labs can be used to engage local wildlife trusts and charities to share their expertise, and to train students in working in an interdisciplinary manner with external stakeholders (e.g. Evans et al. 2015). Active, inquiry-based learning and the gaining of realworld experience help students develop enhanced research and employability skills (Healey 2005, Healey and Jenkins 2009), and such projects can be used to introduce credit-bearing work experience to the curriculum, which has been shown to be beneficial to student development and learning (e.g. Toledano-O'Farrill 2017). Data collected can also contribute towards citizen science projects which can aid in training students to consider robust research methods and data accuracy. Field work in a familiar local environment can increase accessibility and inclusivity, and also helps students build confidence, for resilience in the face of uncertainty of unfamiliar sites, by initiating fieldwork in a familiar setting (Leon-Beck and Dodick 2012). In addition, local sites facilitate fieldwork with a limited or negligible budget (Bacon and Peacock 2016) and still allow the social benefits among peers and staff-student collegiality that develops during fieldwork (Peacock et al. 2018). It is notoriously difficult to collect 'real' data on short, intensive, residential field courses. In contrast, long-term collection of field data from local environs provides the opportunity to generate meaningful scientific data, particularly with involvement across departments and even across institutions. Finally, living labs may help mitigate increasing student concerns about the impacts of travelling for fieldwork on the environment.

At the institutional level, living labs save both money and staff time, and there is also an appreciable reduction in the level of health and safety risks. At society level, the living labs approach can result in positive and sustainable change in the local environment, and can be used to engage the general public in ecological and sustainability initiatives (e.g. Farrell et al. 2015, Steppe et al. 2016).

#### Teacher memberships in professional societies

Benade (2016) argues that while learned and/or professional societies aim to advance their cause through research and dissemination primarily, a closer relationship between academics and practitioners can have mutual benefit. The capacity of ecology professional societies to collate and facilitate communication of new findings and best practice amongst researchers could be extended to better provide accurate, relevant, up-to-date information to teachers. Reciprocal benefits could see learned societies increasing teacher knowledge and confidence in ecological teaching, which should in turn increase the ecology knowledge and skills of students entering further education and/or the workforce. Currently ecology societies vary in their membership offers and provision of resources for teachers, who in turn are often unaware the societies and resources exist.

Tilling (2018) showed that, in English secondary schools, "quantity and quality of ecology fieldwork has been declining in recent decades at a time when the scope, complexity, and interdisciplinarity of ecological science has been growing". Increased cross-sector sharing and collaboration would make the production of teaching materials more efficient, and introduce

an interdisciplinary approach to help address issues of rapidly changing environments. Provision of protocols for ecological experiments appropriate for specific regions (countries) or environments (urban vs rural) are possible, and the rise of distance education using the internet (tutor-supported paid online courses, webinars, Badged Open Courses etc.) could allow efficient delivery for time-poor teachers (Kyriacou 2001). However, to ensure effective use of professional societal resources, memberships likely need to be actively advertised to teachers. Mentorship programs could allow strong and direct connections between ecology researchers and teachers (for example Howitt et al. 2009 and the related Akres et al. 2016), and increase confidence in field trips.

#### Integration of coding

In the modern age, there are many fundamental applications of coding to most fields of biology. In ecology, coding is used, amongst other techniques, to analyse molecular data, model population interactions, and construct phylogenetic pathways, in addition to performing more 'traditional' data analyses (Baker 2017). It is increasingly common for job advertisements to specifically require coding as a skill in candidates (Auker and Barthelmess 2019), and ecology PhD students and post-grads often find subsequent employment using their coding skills in fields in governmental and charitable organisations and departments.

Yet despite coding being fundamental to ecological research, and to students' personal development more broadly (Tu and Johnson 1990), it is still rarely taught in the UK at any level of education (Koenig 2012). It has been suggested that the best way to introduce coding is to start at an early age, preferably at primary school (Flórez et al. 2017). At university level, strategies that have been shown to be effective in teaching coding to beginners include the use of peer-peer assessment (e.g. ArchMiller et al. 2017), the use of blended learning (Cigdem 2015), and the development of automated e-learning and assessment systems to facilitate

student learning with reduced educator input (Alu-Mutka 2005). To foster collaborative approaches, single platform coding across degrees is recommended, with the programme 'R' (Ihaka and Gentleman 1996; R Core Team 2018) in particular gaining traction within ecology (Petchey et al. 2009, Auker and Barthelmess 2019).

410

411

412

413

414

415

416

417

418

406

407

408

409

There are challenges to learning and teaching coding. Like maths, students, and in particular biology students, tend to have a fear of coding (Koenig 2011). Students may quickly become frustrated and lose motivation if they experience repetitive failure, and the fact that there is no 'correct' answer can be difficult for students to come to terms with. Hence to properly integrate coding into curriculum, staff development and/or interdisciplinary teaching will likely be needed to break down barriers to education and facilitate. These approaches above, with early integration and the use of a single platform, could enable the teaching of coding and reduce both student and staff concerns about engaging with maths and coding.

419

420

#### Ecological entrepreneurships

421

422

423

424

425

426

427

428

429

430

431

432

Ecological entrepreneurship involves identifying and translating environmental concerns into actionable solutions which can involve policies, technologies, products and business engagement (Koch-Weser, 2015). Marsden and Smith (2005) provide examples of networks which encourage development in local communities through increased quality (rather than quantity) through sustainable food production and branding which identifies local produce. There is an opportunity to provide ecology students with training - both the ecological knowledge and skills, but also approaches from business - to allow the development and participation in ecological entrepreneurial initiatives. Interdisciplinary ecology projects/assessments and challenge-based learning, and also the integration of other subjects could be included in the current curriculum to equip students with the necessary skills to allow them to incorporate environmental responsibility into businesses (Valeryanovna 2012).

433

Ecology teachers could make use of existing entrepreneurship education programs, at assignment and/or module levels, to equip students to be ecological business participants and drivers of solutions to environmental problems. Categories of ecological entrepreneurs include inventors/pioneers of green technical, policy, and business solutions as well as communicators, forecasters, watchdogs and transformers (Koch-Weser 2015). In this way there is potential more easily employed and integrated into corporate positions and for society to perceive ecology and ecologists as entrepreneurial contributors to solutions.

#### Developing skills-based learning and skills-based degrees

It is now well documented that passive learning in the lecture theatre is not as effective as student-centred active learning (Tanner 2009), and when students can simply web search for information on their mobile phones, there are calls for a more enquiry-based approach to education (Chong 2010). In addition, in this, the age of the fourth industrial revolution, technology is evolving at an ever-increasing pace, skills are increasingly viewed as more valuable than knowledge, and the nature of work is changing. As a result, universities are progressively incorporating skills and employability development into their curricula, utilising more active and flexible learning approaches, and working collaboratively with employers to provide work experience opportunities for students (UUK 2018). Such initiatives are particularly important in ecology teaching. Ecology is inherently interdisciplinary, and, given the rapid manner in which the planet is changing, ecology students need to learn to be adaptable, utilise ever-changing technology, and work in an interdisciplinary manner with diverse stakeholders.

While enquiry-based learning is an effective mode of student learning (Healey 2005), educators are increasingly introducing work-integrated learning into the curriculum, which has been shown to be extremely beneficial to students in terms of employability (Reddan and

Rauchle 2012). Work-integrated learning can encompass a variety of forms including sandwich degrees, placements, internships, and field work, and exposing students to the world of work through such activities can lead to the development of key transferable skills and better preparedness for entry into the workforce (Jackson 2015). Furthermore, encouraging students to reflect on their skills profile and career-readiness as part of a workintegrated learning experience compounds the positive impact of student learning, and assists them in articulating their assets to employers in later life (Manathunga and Lant 2006, Hansen et al. 2018). Enabling students to undertake work-integrated learning as part of, or associated with, the curriculum also enables them to gain valuable work experience without having to undertake unpaid voluntary positions, which are rare, tend to be highly competitive, and can exclude certain groups of students (Fournier and Bond 2015). Related, degree apprenticeships are a relatively new idea in the UK and offer students the opportunity to gain a degree whilst also undertaking on-the-job training (Prospects 2019). However, there are concerns apprenticeships be fund low-skilled that can used to jobs (https://www.bbc.co.uk/news/education-50973579), and thus such courses require careful design. In addition, to date, such apprenticeships tend to be related to biomedical subjects, and have not been adopted by fields such as ecology.

478

479

480

481

482

483

484

461

462

463

464

465

466

467

468

469

470

471

472

473

474

475

476

477

As for the living labs concept discussed above, the introduction of more skills-based and work-integrated learning affords the opportunity for academics and students to work more closely with local ecological organisations. Bringing employer-led learning onto campus, and the introduction of challenge-type activities, would be beneficial for students with respect to skill development and network expansion (Tejedor and Segalas 2018), and input from such organisations would ensure that we are teaching the skills sought by employers.

485

486

487

One of the challenges identified was that the diversity of topics and skills required (both new and traditional) is difficult to fit into an ecology curriculum. One solution to this would be to

offer skills based degrees embedded in a specific field of ecological knowledge (e.g. ecological engineering, ecological microbiology). Such degrees could have the benefit of equipping students with good ecological understanding (or another field), but also well-developed and specific, but transferable skills. Co-teaching of modules in such a degree would allow subject specialists to contribute key concepts and knowledge to students, while their skills would be developed by specialist practitioners. In this way graduates would have in-depth ecological knowledge, but highly developed specific skills, with degrees in science communication (ecology), microbiology (ecology), field studies (ecology), engineering (ecology) or data analysis/science (ecology) as examples.

Oikos

#### Ecological influencers

Researchers are frequently encouraged to do more to communicate with the public, while at the same time, the rise of social media offers a platform for communication that is immediate, accessible, direct and visual, and easily curated. Social media has allowed an explosion of influencers, defined as people who endorse products or ideas associated with a particular identity (Khamis et al. 2017). An increasing societal awareness of environmental and climate change concerns means the public need explanations of complex science issues and accessible information on positive, practical ways to take action and mitigate feelings of climate change anxiety and depression (Moser and Boykoff 2013). Such explanations are perhaps particularly important in this age of distrust of 'experts'. Real behavioural change for action on climate change and ecological preservation is most likely with community involvement (Moser and Pike 2015). Hence there is scope for large impact from ecological influencers recommending products such education resources, behaviours, and experiences associated with ecological awareness, benefits or learning, well supported by research. This will rely on ecologists self-branding, that is, individuals "having a unique selling point, or a

public identity that is singularly charismatic and responsive to the needs and interests of target audiences" (Khamis et al. 2017).

STEM academics as influencers have had a demonstrated impact on other science fields; for example Prof. Brian Cox is credited with increasing interest in particle physics, influencing public debate on science, and recruiting students to physics/science and societal education through unique broadcasts (Manchester REF 2014). Information from authentic and expert endorsers can lead to "internalization and deeper processing of the endorsers message" (Kapitain and Silvera 2016). Ecological influencers have the potential to increase the visibility and societal valuing of ecologists and facilitate the valuing and understanding of both applied and fundamental ecology (Courchamp et al. 2015). Influencing is, however, not without it costs, as it takes substantial time and energy to have an impact. An alternative is for ecologists to engage with existing influencers more effectively, rather than 'reinventing the wheel'.

#### Virtual reality and field trips

Virtual reality is the replacement of the real world with a simulated version, while augmented reality is a simulation enhanced with additional perceptual information. Both technologies have the potential to revolutionise ecology teaching, and indeed have already gained traction, particularly in the geographical sciences (e.g. Bursztyn et al. 2017, Friess et al. 2016). Virtual reality is a tool to complement traditional ecology teaching, both in the classroom and in the field, rather than a replacement, but with potential to increase accessibility and remove some of the barriers associated with field teaching. Virtual resources that can supplement more traditional ecology teaching range from simple virtual guides and resources (reviewed in France et al. 2015), through to fully immersive virtual reality experiences (e.g. Tarng et al. 2015). For example, Markowitz et al. (2018) used a virtual reality underwater experience to teach school and university students about the effects of climate change on seawater acidity.

Using virtual or augmented technologies in teaching has several benefits. In the Markowitz (2018) study, virtual reality resulted in the students developing more positive attitudes about the environment. Student use of digital video technology in the field can develop employability skills (Fuller and France 2016), while virtual or augmented technologies can enable remote fieldwork for students with mobility impairments (e.g. Stokes et al. 2012), or overcome financial barriers to a field course (Cliffe 2017) and allow students an experience of inaccessible locations such the ocean floor (Whitelock 1999). Virtual introductions to field sites pre-field trip can enhance student confidence and allay fears of the unknown. However, while evidence shows benefits of virtual or augmented reality technologies as additional teaching resource to traditional field courses, students suggest that they should not replace them (Spicer and Stratford 2001). It is worth noting that some studies show immersive virtual reality can be detrimental to learning (e.g. Makransky et al. 2017), while others demonstrate no additional benefits to learning compared to non-immersive virtual reality technology (e.g. Moreno and Mayer 2002).

#### Artificial intelligence

Artificial intelligence (AI), defined as the capacity of computers or other machines to exhibit or simulate intelligent behaviour (Oxford English Dictionary), is a burgeoning field. It has many applications for ecology, including the identification of individual animals from video data (eg. Sherley et al. 2010), investigating complex animal behaviours (Kunz and Hemelrijk 2012) and to collate complex information from multiple sources, including feedback loops, to facilitate decision making in natural research management decision making (eg. Liu et al. 2018). Computer programs are already routinely used in both ecology teaching and research to help identify vegetation communities from field data (eg. MATCH and MAVIS facilitate using the National Vegetation Classification system), and online keys aid species identification using

known or available features (eg. EUCLID for Eucalyptus identification), hence using AI in teaching is a logical next step. This scan identified that employers are concerned future graduates should have species identification skills (See supplementary Table/Figure). There is potential to use AI to assist species identification (MacLeod et al. 2010), while teaching the limitations of technology (such as the impressive but imperfect Seek by iNaturalist) will serve to maintain an appreciation for the role and value of traditional species identification skills. For example, in arthropod species identification, the frequent requirement to use minute external or internal morphological traits makes it unlikely that a photo-based AI app identification system could replace human experts.

In addition to using AI to aid in species identification, ecology teaching and learning could benefit from being an early adopting sector of AI to increase capacity to process large numbers of samples or big data sets and facilitate consistency during student research, increasing student satisfaction and also the potential for data publication. Long-term ecological data (such as that collected across multiple student cohorts) is more likely to contribute to ecological theory and policy (Hughes et al. 2017), and the publication of long-term data collected in field teaching has been a persistent and rarely achieved aim, though there are successful models (Bishop et al. 2014).

Ecology teachers, however, are concerned about managing their own knowledge of fast-evolving technology as well as finding space in the curriculum to embed new as well as traditional skills (See Supplementary information table/figure). To embed AI in ecology teaching, communication and cooperation between teachers and machine learning specialists would be essential. This collaboration could in turn contribute to overcoming the major challenges in collaborative aspects of using AI in ecology and environmental sciences more broadly, identified Liu et al. (2018). Given the rise of AI in both ecology and many other sectors (Russell and Norvig 2016), training students in using and developing AI systems will increase

596

597

their employability. Including machine learning specialists in course and curriculum development could serve to form a link between consumers versus producers of technology, as well as facilitate the enhanced employability.

598

#### Real time spoken language translation

600

601

602

603

604

605

606

607

608

609

610

611

612

613

614

615

616

599

A more audacious solution, with less supporting evidence for success but worthy potential, is real time spoken language translation. Technology enabling students to engage with people speaking any language, could reduce language barriers affecting diversity and equality in teaching and learning. Attainment gaps in science are in part due to different language knowledge and skills in students (Lee 2005) and excluding studies in languages other than English introduces large bias (Morrison et al. 2012). Real time spoken language translation technology could benefit field teaching in ecology, where much information is exchanged orally rather than in writing. For field studies in international locations, this technology could also enhance learning by enabling students to hear from all knowledge holders, not just those speaking a common language. For example, the knowledge, perspectives and approaches of traditional and indigenous landowners are recognised as critical for developing effective conservation plans, and language differences between interested parties can be both a barrier and enrich knowledge exchange (Gadgil et al. 1993, Moritz et al. 2015). It could contribute to the decolonisation of ecology and related fields, through improved collaborative relationships. and recognition of these, and reducing assumptions that perpetuate colonial attitudes (Eichhorn et al. 2019)

617

618

619

620

621

This technology, however, is currently far from ready for the applications outlined above, not least for localised, indigenous languages. Text translation is increasingly sophisticated for more common languages, but automated translations from audio still often render problematic results for all languages, as algorithms struggle to include correct punctuation, frequently fail

to recognise uncommon words (including scientific terminology) and cannot interpret speakers with accents on which the program has not been trained (Heer 2019). In addition, for functional real-time language translation, cadence, intonation and expression will need to be incorporated, adding another layer of complexity. However, automated translation is an active area of technological development, and increasingly common in computer programs and social media platforms. Programs are beginning to use artificial intelligence to predict the likelihood of the next spoken word to enable real time translations for widely spoken languages (https://www.technologyreview.com/f/612730/google-assistant-now-comes-with-a-real-time-translator-for-27-languages/). While real-time spoken language translation is currently aspirational for field teaching, it is noteworthy that various forms of translation technologies are already used to increase accessibility for students in STEM, such as speech-to-text and text-to-speech (Lee and Templeton 2008), sonograms (visual displays of sound waves e.g. Huffling et al. 2018) and sonification (audible versions of data e.g. Vines et al. 2019).

#### **Discussion and Conclusions**

The solutions identified during the workshop were a mixture of novel ideas and building on recent innovative approaches participants had encountered. It is noteworthy that supporting evidence for the potential success of the nine solutions was available, due to reports from early adopters of technology and pedagogy, or where ideas have been successfully developed and applied in other fields. For example, *ecological entrepreneurs* is a term already in circulation (for example Koch-Weser 2015), but equipping students with the skills for this role is as yet not part of the ecology curriculum. Similarly, real time translation technology for speech is in development, but its potential to enhance fieldwork learning has not been explored and articulated.

Four of the nine solutions arising from the workshop are linked to advances in technology, and while some of their specific limitations were considered above, there are additional broader issues. Managing privacy and security in e-learning (El-Khatib et al. 2003), as well as archiving and storing digital data properly for the future (Michener and Jones, 2012) are essential. In addition, dependence on technology for field trips where electricity and reception/signal are unreliable or unavailable may limit the use of some proposed solutions. Technology evolves rapidly, hence technological hardware and software can quickly become dated and resourcing new technology may be problematic for some. Encouraging students to bring their own devices is a way of ensuring cohorts have new and updated technology, but this approach can easily introduce inequality among student learning (Afreen 2014). Finally, as noted in the section on virtual reality above, technology should be seen as a tool to complement and enhance traditional skills and techniques, rather than replace them. In short, although technology offers innovative solutions to a wide range of challenges, there are numerous limits surrounding its use about which ecology teachers must not be complacent.

Oikos

The challenges identified comprised a mixture of emerging challenges and persistent challenges for which we as yet have not identified solutions. Although we asked people to predict issues in teaching and learning for the future, we did not constrain this with a particular time scale. As a result, there is some focus on issues of the current and near future. For any future repeats of this horizon scan, additional insight would be gained by specifying the future period, but also by collecting perceptions of the solvability of challenges and priority of solutions. We also appreciate there is a focus on the UK education system reflecting the experiences of the participants. Investing additional effort to diversify respondents to the surveys is recommended as more representation of students and employers, from a broader geographical reach, would also likely provide further perspectives. Nevertheless, we anticipate many of the main issues raised are likely to be global, that our findings will be thought-provoking, and that this manuscript will incite further discussion.

Although horizon scanning has been applied to the environmental science discipline on regional scales (e.g. Shackleton et al. 2011), and to ecology course planning using recent, innovative teaching methods (Nordlund 2016), to our knowledge, this is the first time horizon scanning techniques have been formally applied to the learning and teaching of ecology. The issues raised in both the surveys and the workshop were raised by multiple respondents and attendees, from different backgrounds, institutions, and countries in the case of the surveys, adding confidence that challenges identified represent most people across the sector.

Ecologists worldwide are employing innovative strategies to encourage interest in ecology, maximise student skills development, and improve collaboration across and between educational institutions, and ecological, charitable, and governmental organisations. We have identified ten solutions that addressed issues raised by the broader ecology teaching and learning community, and are supported with evidence of their potential for adoption and further development. In reporting the outcomes of the workshop, the resultant bibliography should form a useful reference list for ecology teachers. We hope that our findings will ignite discussion, and that together we can ensure the health - in all senses of the word - of the future of ecology.

#### References

AASHE (2013) *Promoting sustainable campus landscapes*. Association for the advancement of sustainability in Higher Education; Denver, USA.

700 Afreen R. (2014). Bring your own device (BYOD) in higher education: opportunities and 701 challenges. - International Journal of Emerging Trends & Technology in Computer Science. 702 3: 233-236. 703 704 Akres O, Cavallaro I, Cheng C, Dixon M, Goddard D, Hofbauer T, Mahr S, Mason T, Miskin 705 L, Morgan C, Nettleton E (2016) The Christmas tree project: comparing the effects of five 706 treatments on the health of cut Christmas trees (*Pinus radiata*, Pinaceae). - Australian Journal 707 of Botany. 64: 15-19. 708 709 Ala-Mutka KM (2005) A survey of automated approaches for programming assignments. -710 Computer Science Education. 15: 83-102. 711 712 Andrews J, Kneale P, Sougnez W, Stewart M, Stott T (2003) Carrying out pedagogic research into the constructive alignment of fieldwork. - Planet Special Edition. 5: 51-52. 713 714 715 Antwis RA, Griffiths SM, Harrison XA et al. (2017) Fifty important research questions in 716 microbial ecology. - FEMS Microbiology and Ecology. 93: fix044. 717 718 ArchMiller A, Fieberg J, Walker JD, Holm N (2017) Group peer assessment for summative 719 evaluation in a graduate-level statistics course for ecologists. - Assessment and Evaluation in 720 Higher Education. 42: 1208-1220. 721 722 Ashton PS, Taylor S, Thomas P, Townsend S, Warren J (2015) Save biology field skills from 723 extinction. - BBSI News. 129: 6-7. (Reprinted from Times Higher Education 26 February 2015) 724 725 Auker LA, Barthelmess EL (2019) Teaching R in the undergraduate ecology classroom: 726 approaches, lessons learned, and recommendations. Preprint at

727	https://www.biorxiv.org/content/early/2019/06/11/666768.full.pdf.
728	
729	Bacon KL, Peacock J (2016) Making the most of the university campus for teaching ecology.
730	- New Directions in the Teaching of Physical Sciences. 11: 1.
731	
732	Baker M (2017) Code alert Nature. 541: 563-565.
733	
734	Baker K, Eichhorn MP, Griffiths M (2019) Decolonizing field ecology Biotropica. 51: 288-
735	292.
736	
737	Barraquand F, Ezard TH, Jørgensen PS, Zimmerman N, Chamberlain S, Salguero-Gomez R,
738	Curran TJ, Poisot T (2014) Lack of quantitative training among early-career ecologists: a
739	survey of the problem and potential solutions PeerJ. 2: 285.
740	
741	Bishop TR, Robertson MP, van Rensburg BJ, Parr CL (2014) Elevation-diversity patterns
742	through space and time: ant communities of the Maloti-Drakensberg Mountains of southern
743	Africa Journal of Biogeography. 41: 2256-2268.
744	
745	Bizerril MXA (2004) Children's perceptions of Brazilian Cerrado landscapes and biodiversity.
746	- Journal of Environmental Education. 35: 47-58.
747	
748	Bursztyn N, Walker A, Shelton B, Pederson J (2017) Assessment of student learning using
749	augmented reality Grand Canyon field trips for mobile smart devices Geosphere. 13: 260-
750	268.
751	

752 Carson JT (2019) Blueprints of distress? Why quality assurance frameworks and disciplinary 753 education cannot sustain a 21s-century education. - Teaching in Higher Education. (early 754 access) 755 756 Carvalho N, Chaim O, Cazarini E, Gerolamo M (2018) Manufacturing in the fourth industrial 757 revolution: A positive prospect in sustainable manufacturing. - Procedia Manufacturing. 21: 758 671-678. 759 760 Carver A, Timperio A, Hesketh K, Crawford D (2010) Are children and adolescents less active 761 if parents restrict their physical activity and active transport due to perceived risk? - Social 762 Science and Medicine. 70: 1799-1805. 763 764 Chong EKM (2010) Using blogging to enhance the initiation of students into academic 765 research. - Computers and Education. 55: 798-807. 766 767 Cigdem H (2015) How does self-regulation affect computer-programming achievement in a 768 blended context? - Contemporary Educational Technology. 6: 19-37. 769 770 Clements R (2004) An investigation of the status of outdoor play. - Contemporary Issues in 771 Early Childhood. 5: 68-80. 772 773 Cliffe AD (2017) A review of the benefits and drawbacks to virtual field guides in today's 774 Geoscience higher education environment. - International Journal of Educational Technology 775 in Higher Education. 14: 28. 776 777 Courchamp F, Dunne JA, Le Maho Y, May RM, Thébaud C, Hochberg ME (2015) Fundamental ecology is fundamental. - Trends in Ecology and Evolution. 30: 9-16. 778

779	
780	Crutzen P, Stoermer E (2000) The "Anthropocene." - Global Change Newsletter. 41: 17–18.
781	
782	Derville T (2005) Radical activist tactics: overturning public relations conceptualizations
783	Public Relations Review. 31: 527-533.
784	
785	Dingwall R, Aldridge M (2006) Television wildlife programming as a source of popular scientific
786	information: a case study of evolution Public Understanding of Science. 15: 131-152.
787	
788	Eichhorn MP, Baker K, and Griffiths M (2019) Steps towards decolonising biogeography
789	Frontiers of Biogeography (In press). doi:10.21425/F5FBG44795
790	
791	El-Khatib K, Korba L, Xu Y, Yee G (2003) Privacy and security in e-learning International
792	Journal of Distance Education Technologies (IJDET). 1: 1-19.
793	
794	European Union. European Union and High Level Group on the modernisation of higher
795	education, 2014. Report to the European Commission on new modes of learning and teaching
796	in higher education. Publications Office of the European Union.
797	
798	Evans J, Jones R, Karvonen A, Millard L, Wendler J (2015) Living labs and co-production:
799	university campuses as platforms for sustainability science Current Opinion in
800	Environmental Sustainability. 16: 1-6.
801	
802	Farrell C, Szota C, Arndt SK (2015) Urban plantings: 'living laboratories' for climate change
803	response Trends in Plant Science. 20: 597–599.
804	

805	Fleischner TL, Espinoza RE, Gerrish GA, Greene HW, Wall Kimmerer R, Lacey EA, Pace S,
806	Parrish JK, Swain HM, Trombulak SC, Weisburg S, Winkler DW, Zander L (2017) Teaching
807	biology in the field: importance, challenges, and solutions Bioscience. 67: 558-567.
808	
809	Flórez FB, Casallas R, Hernández M, Reyes A, Restrepo S, Danies G (2017) Changing a
810	generation's way of thinking: teaching computational thinking through programming Review
811	of Educational Research. 87: 834-860.
812	
813	Fournier AMV, Bond AL (2015) Volunteer field technicians are bad for wildlife ecology
814	Wildlife Society Bulletin. 39: 819-821.
815	
816	France D, Whalley WB, Mauchline A, Powell V, Welsh K, Lerczak A, Park J, Bednarz R (2015)
817	Enhancing Fieldwork Learning Using Mobile Technologies. Springer Briefs in Ecology.
818	Springer International Publishing.
819	
820	Friess DA, Oliver GJH, Quak MSY (2016) Incorporating "virtual" and "real world" field trips into
821	introductory geography modules Journal of Geography in Higher Education. 40: 546-564.
822	
823	Fuller IC, France D (2016) Does digital video enhance student learning in field-based
824	experiments and develop graduate attributes beyond the classroom? - Journal of Geography
825	in Higher Education. 40: 193-206.
826	
827	Gadgil M, Berkes F, Folke C (1993) Indigenous knowledge for biodiversity conservation
828	Ambio. 22: 151–6.
829	
830	Goulder R, Scott GW (2016) Conflicting perceptions of the status of field biology and
831	identification skills in UK education Journal of Biological Education, 50: 233-238.

832	
833	Griset OL (2010) Meet us outdoors! A field ecology course to engage all students in exploring
834	environmental issues The Science Teacher. 77: 40-46.
835	
836	Hance J (2017) A rich person's profession? Young conservationists struggle to make it.
837	Mongabay 16 August 2017. (https://news.mongabay.com/2017/08/a-rich-persons-
838	profession-young-conservationists-struggle-to-make-it/)
839	
840	Hansen WD, Scholl JP, Sorensen AE, Fisher KE Klassen JA, Calle L, Kandiklar GS, Kortessis
841	N, Kucera DC, Marias DE, Narango DL, O'Keeffe K, Recart W, Ridolfi E, Shea ME (2018).
842	How do we ensure the future of our discipline is vibrant? Student reflections on careers and
843	culture of ecology Ecosphere. 9: e02099.
844	
845	Hart AG, Stafford R, Goodenough AE (2011) Bridging the lecturer/student divide: The role of
846	residential field courses Bioscience Education. 17: 1-5.
847	
848	Healey M (2005) Linking research and teaching exploring disciplinary spaces and the role of
849	inquiry-based learning. In R. Barnett (Ed.), Reshaping the university: new relationships
850	between research, scholarship and teaching (pp. 67-78). McGraw Hill / Open University Press,
851	Maidenhead, UK.
852	
853	Heer, J. (2019). Agency plus automation: Designing artificial intelligence into interactive
854	systems Proceedings of the National Academy of Sciences. 116: 1844-1850.
855	
856	Hennessy S, Ruthven K, Brindley S (2005) Teacher perspectives on integrating ICT into
857	subject teaching: commitment, constraints, caution, and change Journal of Curriculum
858	Studies. 37: 155-192.

859	
860	Healey M, Jenkins A (2009) Developing undergraduate research and inquiry. The Higher
861	Education Academy; UK.
862	
863	Hix DM (2015) Providing the essential foundation through an experiential learning approach:
864	an intensive field course on forest ecosystems for undergraduate students Journal of
865	Forestry. 113: 484-489.
866	
867	Hofferth SL (2009) Changes in American children's time - 1997 to 2003. Electronic -
868	International Journal of Time Use Research. 6: 26-47.
869	
870	Holman L, Stuart-Fox D, Hauser CE (2018) The gender gap in science: how long until women
871	are equally represented? - PLOS Biology. 16: e2004956.
872	
873	Hossain M, Leminen S, Westerlund M (2019) A systematic review of living lab literature
874	Journal of Cleaner Production. 213: 976-988.
875	
876	Howitt C, Rennie L, Heard M, Yuncken L (2009) The Scientists in Schools Project Teaching
877	Science: The Journal of the Australian Science Teachers Association. 55: 35-38.
878	
879	Huffling LD, Benavides AW, Matthews CE, Compton MV, Kurtts S, Carlone HB (2018)
880	Learning frog calls when you can't hear Studies in Inclusive Education. 36: 165-173.
881	
882	Hughes BB, Beas-Luna R, Barner AK, Brewitt K, Brumbaugh DR, Cerny-Chipman EB, Close
883	SL, Coblentz KE, De Nesnera KL, Drobnitch ST, Figurski JD (2017) Long-term studies
884	contribute disproportionately to ecology and policy BioScience. 67: 271-281.

886	Ihaka R, Gentleman R (1996) R: a language for data analysis and graphics Journal of	
887	Computational and Graphical Statistics. 5: 299-314.	
888		
889	Jackson D (2015) Employability skill development in work-integrated learning: barriers and	
890	best practice Studies in Higher Education. 40: 350-367.	
891		
892	Jacquet JL, Pauly D (2007) The rise of seafood awareness campaigns in an era of collapsing	
893	fisheries Marine Policy. 31: 308-313.	
894		
895	Kapitan S, Silvera DH (2016) From digital media influencers to celebrity endorsers: attributions	
896	drive endorser effectiveness Marketing Letters. 27: 553-567.	
897		
898	Khamis S, Ang L, Welling R (2017) Self-branding, 'micro-celebrity' and the rise of social media	
899	influencers Celebrity Studies. 8: 191-208.	
900		
901	Kyriacou C (2001) Teacher stress: Directions for future research Educational review. 53:	
902	27-35.	
903		
904	Kobori H, Primack RB (2003) Participatory conservation approaches for satoyama, the	
905	traditional forest and agricultural landscape of Japan Ambio. 32: 307-311.	
906		
907	Koch-Weser M (2014) Ecological Entrepreneurship. Handbuch Entrepreneurship, pp.1-17.	
908		
909	Koenig J (2011) A survey of the mathematics landscape within bioscience undergraduate	
910	and postgraduate UK higher education. UK Centre for Biosciences,	
911	http://citeseerx.ist.psu.edu/viewdoc/download?doi=10.1.1.467.344&rep=rep1&type=pdf.	
912		

913	Koenig J (2012) The mathematics landscape in bioscience and postgraduate UK higher	
914	education. UK Centre for Bioscience,	
915	http://www.bioscience.heacademy.ac.uk/ftp/reports/biomaths_landscape.pdf.	
916		
917	Krasny ME, Delia J (2015) Natural area stewardship as part of campus sustainability Journa	
918	of Cleaner Production. 106: 87-96.	
919		
920	Ladle RJ, Gillson L (2009) The (imbalance) of nature: a public perception time-lag? - Public	
921	Understanding of Science. 18: 229-242.	
922		
923	Lee O (2005) Science education with English language learners: Synthesis and research	
924	agenda Review of Educational Research. 75: 491-530.	
925		
926	Lee H, Templeton R (2008) Ensuring equal access to technology: Providing assistive	
927	technology for students with disabilities Theory into Practice. 47: 212-219.	
928		
929	Leon-Beck M, Dodick J (2012) Exposing the challenges and coping strategies of field-ecology	
930	graduate students International Journal of Science Education. 34: 2455-2481.	
931		
932	Likens GE (1992) The ecosystem approach. In Kinne O (ed) Excellence in Ecology. Book 3.	
933	International Ecology Institute, Oldendorf/Luhe.	
934		
935	Liu Z, Peng C, Work T, Candau JN, DesRochers A, Kneeshaw D (2018) Application of	
936	machine-learning methods in forest ecology: recent progress and future challenges.	
937	Environmental Reviews. 26: 339-350.	
938		

939	Lom B (2012) Classroom activities: simple strategies to incorporate student-centered activities		
940	within undergraduate science lectures Journal of Undergraduate Neuroscience Education		
941	11: A64-A71.		
942			
943	Longhurst J, Bellingham L, Cotton D, Isaac V, Kemp S, Martin S, Peters C, Robertson A, Ryan		
944	A, Taylor C, Tilbury D (2014) Education for sustainable development: Guidance for UK higher		
945	education providers.		
946			
947	Lorenzoni I, Hulme M (2009) Believing is seeing: laypeople's views of future socioeconomic		
948	and climate change in England and in Italy Public Understanding of Science. 18: 383-400.		
949			
950	Louv R (2006) Last child in the woods: saving our children from nature-deficit disorder.		
951	Algonquin Books; New York City, USA.		
952			
953	MacLeod N, Benfield M, Culverhouse P (2010) Time to automate identification Nature. 467		
954	154.		
955			
956	Makransky G, Terkildsen TS, Mayer RE (2017) Adding immersive virtual reality to a science		
957	lab simulation causes more presence but less learning Learning and Instruction. 60: 225-		
958	236.		
959			
960	Manathunga C, Lant P (2006) How do we ensure good PhD student outcomes? - Education		
961	for Chemical Engineers. 1: 72-81.		
962			
963	Manchester REF 2014, UoA9 Physics, REF3b,		
964	https://impact.ref.ac.uk/casestudies/CaseStudy.aspx?Id=28175 (accessed 26 June 2019).		
965			

Page 37 of 73

966	Marsden T, Smith E (2005) Ecological entrepreneurship: sustainable development in local		
967	communities through quality food production and local branding Geoforum. 36: 440-451.		
968			
969	Markowitz DM, Laha R, Perone BP, Pea RD, Bailenson JN (2018) Immersive virtual reality		
970	field trips facilitate learning about climate change Frontiers in Psychology. 9: 2364.		
971			
972	Mauchline AL, Peacock J, Park JR (2013) The future of bioscience fieldwork in UK higher		
973	education Bioscience Education. 21: 7-19.		
974			
975	Maynard AD (2015) Navigating the fourth industrial revolution Nature Nanotechnology. 10:		
976	1005.		
977			
978	McCoshan A, Martin S (2012) Evaluation of the impact of the Green Academy programme		
979	and case studies. The Higher Education Academy; UK.		
980			
981	Michener WK, Jones MB (2012) Ecoinformatics: supporting ecology as a data-intensive		
982	science Trends in Ecology and Evolution. 27: 85-93.		
983			
984	Moreno R, Mayer RE (2002) Learning science in virtual reality multimedia environments: role		
985	of methods and media Journal of Educational Psychology. 94: 598-610.		
986			
987	Moritz C, Ens E, Altman J (2015) 'Remote Indigenous communities are vital for our fragile		
988	ecosystems', The Conversation, 13 March [Online]. Available at		
989	http://theconversation.com/remote-indigenous-communities-are-vital-for-our-fragile-		
990	ecosystems-38700 (Accessed 27 September 2018).		
991			

992	Morrison A, Polisena J, Husereau D, Moulton K, Clark M, Fiander M, Mierzwinski-Urban M,	
993	Clifford T, Hutton B, Rabb D (2012) The effect of English-language restriction on systematic	
994	review-based meta-analyses: a systematic review of empirical studies International Journal	
995	of Technology Assessment in Health Care. 28: 138-144.	
996		
997	Moser SC, Pike C (2015) Community engagement on adaptation: Meeting a growing capacit	
998	need Urban Climate. 14: 11–115.	
999		
1000	Moser SC, Boykoff MT (2013) Climate change and adaptation success: The scope of the	
1001	challenge. In S. C. Moser & M. T. Boykoff (Eds.), Successful adaptation to climate change:	
1002	Linking science and policy in a rapidly changing world (pp. 1–33). New York, NY: Routledge.	
1003		
1004	Mukherjee N, Huge J, Sutherland WJ, McNeill J, Van Opstal M, Dahdouh-Guebas F, Koedam	
1005	N, (2015) The Delphi technique in ecology and biological conservation: applications and	
1006	guidelines Methods in Ecology and Evolution. 6: 1097-1109.	
1007		
1008	Newing H (2010) Interdisciplinary training in environmental conservation: definitions, progress	
1009	and future directions Environmental Conservation. 37: 410-418.	
1010		
1011	Nordlund LM (2016 Teaching ecology at university—Inspiration for change Global Ecology	
1012	and Conservation. 7: 174-182.	
1013		
1014	Oliver TH, Heard MS, Isaac NJ, Roy DB, Procter D, Eigenbrod F, Freckleton R, Hector A,	
1015	Orme CDL, Petchey OL, Proença V (2015) Biodiversity and resilience of ecosystem functions.	
1016	- Trends in Ecology and Evolution. 30: 673-684.	
1017		

1018	Peacock J, Mewis R, Rooney D (2018) The use of campus based field teaching to provide an	
1019	authentic experience to all students Journal of Geography in Higher Education. 42: 531-539.	
1020		
1021	Penprase BE (2018) The fourth industrial revolution and higher education. In Higher Education	
1022	in the Era of the Fourth Industrial Revolution, Ed. NW Gleason. pp. 207-229. Palgrave	
1023	Macmillan, Singapore.	
1024		
1025	Perkins G (2019) The Teaching Excellence Framework (TEF) and its impact on academic	
1026	identity within a research-intensive university Higher Education Policy. 32: 297-319.	
1027		
1028	Petchey OL, Beckerman AP, Childs DZ (2009) Shock and awe by statistical software – why	
1029	R? - Bulletin of the British Ecological Society. 20: 55-58.	
1030		
1031	Peyton J, Martinou AF, Pescott OL, Demetriou M, Adriaens T, Arianoutsou M, Bazos I, Bean	
1032	CW, Booy O, Botham M, Britton JR (2019) Horizon scanning for invasive alien species with	
1033	the potential to threaten biodiversity and human health on a Mediterranean island Biological	
1034	Invasions. 21: 2107–2125	
1035		
1036	Prospects (2019) Degree apprenticeships. Available at:	
1037	https://www.prospects.ac.uk/jobs-and-work-experience/apprenticeships/degree-	
1038	<u>apprenticeships</u>	
1039		
1040	R Core Team (2018). R: A language and environment for statistical computing. R Foundation	
1041	for Statistical Computing, Vienna, Austria.	
1042		

1043	Reddan G, Rauchle M (2012) Student perceptions of the value of career development learning		
1044	to a work-integrated learning course in exercise science Australian Journal of Career		
1045	Development. 21: 38-48.		
1046			
1047	Robertson SL (2010) Corporatisation, competitiveness, commercialisation: new logics in the		
1048	globalising of UK higher education Globalisation, Societies and Education. 8: 191-203.		
1049			
1050	Rockström J, Steffen W, Noone K, Persson Å, Chapin III FS, Lambin EF, Lenton TM, Scheffer		
1051	M, Folke C, Schellnhuber HJ, Nykvist B (2009) A safe operating space for humanity Nature.		
1052	461: 472.		
1053			
1054	Roy HE, Peyton J, Aldridge DC, Bantock T, Blackburn TM, Britton R, Clark P, Cook E,		
1055	Dehnen-Schmutz K, Dines T, Dobson M (2014) Horizon scanning for invasive alien species		
1056	with the potential to threaten biodiversity in Great Britain Global Change Biology. 20: 3859-		
1057	3871.		
1058			
1059	Russell SJ, Norvig P (2016) Artificial intelligence: a modern approach. Malaysia; Pearson		
1060	Education Limited.		
1061			
1062	Sherley RB, Burghardt T, Barham PJ, Campbell N, Cuthill IC (2010) Spotting the difference:		
1063	towards fully-automated population monitoring of African penguins Spheniscus demersus		
1064	Endangered Species Research. 11: 101-111		
1065			
1066	Shackleton CM, Scholes BJ, Vogel C, Wynberg R, Abrahamse T, Shackleton SE, Ellery F,		
1067	Gambiza J (2011) The next decade of environmental science in South Africa: a horizon scan.		
1068	- South African Geographical Journal. 93: 1-14.		
1069			

1070	Smith D (2004) Issues and trends in higher education biology fieldwork Journal of Biological	
1071	Education. 39: 6-10.	
1072		
1073	Soga M, Gaston KJ (2016) Extinction of experience: the loss of human-nature interactions	
1074	Frontiers in Ecological and Environment. 14: 94-101.	
1075		
1076	Soga M, Gaston KJ, Yamaura Y, Hanaki K (2016) Both direct and vicarious experiences of	
1077	nature affect children's willingness to conserve biodiversity International Journal of	
1078	Environmental Research and Public Health. 13: 529.	
1079		
1080	Spice JI, Stratford J (2001) Student perceptions of a virtual field trip to replace a real field trip.	
1081	- Journal of Computer Assisted Learning. 17: 345-354.	
1082		
1083	Steppe K, von der Crone JS, De Pauw DJW (2016) TreeWatch.net: a water and carbon	
1084	monitoring and modelling network to assess instant tree hydraulics and carbon status	
1085	Frontiers in Plant Science. 7: 993.	
1086		
1087	Stokes A, Collins T, Maskall J, Lea J, Hunt P, Davies S (2012) Enabling remote access to	
1088	fieldwork: gaining insight into the pedagogic effectiveness of 'direct' and 'remote' field	
1089	activities Journal of Geography in Higher Education. 36: 197-222.	
1090		
1091	Sukhontapatipak C, Srikosamatara S (2012) The role of field exercises in ecological learning	
1092	and values education: action research on the use of campus wetlands Journal of Biological	
1093	Education. 46: 36-44.	
1094		
1095	Sutherland WJ, Woodroof HJ (2009) The need for environmental horizon scanning Trends	
1096	in Ecology and Evolution. 24: 523-527.	

1097	
1098	Sutherland WJ, Clout M, Côté IM et al. (2010) A horizon scan of global conservation issues
1099	for 2010 Trends in Ecology and Evolution. 25: 1-7.
1100	
1101	Tanner KD (2009) Talking to learn: why biology students should be talking in classrooms and
1102	how to make it happen CBE-Life Science Education. 8: 89-94.
1103	
1104	Tarng W, Ou K, Yu C, Liou F, Liou H (2015) Development of a virtual butterfly ecological
1105	system based on augmented reality and mobile learning technologies Virtual Reality. 19:
1106	253-266.
1107	
1108	Tejedor G, Segalas J (2018) Action research workshop for transdisciplinary science
1109	Sustainability Science. 13: 493-502.
1110	
1111	Tilling S (2018) Ecological science fieldwork and secondary school biology in England: does
1112	a more secure future lie in Geography? - The Curriculum Journal. 29: 538-556.
1113	
1114	Toledano-O'Farrill R (2017) Professional application projects: work-based learning in the
1115	curriculum Higher Education Skills and Work-based Learning. 7: 21-34.
1116	
1117	Tu J, Johnson J (1990) Can computer programming improve problem-solving ability? -
1118	SIGCSE Bulletin. 22: 30–33.
1119	
1120	Tyler T (2018) Citation metrics and impact factors fail as measures of scientific quality, in
1121	particular in taxonomy, and are biased by biological discipline and by geographic and
1122	taxonomic factors Annales Bontanici Fennici. 55: 185-191.
1123	

1124	Uttl B, Smibert D (2017) Student evaluations of teaching: teaching quantitative courses car	
1125	be hazardous to one's career PeerJ. 5: e3299.	
1126		
1127	UUK (2018) Solving future skills challenges. <a href="https://www.universitiesuk.ac.uk/policy-and-">https://www.universitiesuk.ac.uk/policy-and-</a>	
1128	analysis/reports/Pages/solving-future-skills-challenges.aspx	
1129		
1130	Valeryanovna SP (2012) Ecological entrepreneurship as a basis for social responsibility of	
1131	business International Journal of Economic Sciences. 1: 56–64.	
1132		
1133	Vines K, Hughes C, Alexander L, Calvert C, Colwell C, Holmes H, Kotecki C, Parks K, Pearsor	
1134	V (2019) Sonification of numerical data for education Open Learning: The Journal of Open	
1135	Distance and e-Learning. 34: 19-39.	
1136		
1137	Wanelik KM, Griffin JS, Head M, Ingleby FC, Lewis Z (2020) Ethnicity and socioeconomic	
1138	background impact on early career progression in the fields of ecology and evolution.	
1139	Ecology and Evolution. 10: 6870-6880.	
1140		
1141	Whalley WB (2019) Towards institutional 'quality education' policies in higher education: a	
1142	schema for their implementation Quality in Higher Education. First cite at	
1143	https://doi.org/10.1080/13538322.2019.1684041.	
1144		
1145	White ER (2018) Minimum time required to detect population trends: the need for long-terr	
1146	monitoring programs BioScience. 69: 40-46.	
1147		

Whitelock D (1999) Investigating the role of task structure and interface support in two virtua
learning environments International Journal of Continuing Engineering Education and Life
Long Learning. 9: 291-301.
Wynes S, Donner SD, Tannason S, Nabors N (2019) Academic air travel has a limited
influence on professional success Journal of Cleaner Production. 226: 959-967.
Zehr SC (2000) Public representations of scientific uncertainty about global climate change.
Public Understanding of Science. 9: 85-103.

Tables and Figures

1159 1160

Figure 1. Schematic diagram of the horizon scan process and main outcomes.



Survey 1: Participants asked "What do you think are the most important challenges we are likely to face in teaching and learning in ecology, including those associated with the employment of ecology graduates in the future?" Action

Outcome

700 issues from 98 respondents

Issues collated, separated into broad categories that reflected main emerging themes. Duplicates removed, except where appeared in different categories

298 issues across 17 categories

Survey 2: Participants asked to rank categories and issues within each of the categories.

45-62 people ranked issues and categories

Rankings prepared as histograms by category for workshop participants.

> 31 ecology students and teachers from 13 UK universities recruited for workshop

Small groups discussed each category for 60 minutes, with facilitators taking notes, determining:

main issues, grouping similar and similar ranked issues
 possible future solutions or innovations that could
 address multiple issues

Workshop organisers attended part of all sessions and identified main perspectives discussed.

> Issues considered from 3 perspectives: student, teacher, society

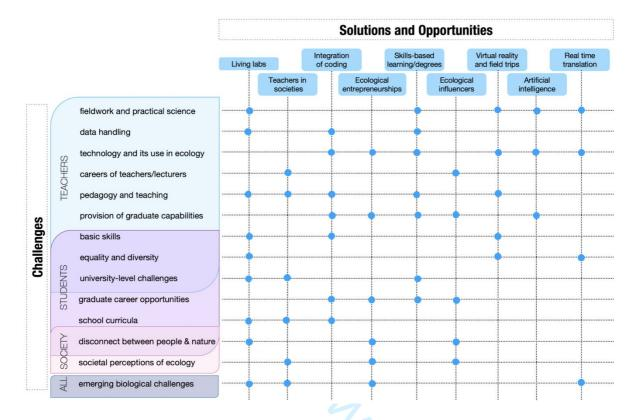
Workshop organisers collated notes from sessions and identified solutions highlighted in workshop as they addressed multiple issues and/or were continually brought up and developed across category discussions

9 solutions identified

Manuscript prepared with ranked issues presented from the 3 main perspectives, followed by the top forward-looking solutions, with workshop participants commenting further.



Figure 2. Illustrated are the challenges, solutions, and opportunities identified in ecology teaching and learning for students, teachers, and society. The main issues identified by the participants are shown on the left. The dominant solutions and opportunities identified in this study to address the challenges are on the right, with the linkages shown by blue dots on the where the relevant horizontal and vertical lines intersect.



## **Supplementary Information**

1170 1171 1172

**Table S1. Locality of survey participants.** Due to rounding, the totals do not add up to 100%.

Respondent location	% respondents survey 1	% respondents survey 2
UK	84 %	83 %
Europe (but not UK)	6 %	4 %
Africa	0 %	0 %
Australasia	3 %	9 %
North America	4 %	2 %
South America	3 %	2 %
Asia	1 %	0 %
Total Respondents	97	46

1173 1174 1175

**Table S2. Occupations of survey participants.** Due to rounding, the totals do not add up to 100%.

Respondent Occupation	% respondents survey 1	% respondents survey 2
Higher Education	58 %	76 %
Secondary Education	14 %	4 %
Primary Education	8 %	2 %
Government	6 %	0 %
NGO	6 %	4 %
Policy Development	3 %	0 %
Consultancy	12 %	2 %

Industry	2 %	2 %
Research	18 %	24 %
Post graduate student	12 %	17 %
Undergraduate student	2 %	0 %
Other	10 %	0 %
Total Respondents	97	46

1176 1|177 Figures S1-14. Rankings of main categories and subcategories. Rankings were determined by first translating the ordering of issues, applied by each respondent, into numbers by assigning the highest ranked issue a score of n (where n = number of issues in the category), then second ranked allocated n-1 etc. For example, in the main categories, where there were 17 issues, if a respondent ranked "Disconnect between people and nature" first, it was given 17 points. The \*\*\*I don't want to rank below this line\*\*\* option was also given a score, even if ranked last and any issues ranked below the \*\*I don't want to rank below this line\*\* were automatically scored equal last. Scores were then summed for each issue across participants and these totals used to determine the overall ranking with highest scores representing the highest ranked issues. Here they are presented as relative rankings with the highest given a score of 100, and all other rankings listed in proportion to this. Rankings of subcategories not explicitly discussed at the workshop are not included.

Figure S1. Rankings of main categories

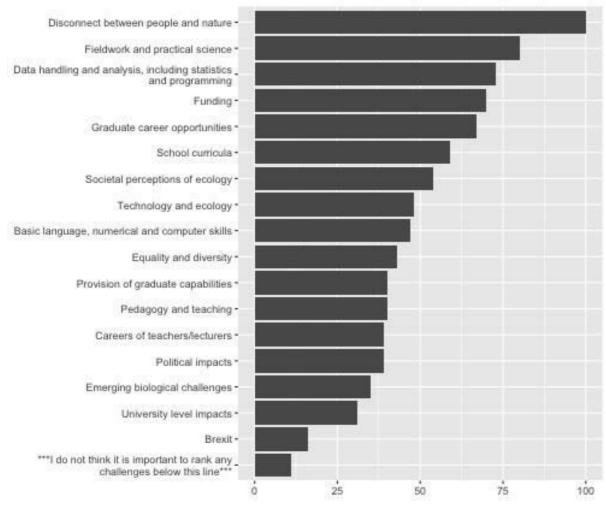


Figure S2. Rankings of issues associated with disconnect between people and nature

Page 51 of 73 Oikos

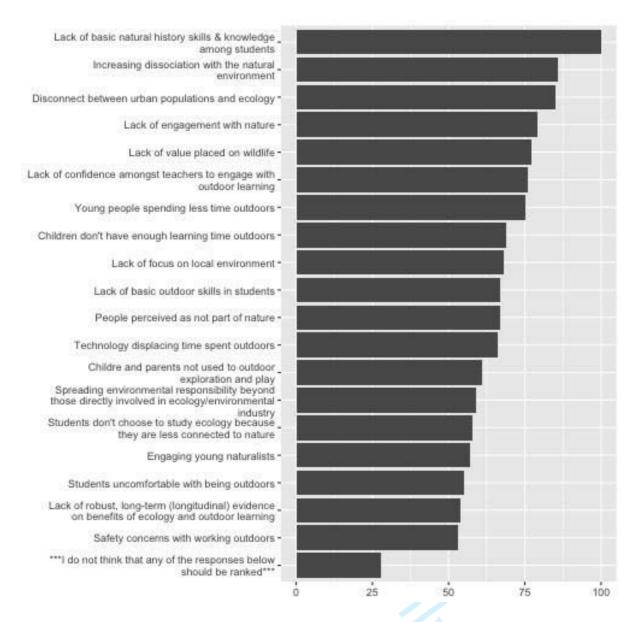
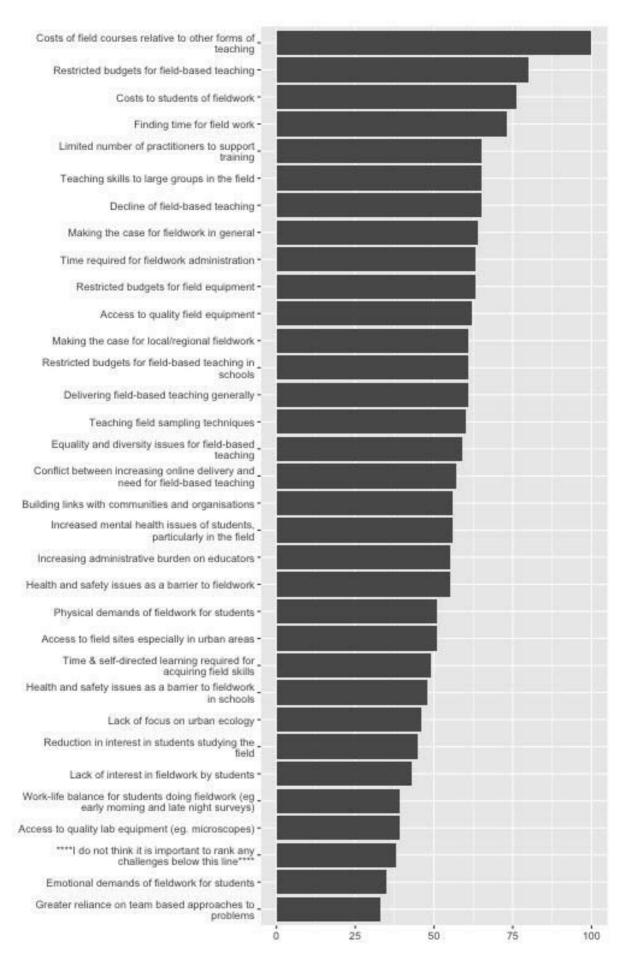


Figure S3. Rankings of issues associated with fieldwork and practical science



Page 53 of 73 Oikos

Figure S4. Rankings of issues associated with data handling and analysis, including statistics and programming

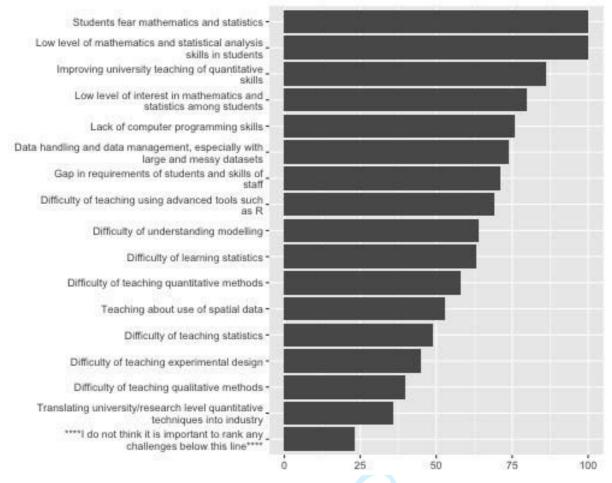


Figure S5. Rankings of issues associated with graduate career opportunities

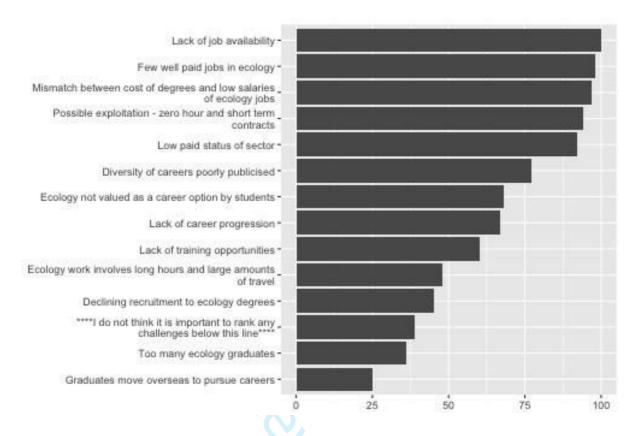


Figure S6. Rankings of issues associated with school curricula

Page 55 of 73 Oikos

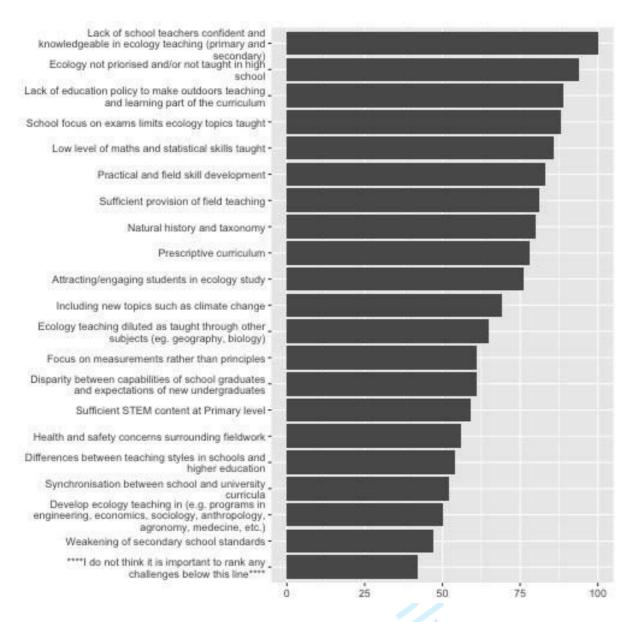


Figure S7. Rankings of issues associated with society perceptions

Oikos Page 56 of 73

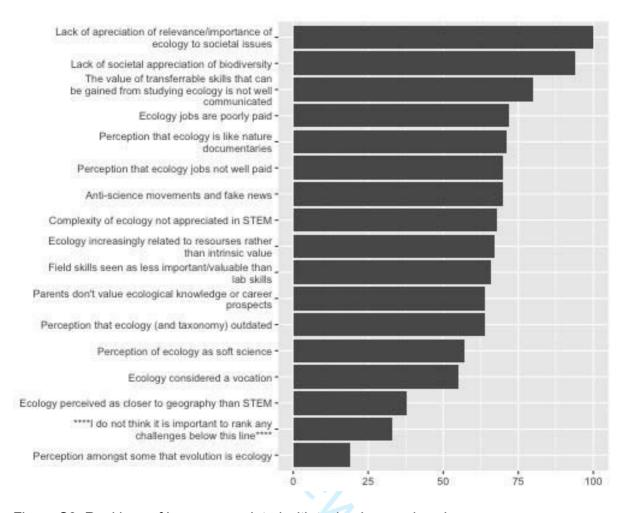


Figure S8. Rankings of issues associated with technology and ecology

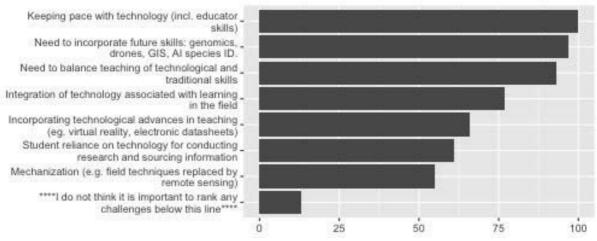


Figure S9. Rankings of issues associated with basic language, numerical and computer skills

Page 57 of 73 Oikos

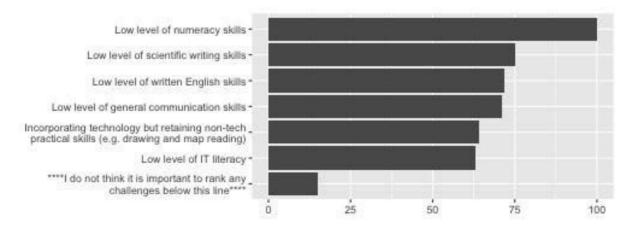


Figure S10. Rankings of issues associated with equality and diversity

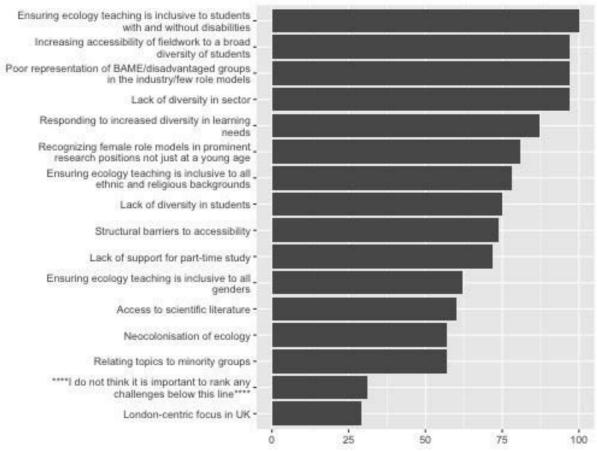


Figure S11. Rankings of issues associated with the provision of graduate capabilities

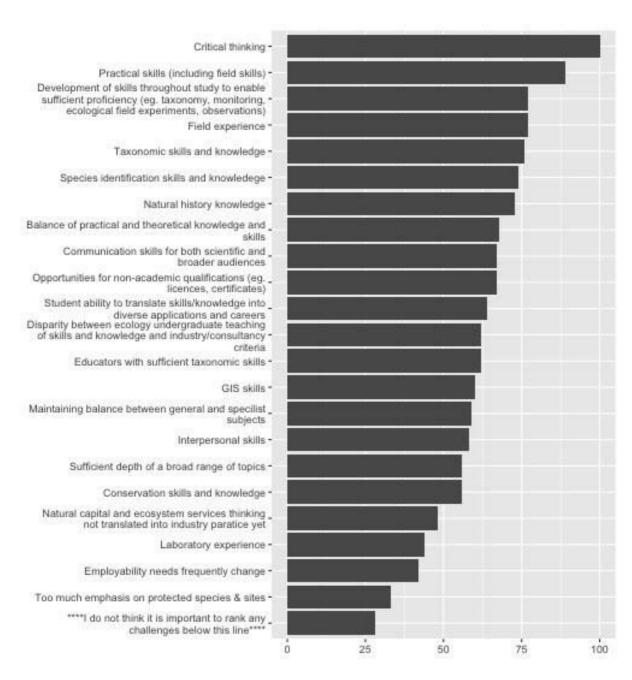
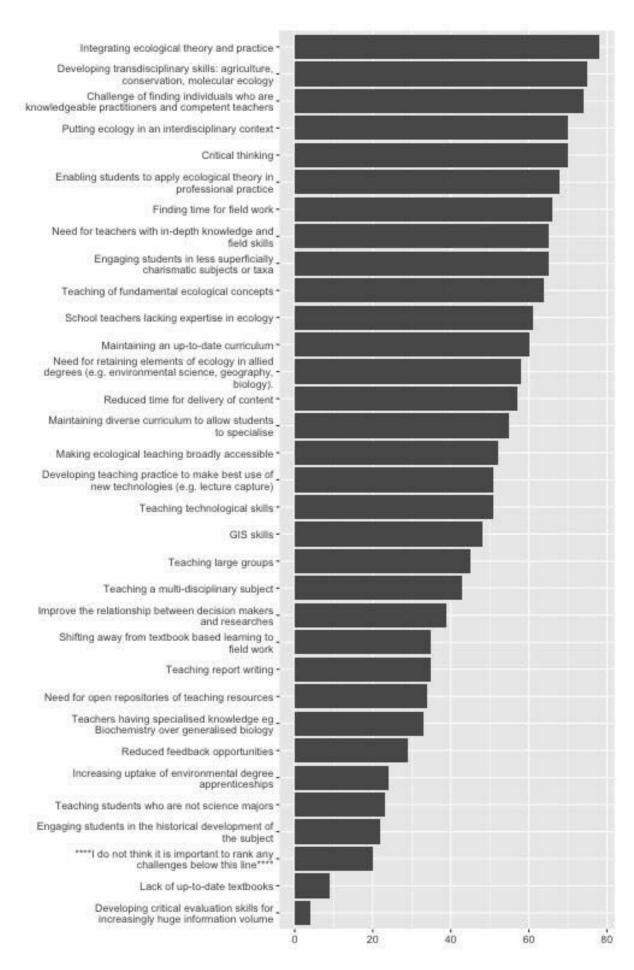


Figure S12. Rankings of issues associated with pedagogy and teaching



Page 60 of 73

## Figure S13. Rankings of issues associated with the careers of teachers/lecturers

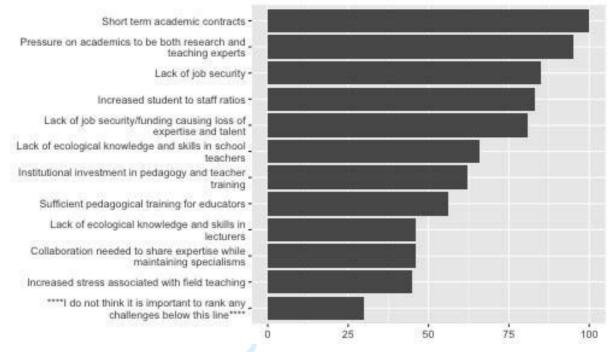
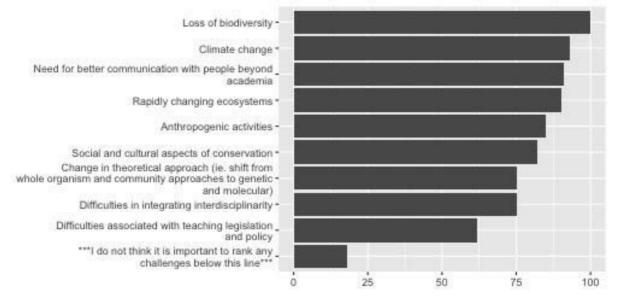


Figure S14. Rankings of issues associated with emerging biological challenges



Page 61 of 73 Oikos

## **Supplementary Information**

**Table S1. Locality of survey participants.** Due to rounding, the totals do not add up to 100%.

Respondent location	% respondents survey 1	% respondents survey 2
UK	84 %	83 %
Europe (but not UK)	6 %	4 %
Africa	0 %	0 %
Australasia	3 %	9 %
North America	4 %	2 %
South America	3 %	2 %
Asia	1 %	0 %
Total Respondents	97	46

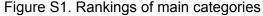
**Table S2. Occupations of survey participants.** Due to rounding, the totals do not add up to 100%.

Respondent Occupation	% respondents survey 1	% respondents survey 2
Higher Education	58 %	76 %
Secondary Education	14 %	4 %
Primary Education	8 %	2 %
Government	6 %	0 %
NGO	6 %	4 %
Policy Development	3 %	0 %
Consultancy	12 %	2 %

Industry	2 %	2 %
Research	18 %	24 %
Post graduate student	12 %	17 %
Undergraduate student	2 %	0 %
Other	10 %	0 %
Total Respondents	97	46

Page 63 of 73

Figures S1-14. Rankings of main categories and subcategories. Rankings were determined by first translating the ordering of issues, applied by each respondent, into numbers by assigning the highest ranked issue a score of n (where n = number of issues in the category), then second ranked allocated n-1 etc. For example, in the main categories, where there were 17 issues, if a respondent ranked "Disconnect between people and nature" first, it was given 17 points. The \*\*\*I don't want to rank below this line\*\*\* option was also given a score, even if ranked last and any issues ranked below the \*\*I don't want to rank below this line\*\* were automatically scored equal last. Scores were then summed for each issue across participants and these totals used to determine the overall ranking with highest scores representing the highest ranked issues. Here they are presented as relative rankings with the highest given a score of 100, and all other rankings listed in proportion to this. Rankings of subcategories not explicitly discussed at the workshop are not included.



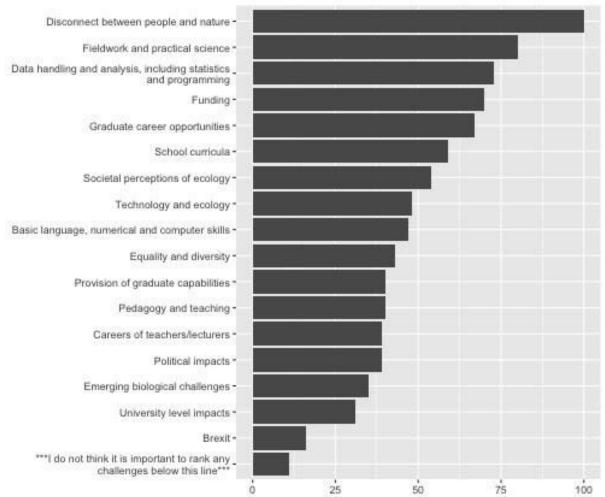


Figure S2. Rankings of issues associated with disconnect between people and nature

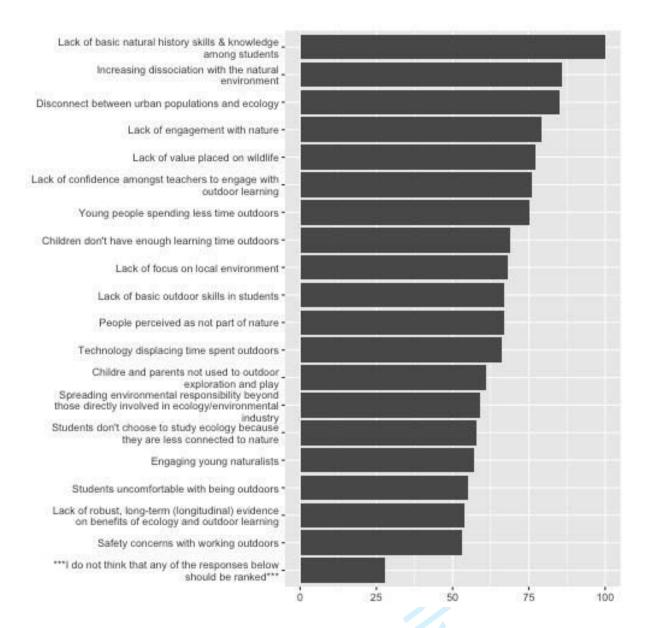


Figure S3. Rankings of issues associated with fieldwork and practical science

Page 65 of 73 Oikos

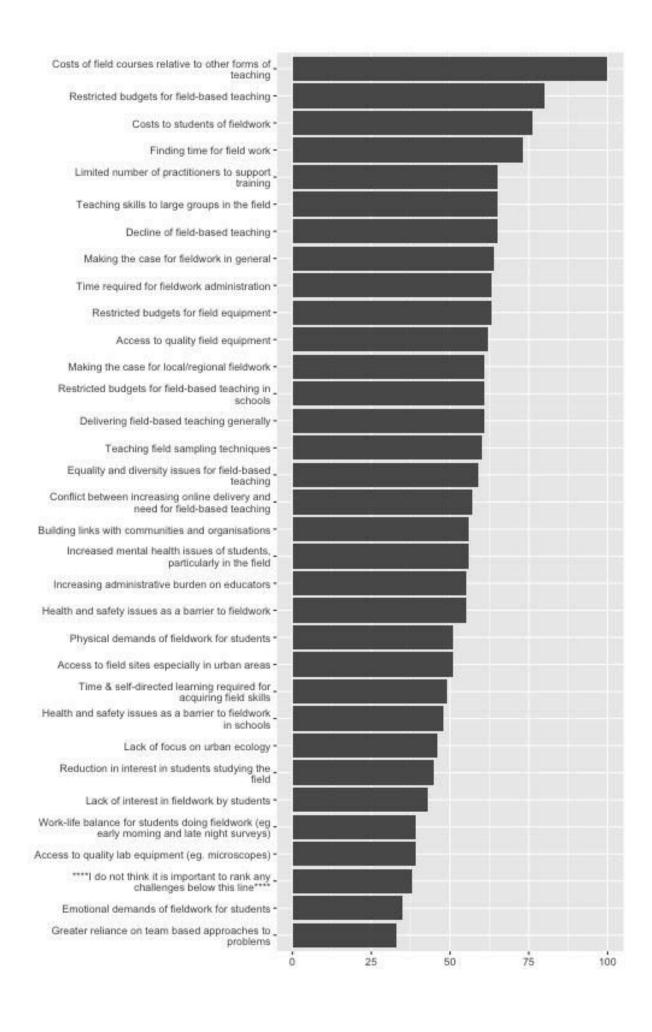


Figure S4. Rankings of issues associated with data handling and analysis, including statistics and programming

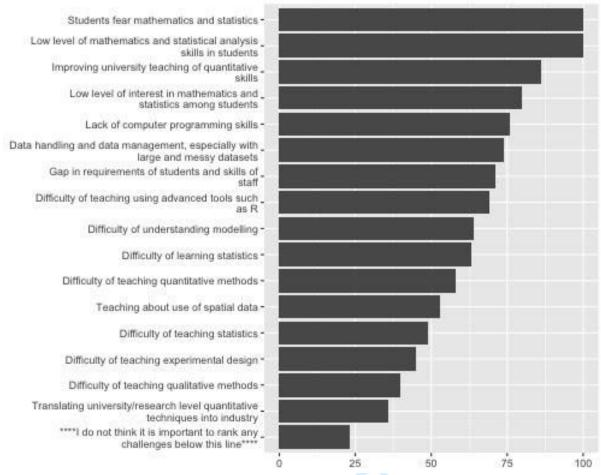


Figure S5. Rankings of issues associated with graduate career opportunities

Page 67 of 73

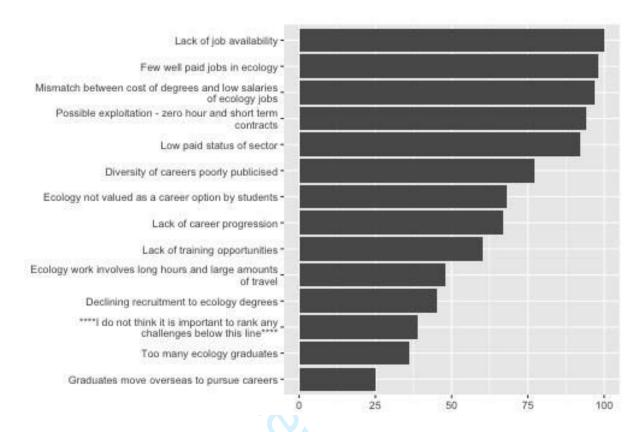


Figure S6. Rankings of issues associated with school curricula

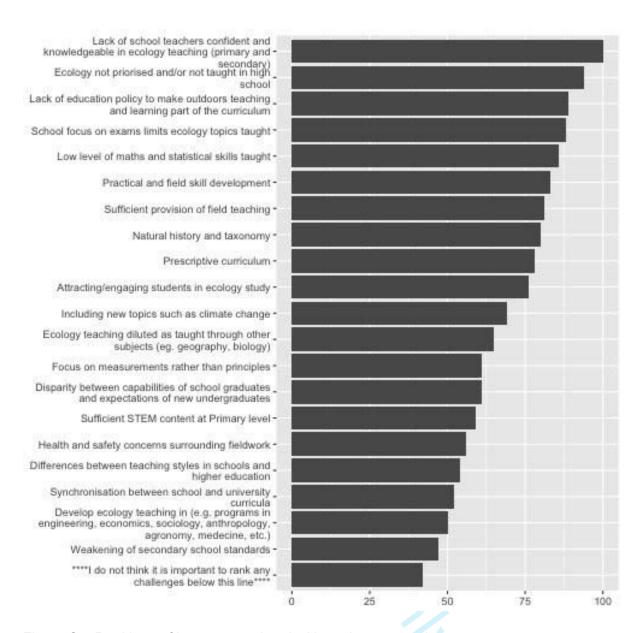


Figure S7. Rankings of issues associated with society perceptions

Page 69 of 73

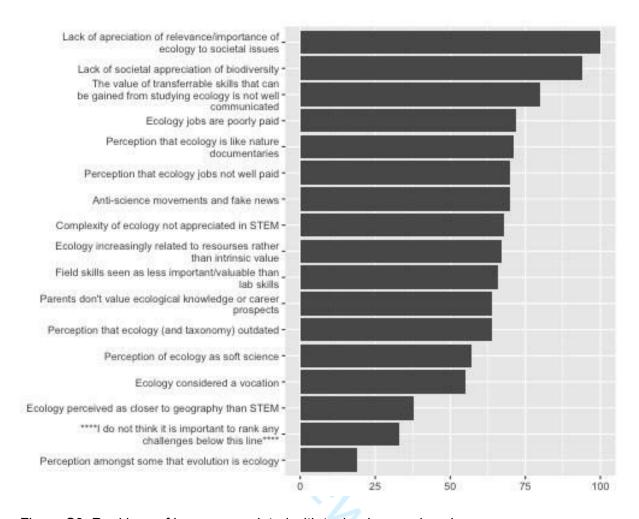


Figure S8. Rankings of issues associated with technology and ecology

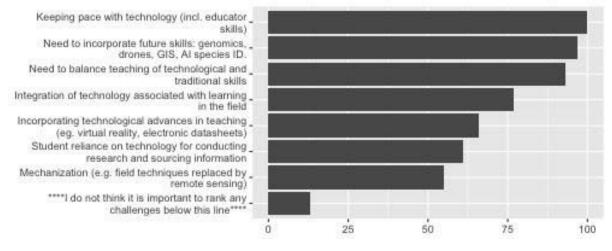


Figure S9. Rankings of issues associated with basic language, numerical and computer skills

Oikos Page 70 of 73

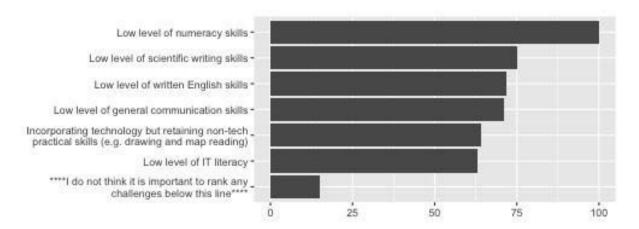


Figure S10. Rankings of issues associated with equality and diversity

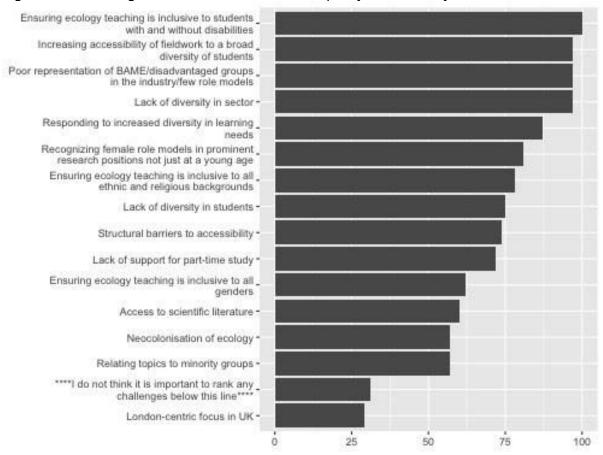


Figure S11. Rankings of issues associated with the provision of graduate capabilities

Page 71 of 73

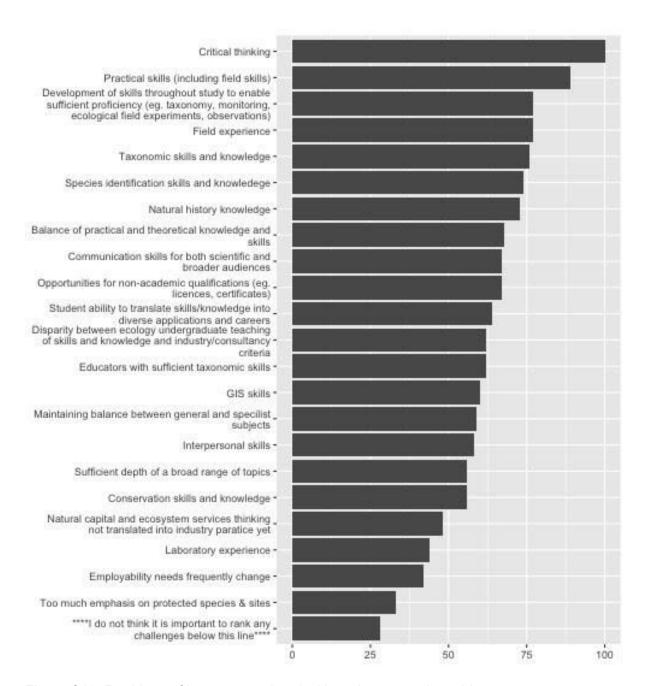
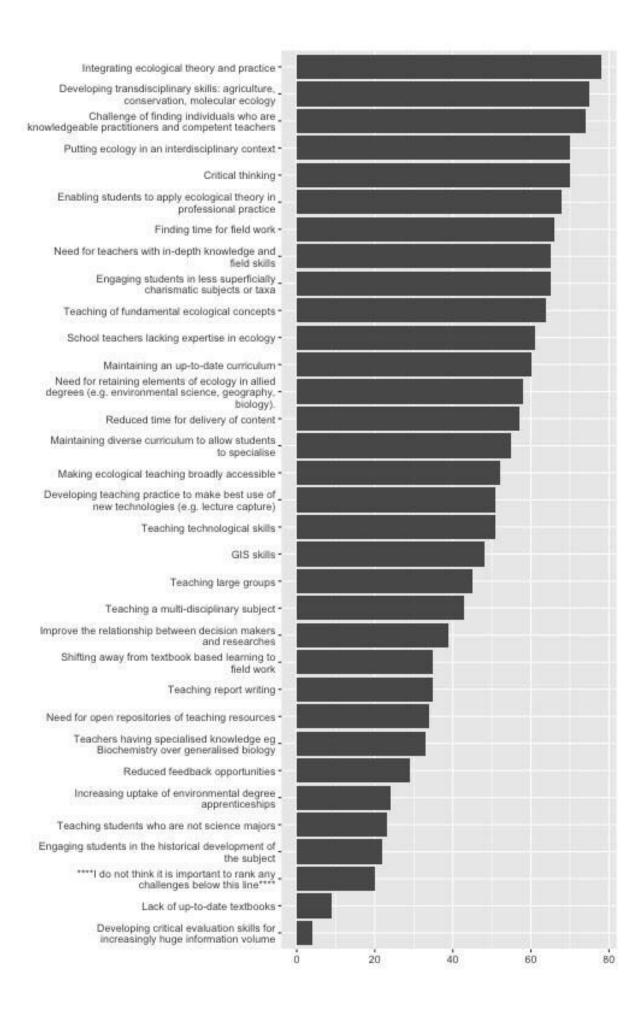


Figure S12. Rankings of issues associated with pedagogy and teaching



Page 73 of 73

Figure S13. Rankings of issues associated with the careers of teachers/lecturers

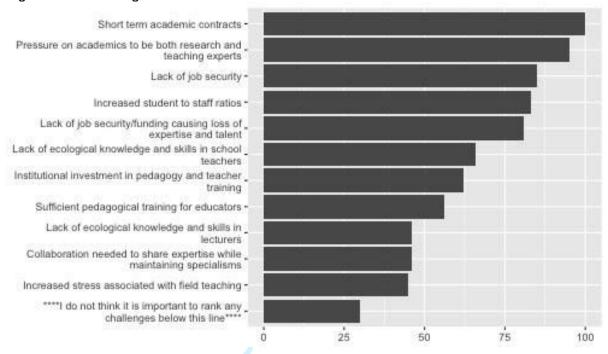


Figure S14. Rankings of issues associated with emerging biological challenges

